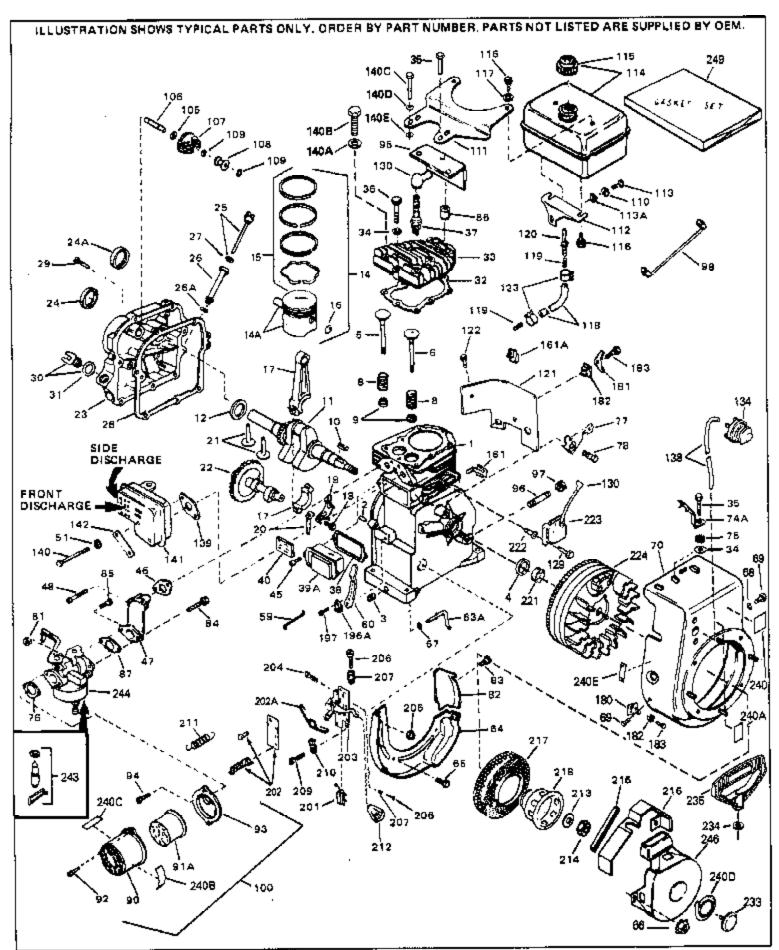
For Discount Tecumseh Engine Parts Call 606-678-9623 or 606-561-4983

HS50-67043C

Page 1 of 8

Engine Parts List #1



www.mymowerparts.com

	5 (1)	
	Part Number Qty	
	33674B	Cylinder (Incl. 2, 3 & 4) (2-13/16" B ore)
	26727	Pin, Dowel
	27642	Oil Drain Plug
	32600	Seal, Oil
	32644A	Intake Valve (Std.) (Incl. 9)
	32645A	Intake Valve (1/32" OS) (Incl. 9)
6	29313C	Exhaust Valve (Std.) (Incl. 9)
6	29315C	Exhaust Valve (1/32" OS) (Incl. 9)
8	31672	Spring, Valve
9	31673	Cap, Lower valve spring
10	610951	Key, Flywheel
11	33676	Crankshaft (Incl. 24)
13	33876	Gasket, Stator
	34535	Piston, Pin & Ring Set (Std.) (2-13/1 6" Bore)
	34536	Piston, Pin & Ring Set (.010" OS)
	34537	Piston, Pin & Ring Set (.020" OS)
	33562B	Piston & Pin Ass'y.(Std.)(Incl.16)(2- 13/16")
	33563B	Piston & Pin Ass'y. (.010" OS) (Incl. 16)
	33564B	Piston & Pin Ass'y. (.020" OS) (Incl. 16)
	33567	Ring Set (Std.) (2-13/16" Bore)
	33568	Ring Set (.010" OS)
	33569	Ring Set (.020" OS)
	20381	Ring, Piston pin retaining
	32875	Rod Assy., Connecting (Incl. 18 & 20)
	32610A	Bolt, Connecting Rod
	32654	
		Dipper, Oil
	27241	Lifter, Valve
	33158 20756B	Camshaft
	30756B	Cover, Cylinder (Incl. 24, 30, 31 & 1 06)
	28540	Seal, Oil
	34053A	Dipstick (Incl. 27)
	33893A	Tube Oil filler
	33590	"O" Ring
	27677A	* Gasket, Cylinder cover
	650451	Screw, 1/4-20 x 1" (Use as required)
	650488	Screw, 1/4-20 x 1-1/4" (Use as requir ed)
	33554A	Gasket, Cylinder head
	33016A	Head, Cylinder(Incl. 35)
	26073	Washer (Not used on late production)
	650691	Washer (Use as required)
	650694A	Screw, 5/16-18 x 2" (Use as required)
	650818	Screw, 5/16-18 x 1-1/2" (Use as requi red)
	650865	Screw, 5/16-18 x 2" (Use as required)
36	6021A	Screw, 5/16-18 x 1-1/2" (As req;not w /650691)
37	33636	Resistor Spark Plug (RJ-8C)
38	31619A	* Gasket, Breather
39A	31337A	Breather Ass'y. (Incl. 38 & 40)
40	31410	Element, Breather
45	650128	Screw, 10-24 x 1/2"
46	33673A	* Gasket, Intake (1/32" thick)
	33666	Pipe, Intake
	30646	Screw, 1/4-20 x 1-3/8"
	32698	Link, Governor-to-throttle
	31510	Lever, Governor
	31334	Rod, Governor (Incl. 67)
	33342	Baffle, Blower housing
	650561	Screw, 1/4-20 x 5/8"
	29752	Nut & Lockwasher Assy., 1/4-28 (As re quired)

 $www.mymowerparts.com \begin{tabular}{ll} Nut \& Lockwasher Assy., 1/4-28 (As re quired) \\ WWW.mymowerparts.com \end{tabular}$

66 67 28 68 65 69 29	3277 50168	•	Description Pop Rivet (Purchase locally)(Use as r equired) Washer, Flat Washer, Flat Screw, 1/4-28 x 7/16" Blower Housing (For electric starter) NOTE: In original production some starters are riveted to the blower housing. Replacement housing has threaded studs. Order four nuts (29752) for remounting of starter.
74A 30 75 65 76 27 77 34 78 30 81 29 82 33 83 65 84 62 85 65 86 28 87 26 90 31 91A 31 92 65 93 31 94 28 95 33 100 73	50890 7272A 4212 0200 9752 3341 50701 201 50870 3212 6756 1715 1700 50152 1914 8820 3344		Clip, Spark plug shorting Lockwasher * Gasket, Air cleaner Bracket, Holddown Screw, 10-24 x 9/16" Nut & Lockwasher Assy., 1/4-28 Extension, Baffle Screw, 8-18 x 7/16" Screw, 1/4-28 x 7/8" Screw, 1/4-28 x 1-11/16" Spacer * Gasket, Carburetor Body, Air cleaner Element, Air Cleaner Screw, 8-32 x 3/8" Bracket, Air cleaner Screw, 10-32 x 1/2" Baffle, Heat Air Cleaner Ass'y. (Incl.76,76A,90A,91A,92,93,94, & 221A)(Use as required)
102 28 105 30 106 30 107 30 108 30 109 29 111 28 112 32 115 41 115 33	0590A 0574 0591 0588A 9193 3371B 2762 10144B		Bearing, Ball Washer, Flat Shaft, Mechanical governor Gear Assy.,Governor (Incl. 105) Spool Governor Ring, Retaining Fuel Tank Bracket Fuel Tank Bracket Fuel Cap (Std.)(Wh.Plastic)(1-1/2" I. D.) Fuel Cap (Red Plastic)(1-3/16" I.D.) (Spurt resistant, Low profile)
115 34 116 65 118 30	50665		Fuel Cap (Red Plastic)(1-3/16" I.D.) (Spurt resistant, High profile) Screw, 1/4-15 x 7/8" Line, Fuel (Braided 32")
118 29 118 30 119 28 121 29 122 65 123 26 129 65 139 33	9774 0795 3819 9745 50128 6460 50489 3670A		Line, Fuel (Braided 8.25") Line, Fuel (Braided 16") Spring, Fuel line (Use as required) Extension, Blower housing Screw, 10-24 x 1/2" Clamp, Fuel line (Use as required) Screw, 1/4-20 x 5/8" * Gasket, Muffler Screw, 1/4-20 x 2-1/4"
140 65 140 30 140C 65 140D 26	0063 50628A		Screw, 1/4-20 x 2-3/8" Screw, 1/4-20 x 1/2" (Use as required) 5/16-18 x 2-3/8" Washer, flat

www.mymowerparts.com

For Discount Tecumseh Engine Parts Call 606-678-9623 or 606-561-4983 HS50-67043C Page 4 of 8

Engine Parts List #1

Qty Ref # Part Number Description 141 33671A Muffler (Side Discharge) 161 29443 Clip, Fuel line 196A 31335 Clamp, Governor lever 197 650548 Screw, 8-32 x 5/16" 201 610973 Terminal Assy. (Use as required) 203 33879A Control Brkt(In.201,204,205,206,207,2 09,210) 204 650139 Screw, 8-32 x 1/2" (Use as required) Screw, 8-32 x 3/8" (Use as required) 204 650152 204 30200 Screw, 10-24 9/16" (Use as required) 205 30322 Nut & Lockwasher (Use as required) 206 650688 Screw, 10-32 x 1" (Used on early prod uction) 206 650549 Screw, 5-40 x 7/16" (Used on late pro duction) 207 32924 Compression Spring (Used on early pro duction) 207 31342 Compression Spring (Used on late prod uction) 209 28942 Screw, 10-32 x 3/8" 210 27793 Clip, Conduit 211 31426 Spring, Extension 213 650815 Washer, Belleville 214 650607 Nut, Flywheel 217 33668 Screen, Starter 218 33667 Cup, Starter 221 34080 Spacer, Flywheel key 222 650872 Stud, Solid State Assy. 240A 550223 Decal, Name 240 34346 Decal. Instruction 243 631021 Inlet Needle, Seat & Clip Assy. 244 631923 Carburetor (Incl. 87) (Refer to Division 5, Section A, page 140 for breakdown) 245 610942A Magneto NOTE: The complete magneto is not available as

246 590420A Rewind Starter NOTE: In original production some starters are riveted to the blowerhousing. Replacement housing has

threaded studs. Order four nuts (29752) for remounting of starter. (Refer to Division 5, Section C, page 25 for

an assembly. The magneto number is shown for reference purposes only. Order component partsindividually, as shown in partslist. (Refer to Division 5, Section B, page 35 for

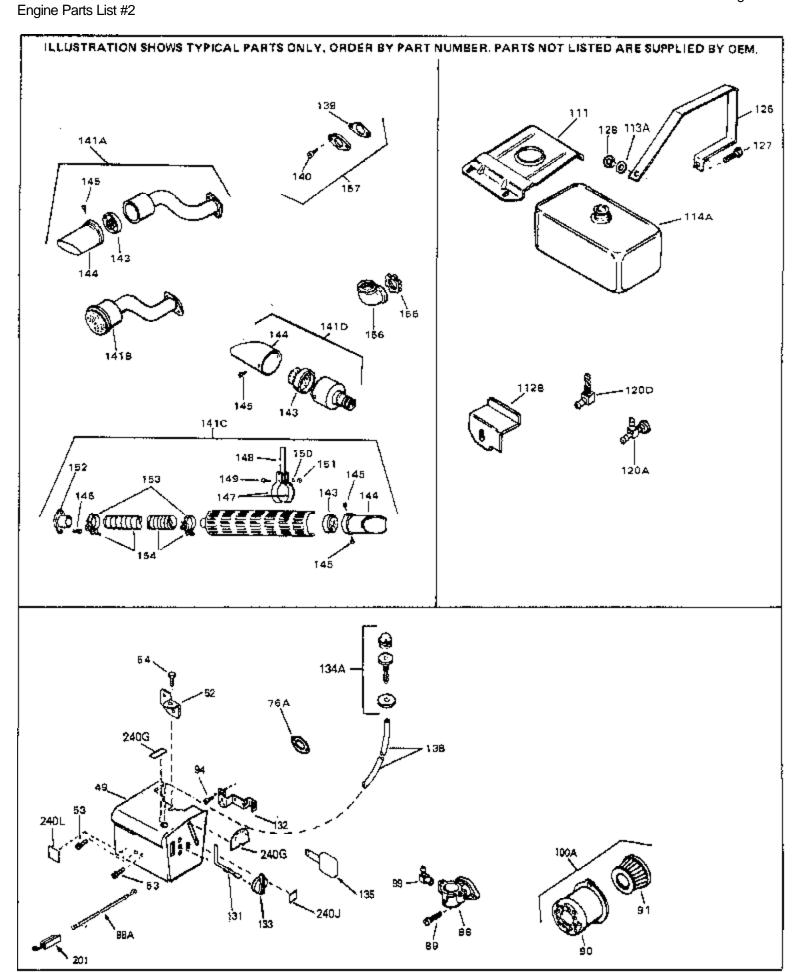
breakdown)

breakdown)

249 33683B * Gasket Set (Incl. items marked *)

For Discount Tecumseh Engine Parts Call 606-678-9623 or 606-561-4983

Page 5 of 8

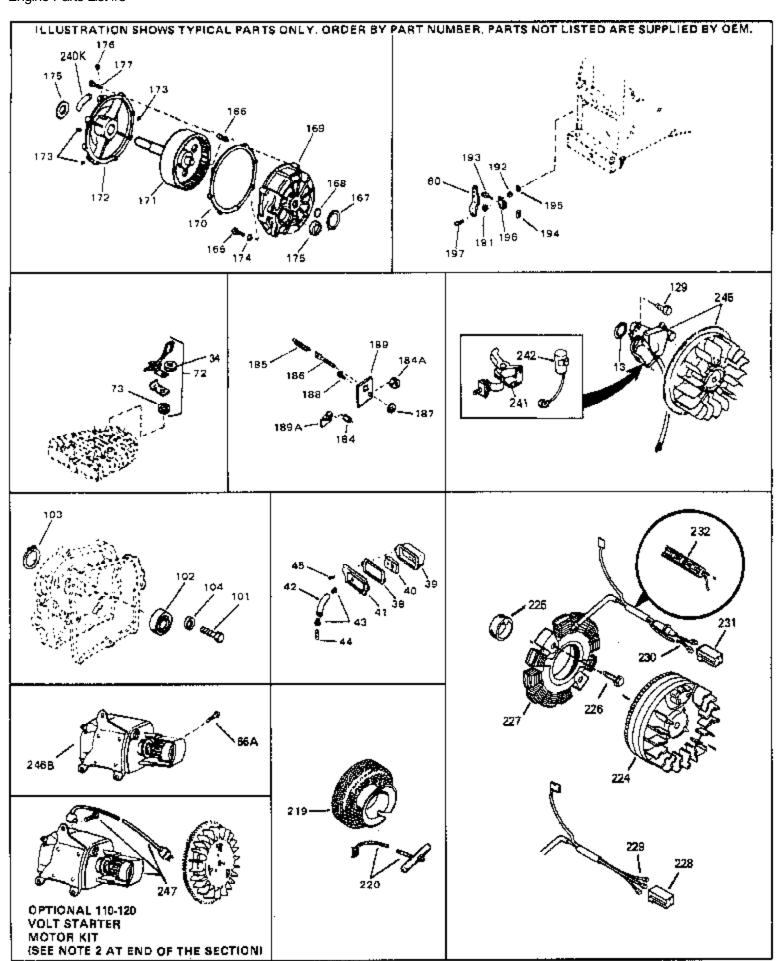


www.mymowerparts.com

For Discount Tecumseh Engine Parts Call 606-678-9623 or 606-561-4983 $_{\rm Page~6~of~8}$ Engine Parts List #2

Ref #	Part Number C	Oty Description
13	33876	Gasket, Stator
90	31715	Body, Air cleaner
94	28820	Screw, 10-32 x 1/2"
100A	730164	Air Cleaner Ass'y. (Incl. 76, 90, 91, 92, 93, 94, & 221B) (Use as required)
111	28371B	Fuel Tank Bracket
120A	32961	Shut-off Valve, Fuel
139	33670A	* Gasket, Muffler
140	792020	Screw, 1/4-20 x 2-1/4"
140	650774	Screw, 1/4-20 x 2-3/8"
140	30063	Screw, 1/4-20 x 1/2" (Use as required)
141D	391026	Muffler (Incl. 143, 144 & 145) (This spark arrester mufflercan be used on any model.)
157	730165	Muff.Adapter Kit (Incl.139,140)(As re quired)
201	610973	Terminal Assy. (Use as required)
245	610942A	Magneto NOTE: The complete magneto is not available as an assembly. The magneto number is shown for reference purposes only. Order component partsindividually, as shown in partslist. (Refer to Division 5, Section B, page 35 for breakdown)

Engine Parts List #3



www.mymowerparts.com

For Discount Tecumseh Engine Parts Call 606-678-9623 or 606-561-4983 $_{\rm Page~8~of~8}$ Engine Parts List #3

Ref #	Part Number Qtv	Description
13	33876	Gasket, Stator
34	26073	Washer (Not used on late production)
34	650691	Washer (Use as required)
38	31619A	* Gasket, Breather
40	31410	Element, Breather
45	650128	Screw, 10-24 x 1/2"
101	30200	Screw, 10-24 x 9/16"
102	28458	Bearing, Ball
103	28539	Ring, Retaining
104	28537	Washer, Flat
197	650548	Screw, 8-32 x 5/16"
	34788	Pulley, Starter rope
	35189	Spacer, Coil Assy.
	30547A	Contact Assy., Breaker
	30548B	Condenser
245	610942A	Magneto NOTE: The complete magneto is not available as an assembly. The magneto number is shown for reference purposes only. Order component partsindividually, as shown in partslist. (Refer to Division 5, Section B, page 35 for breakdown)
247	33290D	Starter Motor Kit (110-120 Volt) This 110-120 volt starter motor kit may have been added to this engine. It can be added only if cylinder hasdrilled and tapped starter mounting bosses and a ring gear flywheel. Refer to service number stamped on end cap of motor, or on decal, for identification. Ref