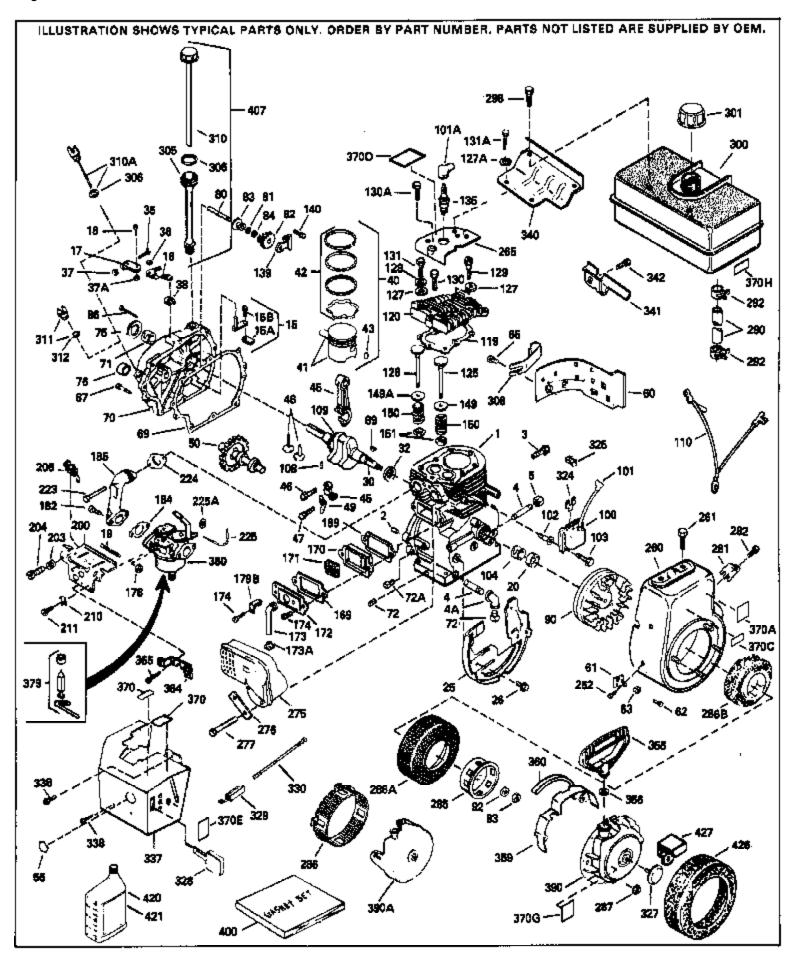
For Discount Tecumseh Engine Parts Call 606-678-9623 or 606-561-4983

HM80-155205H

Page 1 of 11

Engine Parts List #1



www.mymowerparts.com

Dof #	Dort Ni mohor	Oh /	Description
		Qty	Description
	35385		Cylinder (Incl. 2,20,72,72A) (3-1/8" Bore)
	27652		Pin, Dowel
	30700		Yoke, Governor
	650494		Screw, 6-40 x 5/16"
	30699C		Rod Assy., Governor (Incl. 15A & 15B)
	33454		Governor Lever Assy.
	29916		Clamp, Governor lever
	650548		Screw, 8-32 x 5/16"
	34663		Spring, Speed control
	35319		Seal, Oil
25	35326		Baffle, Blower housing
26	650561		Screw, 1/4-20 x 5/8"
30	35495		Crankshaft
32	33628		Washer, Thrust
35	29826		Screw, 10-32 x 3/4"
36	29918		Lockwasher, #8 E.T.
37A	30322		Locknut, Hex "Keps", 8-32
37	29216		Nut & Lockwasher, 10-32 "Keps"
38	29642		Ring, Retaining
	35373A		Rod Assy., Connecting (Incl. 49)
	650908		Bolt, Connecting rod
	650882		Bolt, Connecting rod
	34034		Lifter, Valve
	35374		Dipper, Oil
	35375		Camshaft (MCR)
	33273A		Extension, Blower housing
	650760		Screw, 8-32 x 3/8"
	28545		Grommet, Plastic
	650128		Screw, 10-24 x 1/2"
	35262		* Gasket, Cylinder cover
	33626B		
	27642		Cyl. Cover (Incl.71,74,75,80,175,176, 311,312)
	33625		Plug, Oil drain
	31845		Seal, Oil
			Shaft, Mechanical governor
	30590A		Washer, Flat
	35378		Gear Assy., Governor (Incl. 81)
	30588A		Spool, Governor
	29193		Ring, Retaining
	650833		Screw, 1/4-20 x 1-3/16"
	650832		Screw, 1/4-20 x 1-11/16"
	32589		Key, Flywheel
	611092		Flywheel (3 amp)
	650880		Washer, Belleville
	650881		Nut, Hex (5/8-18) (Add-on alternator)
	35135		Lamination Assy., Solid State
	610118		Cover, Spark plug (Use as required)
	650872		Stud, Lamination mounting
	650814		Screw, Torx T-15, 10-24 x 1"
	35183		Ground Wire
	34041A		* Gasket, Head
120	34030A		Head, Cylinder
	27878A		Exhaust Valve (Std.) (Incl. 151)
125	27880A		Exhaust Valve (1/32" OS) (Incl. 151)
126	34035		Intake Valve (Std.) (Incl. 151)
126	34036		Intake Valve (1/32" OS) (Incl. 151)
	650691		Washer (Use as req., but not w/6021A screw)
	26073		Washer, Flat (Use as required)
	650570		Washer, Flat (Use as required)

128 129 130	Part Number 650690 650727 650694A 6021A	Qty	Description  Washer, Belleville Screw, 5/16-18 x 1-3/4" (Use as required) Screw, 5/16-18 x 2" (Use as required) Screw, 5/16-18 x 1-1/2" (Use as required, but do notuse with 650691 washer)
131 131 131A 131A 131A 131A 131A 135 139 140 149A 149A 150 151 169 170 171 172 173 174 174 179B 184 203 204 206 210 211 211 211 224 225 260 261 262 265 277 277A 281 282 285 286A 287 290 290 290 290 292 298	650802 650737 650738 650713 792028 33636 33369 650836 35862 27882 27881 32581 27896A 28423 28424 28425 35350 650128 650597 30593 33263 31342 650549 610973 27793 28942 650688 27915A 35043 33375D 650788 29747B 33272B 35824 30196 650696 33013 650760 32125 35194 29752 29774 30705 30962 26460 650273 650665 34186A		650691 washer)  Screw, 1/4-20 x 5/8" (Use as required ) Screw, 1/4-20 x 5/8" (Use as required ) Screw, 1/4-20 x 5/8" (Use as required ) Screw, 5/16-18 x 5/8" (Use as required ) Screw, 5/16-18 x 5/8" (Use as require d) Screw, 5/16-18 x 7/8" (Use as require d) Resistor Spark Plug (RJ17LM) Bracket, Governor gear Screw, 10-24 x 1/2" Seal Assy., Intake valve Cap, Upper valve spring Spring, Valve Cap, Lower valve spring Spring, Valve Cap, Lower valve spring Fasaket, Breather Screw, 10-24 x 1/2" Screw, 10-24 x 1/2" Screw, 10-24 x 1/2" Screw, 10-24 x 5/8" Clip, Primer line (Use as required) * Gasket, Carburetor Spring, Compression Screw, 5-40 x 7/16" Terminal Assy. (Use as required) Clip, Conduit Screw, 10-32 x 3/8" Screw, 10-32 x 1" * Gasket, Intake pipe Tube, Carburetor Blower Housing (For electric starter) Screw, 5/16-18 x 3/4" (Use as require d) Screw, 5/16-18 x 3/4" Screw, 5/16-18 x 3/4" Screw, 5/16-18 x 3/4" Screw, 5/16-18 x 3/4" Cup, Starter Screen, Starter Nut & Lockwasher, 1/4-28 Fuel Line (Braided 16")(81 cm)(Use as req.) Fuel Line (Braided 32")(81 cm)(Use as req.) Fuel Tank (Incl. 292 & 301) NOTE: These tanks were
			builtwith different size fuel inlet openings. Tanks with the 1-3/16" I.D. opening use fuel cap 34210. Tanks with the 1-1/2" I.D. opening use fuel cap 35355.

	Part Number 33032	Qty	Description Fuel Cap (Red Plastic) (Spurt Resistant, Low Profile) (1-3/16" I.D.)
301	34210		Fuel Cap (Red Plastic) (Spurt Resistant, High Profile) (1-3/16" I.D)
306 310 324 325 325 325 342 370 370A 370J 379	35355 29673 31297 33177 29443 34246 27275 30063 34346 34686 34686 34870 631725 632402		Fuel Cap (Red plastic) (1-1/2" I.D.)  * Gasket, Oil fill Dipstick (Incl. 306) Terminal Clip, Fuel line (Use as required) Clip, Ground wire (Use as required) Clip, Hi tension wire Screw, Torx T-30, 1/4-20 x 1/2" Decal, Instruction Decal, Name Decal, Instruction Can be used on HM80 with diecast starter. Inlet Needle, Seat & Clip Assy. Carburetor (Incl. 184) (Refer to Division 5, Section A, page 200 for breakdown or Fiche18A-1, Grid F-7)
390	590479		Rewind Starter (Refer to Division 5, Section C, page 30 for breakdown or Fiche 18A-1, Grid G-5)
	33279G 35570		Gasket Set (Incl. items marked*) Screen Seal (Can be used on HM80 with stamped steel recoil starter)
409	35569		Spacer (Can be used on HM80 with stamped steel recoil starter)
410	730573		Debris Screen Kit (Incl. 360, 370B, 387, 411 &413) (Can be used on HM80 with stamped steel recoil starter)
411	35568		Debris Screen (Can be used on HM80 with stamped steel recoil starter)
413	650907		Screw, 5/16-18 x 1-5/8" (Can be used on HM80 with stamped steel recoil starter)
421	730225 730226 730572		SAE 30, 4-Cycle Engine Oil (Quart) SAE 5W30, 4-Cycle Engine Oil (Quart) Starter Muff Kit (Incl. 370J, 426 & 427) (Can be used on HM80 with die cast starter)
429	650868		Screw, 8-18 $\times$ 1-1/8" (3 Required) (Use as required) (Refer to Mechanics Handbook for installation instructions).
430	611077		Alternator, Add on (Use as required) (Refer to Mechanics Handbook for installation instructions).
431	590609		Centering tube (Use with engines equipped with die cast aluminum starter)(Use as required) (Refer to Mechanics Handbook for installation instructions)
431	590610		Centering tube (Use as required) (Refer to Mechanics Handbook for installation instructions).
432	611078		A.C. Lighting Connector (Use as required) (Refer to Mechanics Handbook for installation instructions).
432	611079		D.C. Charging Connector (Use as required) (Refer to Mechanics Handbook for installation instructions).

### For Discount Tecumseh Engine Parts Call 606-678-9623 or 606-561-4983 Page 5 of 11

HM80-155205H Engine Parts List #1

Ref # Part Number

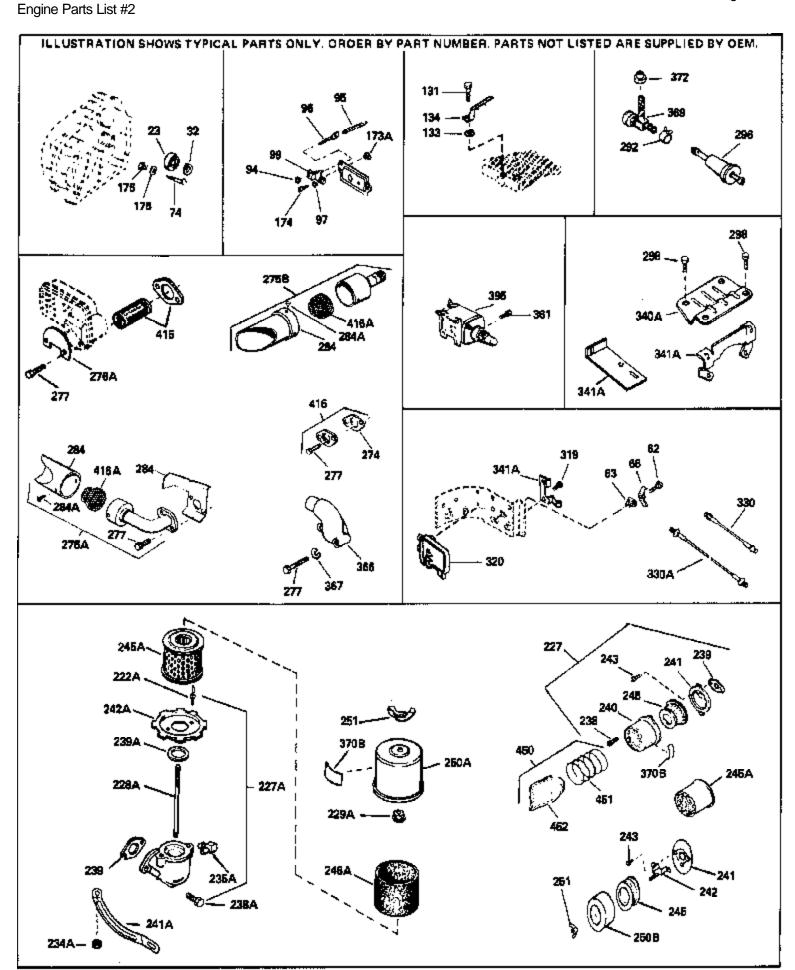
433 590611

Alternator Shaft (4.00") (Use with engines equipped with cast aluminum starter)(Use as required) (Refer to Mechanics Handbook for installation instructions).

433 590636

Alternator Shaft (Use with engines equipped with stamped steel starter)(Use as required) (Refer to Mechanics

Handbook for installation instructions).

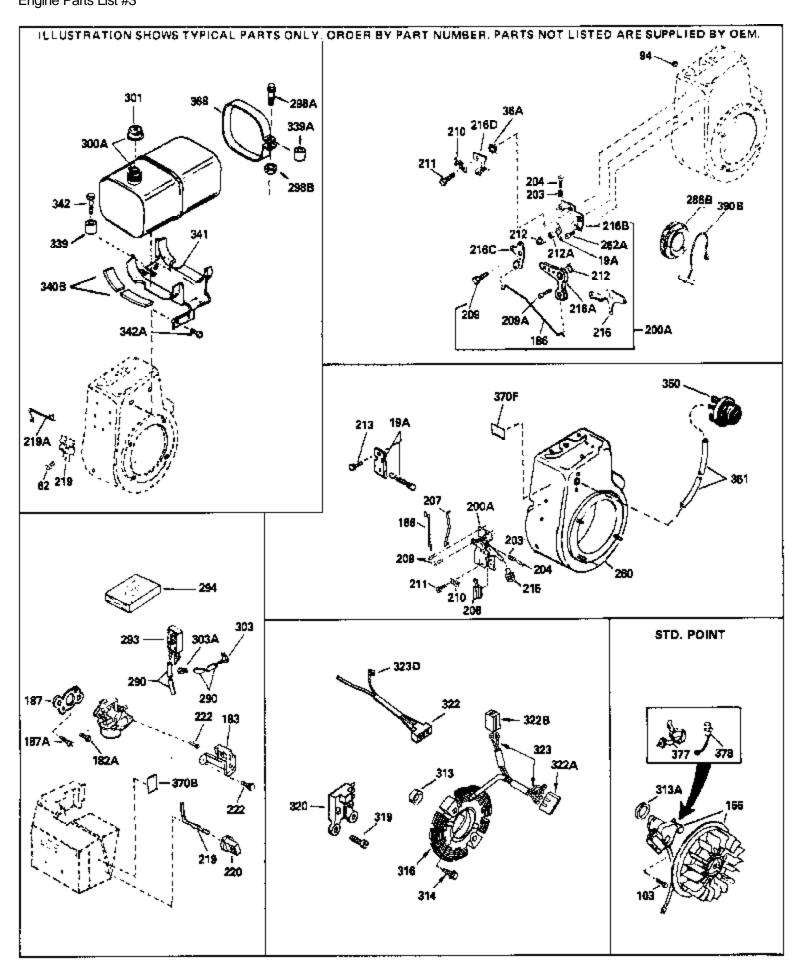


www.mymowerparts.com

Ref #	Part Number	Qty	Description
23	33627		Bearing, Ball
	33628		Washer, Thrust
	650760		Screw, 8-32 x 3/8"
	28545		Grommet, Plastic
	33356		Terminal, Ground
	31855		Retainer, Bearing
97			Lockwasher, Heavy split, #10 (Buy loc ally)
131	650802		Screw, 1/4-20 x 5/8" (Use as required )
131	650737		Screw, 1/4-20 x 1/2" (Use as required )
	650738		Screw, 1/4-20 x 5/8" (Use as required )
	650128		Screw, 10-24 x 1/2"
	650597		Screw, 10-24 x 5/8"
			·
	650778		Lockwasher
	650580		Nut, Lock, 10-24
227	730127		Air Cleaner Ass'y. (Incl.238,239,240,241,243,245 & 370)
			(Use as required)
227	730164		Air Cleanar Acety (Incl. 229, 220, 240, 241, 242, 9, 245) (Llea
221	730104		Air Cleaner Ass'y. (Incl. 238, 239, 240, 241, 243 & 245) (Use
			as required)
228A	650824		Stud, 1/4-20 x 7.33 (Use as required)
228A	650851		Stud, 1/4-20 x 8.1 (Use as required) (Used with drilled thru
			elbow)
			CIDOVV)
239	27272A		* Gasket, Air cleaner
239	27272A		* Gasket, Air cleaner
241	33266		Bracket, Air cleaner
	33267		Bracket, Air cleaner
	28820		Screw, 10-32 x 1/2"
	34700		Element, Air cleaner
	33268		Element, Air cleaner
	33269A		Cover, Air cleaner
	650513		Nut, Wing, 1/2-20
	35865		Gasket, Exhaust (Use as required)
275C	35824		Muffler (Optional quiet muffler)
275A	33714		Muffler (Incl. 284, 284A & 416A)
275B	391026		Muffler (Incl. 284, 284A & 416A) (This spark arresting muffler
_			can be used on any model.)
			·
	30196		Screw, 5/16-18 x 3/4"
277A	650696		Screw, 5/16-18x2-3/4" (Used with 276A)
284A	650578		Screw, 8-18 x 3/8"
	33700		Cover & Tube, Muffler
	34390		Deflector, Exhaust
	26460		Clamp, Fuel line (Use as required)
			Screw, 5/16-18 x 1/2"
	650273 650665		<i>,</i>
	650665		Screw, 1/4-15 x 7/8"
	34259		Plate, Fuel tank mounting
	34258		Bracket, Fuel tank mounting
370B	34387		Decal, Instruction Can be used on HM80 with stamped steel
			recoil starter.
270	34870		Docal Instruction Can be used as UMOO with discost starter
			Decal, Instruction Can be used on HM80 with diecast starter.
395	33329D		Starter Motor Kit (110-120 Volt) This 110-120 volt starter
			motor kit may have been added to this engine. It can be
			added only if cylinder hasdrilled and tapped starter mounting
			bosses and a ring gear flywheel. Refer to service number
			stamped on end cap of motor, or on decal for identification.

# For Discount Tecumseh Engine Parts Call 606-678-9623 or 606-561-4983 HM80-155205H Page 8 of 11 Engine Parts List #2

Ref #	Part Number	Qty	Description
408	35570		Screen Seal (Can be used on HM80 with stamped steel recoil starter)
409	35569		Spacer (Can be used on HM80 with stamped steel recoil starter)
410	730573		Debris Screen Kit (Incl. 360, 370B, 387, 411 &413) (Can be used on HM80 with stamped steel recoil starter)
411	35568		Debris Screen (Can be used on HM80 with stamped steel recoil starter)
413	650907		Screw, 5/16-18 x 1-5/8" (Can be used on HM80 with stamped steel recoil starter)
415	730130		Exh.Adapter Kit (Incl.274,277)(Use as req.)
	33323		Screen, Muffler
425	730572		Starter Muff Kit (Incl. 370J, 426 & 427) (Can be used on HM80 with die cast starter)
429	650868		Screw, 8-18 x 1-1/8" (3 Required) (Use as required) (Refer to Mechanics Handbook for installation instructions).
430	611077		Alternator, Add on (Use as required) (Refer to Mechanics Handbook for installation instructions).
431	590609		Centering tube (Use with engines equipped with die cast aluminum starter)(Use as required) (Refer to Mechanics Handbook for installation instructions)
431	590610		Centering tube (Use as required) (Refer to Mechanics Handbook for installation instructions).
432	611078		A.C. Lighting Connector (Use as required) (Refer to Mechanics Handbook for installation instructions).
432	611079		D.C. Charging Connector (Use as required) (Refer to Mechanics Handbook for installation instructions).
433	590611		Alternator Shaft (4.00") (Use with engines equipped with cast aluminum starter)(Use as required) (Refer to Mechanics Handbook for installation instructions).
433	590636		Alternator Shaft (Use with engines equipped with stamped steel starter)(Use as required) (Refer to Mechanics Handbook for installation instructions).



www.mymowerparts.com

# For Discount Tecumseh Engine Parts Call 606-678-9623 or 606-561-4983 HM80-155205H Page 10 of 11 Engine Parts List #3

19A 62 103 182A 186 187 187A 200A 203 204 206 207 209 210 211 211 213 260 275C 277A 290 290 290 290	Part Number  33857 650760 650814 650517 34661 34349A 30196 34784 31342 650549 610973 34785 650821 27793 28942 650688 28942 33375D 35824 650696 29774 30705 30962 35813 33010 410144B 33032	Qty	Description  Spring Assy., Governor extension (Inc I. 213) Screw, 8-32 x 3/8" Screw, Torx T-15, 10-24 x 1" Screw, 1/4-20 x 27/32" Link, Governor Flange, Carburetor mounting Screw, 5/16-18 x 3/4" Control Bracket (Incl.19,19A,203,204, 206,209) Spring, Compression Screw, 5-40 x 7/16" Terminal Assy. (Use as required) Link, Throttle Screw, 10-32 x 1/2" Clip, Conduit Screw, 10-32 x 3/8" Screw, 10-32 x 3/8" Screw, 10-32 x 3/8" Blower Housing (For electric starter) Muffler (Optional quiet muffler) Screw, 5/16-18x2-3/4" (Used with 276A) Fuel Line (Braided 8-1/4")(21 cm)(As req.) Fuel Line (Braided 32")(81 cm)(Use as req.) Fuel pump, Impulse Repair Kit, Fuel pump Fuel Cap (White Plastic) (Std)(1-1/2" I.D.) Fuel Cap (Red Plastic) (Spurt Resistant, Low Profile) (1-3/16" I.D.)
301 303 303A 314 316 322 323D 339 342	34210 35355 33713 34237 650873 611095 610823 610822 35038 30063 34387		Fuel Cap (Red Plastic) (Spurt Resistant, High Profile) (1-3/16" I.D)  Fuel Cap (Red plastic) (1-1/2" I.D.)  Fitting, Elbow  Fitting, Fuel  Screw, 1/4-20 x 3/4"  Alt.Coil (Incl.322E & 322D) (3 amp, A .C.)  Connector  Terminal, Male  Spacer, Tank  Screw, Torx T-30, 1/4-20 x 1/2"  Decal, Instruction Can be used on HM80 with stamped steel
	34870 35570		recoil starter.  Decal, Instruction Can be used on HM80 with diecast starter.  Screen Seal (Can be used on HM80 with stamped steel recoil starter)
	35569		Spacer (Can be used on HM80 with stamped steel recoil starter)
	730573		Debris Screen Kit (Incl. 360, 370B, 387, 411 &413) (Can be used on HM80 with stamped steel recoil starter)
	35568		Debris Screen (Can be used on HM80 with stamped steel recoil starter)
413	650907		Screw, 5/16-18 x 1-5/8" (Can be used on HM80 with stamped steel recoil starter)

### For Discount Tecumseh Engine Parts Call 606-678-9623 or 606-561-4983 HM80-155205H Page 11 of 11

Engine Parts List #3

		ty Description
425	730572	Starter Muff Kit (Incl. 370J, 426 & 427) (Can be used on HM80 with die cast starter)
429	650868	Screw, 8-18 $\times$ 1-1/8" (3 Required) (Use as required) (Refer to Mechanics Handbook for installation instructions).
430	611077	Alternator, Add on (Use as required) (Refer to Mechanics Handbook for installation instructions).
431	590609	Centering tube (Use with engines equipped with die cast aluminum starter)(Use as required) (Refer to Mechanics Handbook for installation instructions)
431	590610	Centering tube (Use as required) (Refer to Mechanics Handbook for installation instructions).
432	611078	A.C. Lighting Connector (Use as required) (Refer to Mechanics Handbook for installation instructions).
432	611079	D.C. Charging Connector (Use as required) (Refer to Mechanics Handbook for installation instructions).
433	590611	Alternator Shaft (4.00") (Use with engines equipped with cast aluminum starter)(Use as required) (Refer to Mechanics Handbook for installation instructions).
433	590636	Alternator Shaft (Use with engines equipped with stamped steel starter)(Use as required) (Refer to Mechanics Handbook for installation instructions).