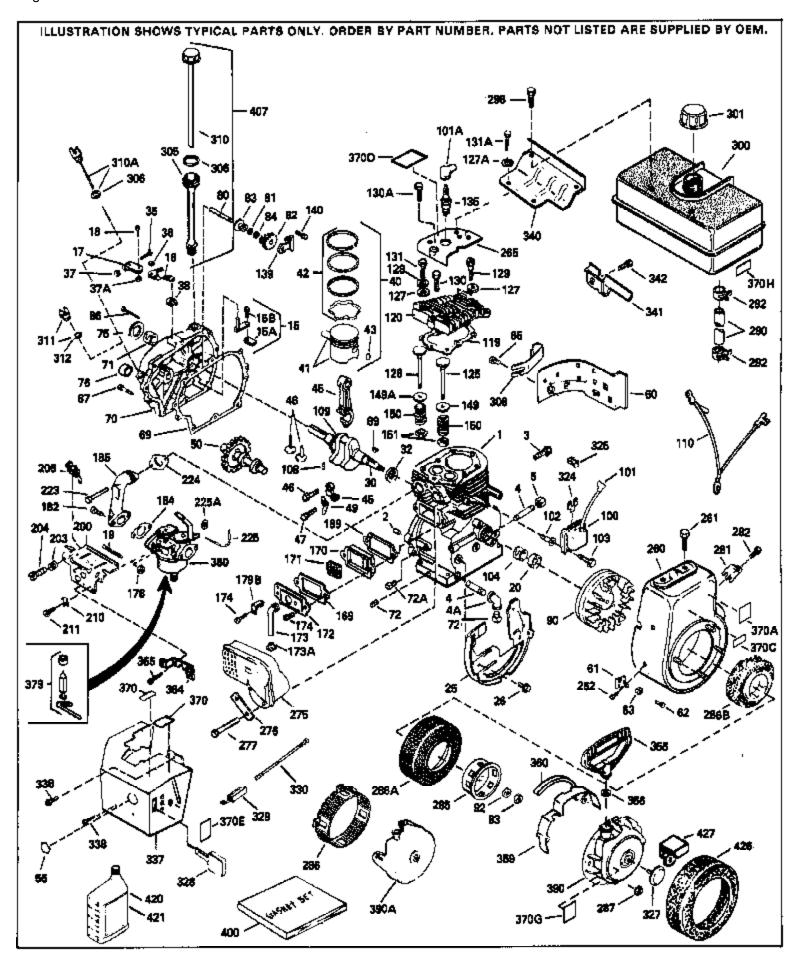
For Discount Tecumseh Engine Parts Call 606-678-9623 or 606-561-4983 HM80-155174E Page 1 of 11

Engine Parts List #1



www.mymowerparts.com

Pof #	Part Number Qty	Description
	34348B	Cylinder (Incl.2,20,72,72A) (3-1/8" B ore)
	27652	Pin, Dowel
	650494	Screw, 6-40 x 5/16"
	30699C	Rod Assy., Governor (Incl. 15A & 15B)
	30700	Yoke, Governor
	33454	Governor Lever Assy.
	29916	Clamp, Governor lever
	650548	Screw, 8-32 x 5/16"
	33578	Spring, Governor
20	32630	Seal, Oil
25	35256A	Baffle, Blower housing
26	650561	Screw, 1/4-20 x 5/8"
30	33624A	Crankshaft (Incl. 108 & 109)
35	29826	Screw, 10-32 x 3/4"
36	29918	Lockwasher, #8 E.T.
37	29216	Nut & Lockwasher, 10-32 "Keps"
	30322	Locknut, Hex "Keps", 8-32
	29642	Ring, Retaining
	34552	Piston, Pin & Ring Set (Std.) (3-1/8")
	34553	Piston, Pin & Ring Set (.010" OS)
	34554	Piston, Pin & Ring Set (.020" OS)
	34329A	Piston & Pin Ass'y.(Std)(Incl.43)(3-1 /8")
	34330A	Piston & Pin Ass'y. (.010" OS)(Incl. 43)
	34331A	Piston & Pin Ass'y. (.020" OS)(Incl. 43)
	34332	Ring Set (Std.) (3-1/8" Bore)
	34333	
		Ring Set (.010" OS)
	34334	Ring Set (.020" OS)
	27888	Ring, Piston pin retaining
	32591C	Rod Assy., Connecting (Incl. 49)
	650662C	Bolt, Connecting rod (2 pieces)
	34034	Lifter, Valve
	34242	Dipper, Oil
	34143	Camshaft (MCR)
	33273A	Extension, Blower housing
	650128	Screw, 10-24 x 1/2"
	35262	* Gasket, Cylinder cover
	33626B	Cyl. Cover (Incl.71,74,75,80,175,176, 311,312)
72	27642	Plug, Oil drain
75	33625	Seal, Oil
80	31845	Shaft, Mechanical governor
81	30590A	Washer, Flat
82	30591	Gear Assy., Governor (Incl. 81)
83	30588A	Spool, Governor
84	29193	Ring, Retaining
86	650833	Screw, 1/4-20 x 1-3/16"
87	650832	Screw, 1/4-20 x 1-11/16"
	32589	Key, Flywheel
	650815	Washer, Belleville
	8116	Nut, Hex (1/2-20)
	610118	Cover, Spark plug (Use as required)
	650516	Screw, 1/4-20 x 1-1/8
	29783	Pin, Crankshaft gear
	33245	Gear, Crankshaft
	30831	Ground Wire
	34041A	* Gasket, Head
	34030A	Head, Cylinder Fybourt Volve (Std.) (Incl. 151)
	27878A	Exhaust Valve (Std.) (Incl. 151)
125	27880A	Exhaust Valve (1/32" OS) (Incl. 151)

Exhaust Valve (1/32" OS) (Incl. 151) WWW.mymowerparts.com

126 126 127A 127A 127 128 129	Part Number 34035 34036 26073 650570 650691 650690 650727 6021A	Qty	Intake Valve (Std.) (Incl. 151) Intake Valve (1/32" OS) (Incl. 151) Washer, Flat (Use as required) Washer, Flat (Use as required) Washer (Use as req., but not w/6021A screw) Washer, Belleville Screw, 5/16-18 x 1-3/4" (Use as required) Screw, 5/16-18 x 1-1/2" (Use as required, but do notuse with 650691 washer)
131 131 131A 131A 131A 135 139 140 149A 149A 150 151 169 170 171 172 173 174 179B 184 203 204 206 210 211 211 224 260 261 265 275C 277	650694A 650802 650737 650738 650713 792028 33636 33369 650836 27882 27882 35862 27881 32581 27896A 28423 28424 28425 35350 650128 650597 30593 33263 332924 650688 610973 27793 28942 28820 27915A 33375D 650788 29747B 33272B 35824 30196 650696		Screw, 5/16-18 x 2" (Use as required) Screw, 1/4-20 x 5/8" (Use as required) Screw, 1/4-20 x 1/2" (Use as required) Screw, 1/4-20 x 5/8" (Use as required) Screw, 5/16-18 x 5/8" (Use as require d) Screw, 5/16-18 x 7/8" (Use as require d) Screw, 5/16-18 x 7/8" (Use as require d) Resistor Spark Plug (RJ17LM) Bracket, Governor gear Screw, 10-24 x 1/2" Cap, Upper valve spring Cap, Upper valve spring Seal Assy., Intake valve Spring, Valve Cap, Lower valve spring * Gasket, Breather cover Body, Breather Element, Breather Cover, Valve spring Tube, Breather Screw, 10-24 x 1/2" Screw, 10-24 x 5/8" Clip, Primer line (Use as required) * Gasket, Carburetor Spring, Compression Screw, 10-32 x 1" Terminal Assy. (Use as required) Clip, Conduit Screw, 10-32 x 3/8" Screw * Gasket, Intake pipe Blower Housing (For electric starter) Screw, 5/16-18 x 3/4" (Use as required) Muffler (Optional quiet muffler) Screw, 5/16-18 x 3/4" Screw, 5/16-18 x 3/4" (Used with 276A)
282 286B 287 290 290 290 292	33013 650760 33662 29752 29774 30705 30962 26460 650665		Cover, Starter bubble Screw, 8-32 x 3/8" Hub & Screen Assy., Starter Nut & Lockwasher, 1/4-28 Fuel Line (Braided 8-1/4")(21 cm)(As req.) Fuel Line (Braided 16")(41 cm)(Use as req.) Fuel Line (Braided 32")(81 cm)(Use as req.) Clamp, Fuel line (Use as required) Screw, 1/4-15 x 7/8"

Dof #	Part Number	Oty Description
	34156A	Qty Description Fuel Tank (Incl. 292 & 301) NOTE: These tanks were builtwith different size fuel inlet openings. Tanks with the 1-3/16" I.D. opening use fuel cap 34210. Tanks with the 1-1/2" I.D. opening use fuel cap 35355.
	410144B 33032	Fuel Cap (White Plastic)(Std)(1-1/2" I.D.) Fuel Cap (Red Plastic) (Spurt Resistant, Low Profile) (1-3/16" I.D.)
301	34210	Fuel Cap (Red Plastic) (Spurt Resistant, High Profile) (1-3/16" I.D)
306 310 325 325 340 341 342 370J 370A 370	35355 29673 31297 29443 34246 34154 34155 650561 34870 550223 34346 631725 632048	Fuel Cap (Red plastic) (1-1/2" I.D.) * Gasket, Oil fill Dipstick (Incl. 306) Clip, Fuel line (Use as required) Clip, Ground wire (Use as required) Plate, Fuel tank mounting Bracket, Fuel tank mounting Screw, 1/4-20 x 5/8" Decal, Instruction Can be used on HM80 with diecast starter. Decal, Name Decal, Instruction Inlet Needle, Seat & Clip Assy. Carburetor (Incl. 184) (Refer to Division 5, Section A, page 164 for breakdown or Fiche18A-1, Grid E-11)
390	590479	Rewind Starter (Refer to Division 5, Section C, page 30 for breakdown or Fiche 18A-1, Grid G-5)
	33279G 35570	Gasket Set (Incl. items marked*) Screen Seal (Can be used on HM80 with stamped steel recoil starter)
409	35569	Spacer (Can be used on HM80 with stamped steel recoil starter)
410	730573	Debris Screen Kit (Incl. 360, 370B, 387, 411 &413) (Can be used on HM80 with stamped steel recoil starter)
411	35568	Debris Screen (Can be used on HM80 with stamped steel recoil starter)
413	650907	Screw, 5/16-18 x 1-5/8" (Can be used on HM80 with stamped steel recoil starter)
421	730225 730226 730572	SAE 30, 4-Cycle Engine Oil (Quart) SAE 5W30, 4-Cycle Engine Oil (Quart) Starter Muff Kit (Incl. 370J, 426 & 427) (Can be used on HM80 with die cast starter)
429	650868	Screw, 8-18 x 1-1/8" (3 Required) (Use as required) (Refer to Mechanics Handbook for installation instructions).
430	611077	Alternator, Add on (Use as required) (Refer to Mechanics Handbook for installation instructions).
431	590609	Centering tube (Use with engines equipped with die cast aluminum starter)(Use as required) (Refer to Mechanics Handbook for installation instructions)
431	590610	Centering tube (Use as required) (Refer to Mechanics Handbook for installation instructions).

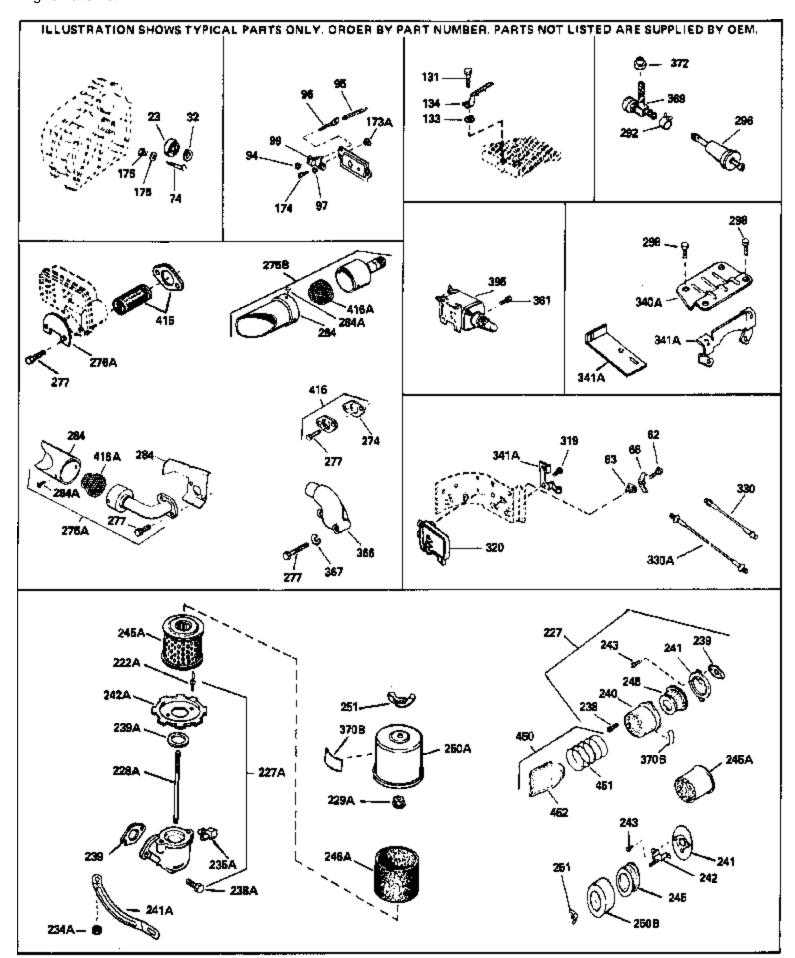
www.mymowerparts.com

For Discount Tecumseh Engine Parts Call 606-678-9623 or 606-561-4983 Page 5 of 11

HM80-155174E Engine Parts List #1

Ref # Part Number Description Qty A.C. Lighting Connector (Use as required) (Refer to 432 611078 Mechanics Handbook for installation instructions). 432 611079 D.C. Charging Connector (Use as required) (Refer to Mechanics Handbook for installation instructions). 433 590611 Alternator Shaft (4.00") (Use with engines equipped with cast aluminum starter)(Use as required) (Refer to Mechanics Handbook for installation instructions). 433 590636 Alternator Shaft (Use with engines equipped with stamped steel starter)(Use as required) (Refer to Mechanics Handbook for installation instructions).

Engine Parts List #2



www.mymowerparts.com

Ref #	Part Number Q	ty Description
97 131 131 131 174 174	31855 650802 650737 650738 650128 650597 730127	Retainer, Bearing Lockwasher, Heavy split, #10 (Buy loc ally) Screw, 1/4-20 x 5/8" (Use as required) Screw, 1/4-20 x 1/2" (Use as required) Screw, 1/4-20 x 5/8" (Use as required) Screw, 10-24 x 1/2" Screw, 10-24 x 5/8" Air Cleaner Ass'y. (Incl.238,239,240,241,243,245 & 370) (Use as required)
227	730164	Air Cleaner Ass'y. (Incl. 238, 239, 240, 241, 243 & 245) (Use as required)
	650824 650851	Stud, 1/4-20 x 7.33 (Use as required) Stud, 1/4-20 x 8.1 (Use as required) (Used with drilled thru elbow)
239 241 242 243 245A 245 250B 251 274 275C	27272A 27272A 33266 33267 28820 34700 33268 33269A 650513 35865 35824 391026	* Gasket, Air cleaner * Gasket, Air cleaner Bracket, Air cleaner Bracket, Air cleaner Screw, 10-32 x 1/2" Element, Air cleaner Element, Air cleaner Cover, Air cleaner Nut, Wing, 1/2-20 Gasket, Exhaust (Use as required) Muffler (Optional quiet muffler) Muffler (Incl. 284, 284A & 416A) (This spark arresting muffler can be used on any model.)
277A 277 284A 284 284 292 298	33714 650696 30196 650578 33700 34390 26460 650665 34387	Muffler (Incl. 284, 284A & 416A) Screw, 5/16-18x2-3/4" (Used with 276A) Screw, 5/16-18 x 3/4" Screw, 8-18 x 3/8" Cover & Tube, Muffler Deflector, Exhaust Clamp, Fuel line (Use as required) Screw, 1/4-15 x 7/8" Decal, Instruction Can be used on HM80 with stamped steel recoil starter.
	34870 33329D	Decal, Instruction Can be used on HM80 with diecast starter. Starter Motor Kit (110-120 Volt) This 110-120 volt starter motor kit may have been added to this engine. It can be added only if cylinder hasdrilled and tapped starter mounting bosses and a ring gear flywheel. Refer to service number stamped on end cap of motor, or on decal for identification. Ref
408	35570	Screen Seal (Can be used on HM80 with stamped steel recoil starter)
409	35569	Spacer (Can be used on HM80 with stamped steel recoil starter)
410	730573	Debris Screen Kit (Incl. 360, 370B, 387, 411 &413) (Can be used on HM80 with stamped steel recoil starter)
411	35568	Debris Screen (Can be used on HM80 with stamped steel recoil starter)

www.mymowerparts.com

For Discount Tecumseh Engine Parts Call 606-678-9623 or 606-561-4983 HM80-155174E Page 8 of 11

Engine Parts List #2

433 590636

Ref #	Part Number Qty	Description
413	650907	Screw, 5/16-18 x 1-5/8" (Can be used on HM80 with stamped steel recoil starter)
416A	730130 33323 730572	Exh.Adapter Kit (Incl.274,277)(Use as req.) Screen, Muffler Starter Muff Kit (Incl. 370J, 426 & 427) (Can be used on HM80 with die cast starter)
429	650868	Screw, 8-18 \times 1-1/8" (3 Required) (Use as required) (Refer to Mechanics Handbook for installation instructions).
430	611077	Alternator, Add on (Use as required) (Refer to Mechanics Handbook for installation instructions).
431	590609	Centering tube (Use with engines equipped with die cast aluminum starter)(Use as required) (Refer to Mechanics Handbook for installation instructions)
431	590610	Centering tube (Use as required) (Refer to Mechanics Handbook for installation instructions).
432	611078	A.C. Lighting Connector (Use as required) (Refer to Mechanics Handbook for installation instructions).
432	611079	D.C. Charging Connector (Use as required) (Refer to Mechanics Handbook for installation instructions).
433	590611	Alternator Shaft (4.00") (Use with engines equipped with cast aluminum starter)(Use as required) (Refer to Mechanics Handbook for installation instructions).

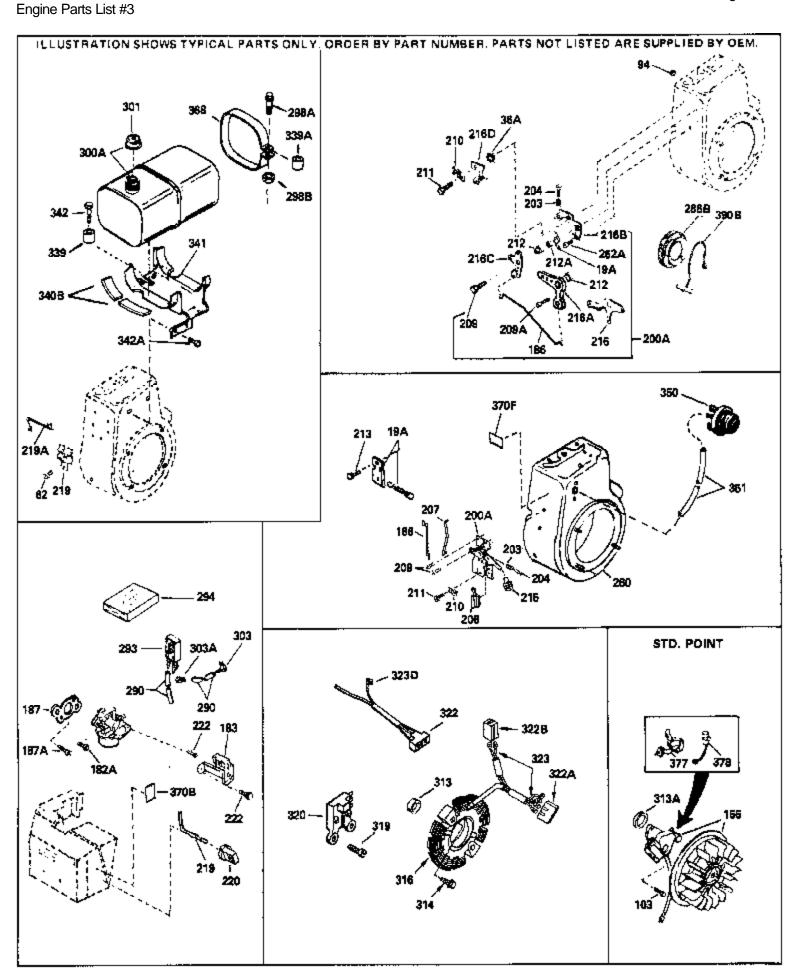
Alternator Shaft (Use with engines equipped with stamped

steel starter)(Use as required) (Refer to Mechanics Handbook for installation instructions).

For Discount Tecumseh Engine Parts Call 606-678-9623 or 606-561-4983

HM80-155174E

Page 9 of 11



www.mymowerparts.com

For Discount Tecumseh Engine Parts Call 606-678-9623 or 606-561-4983 HM80-155174E Engine Parts List #3

Dof # Dort Ni wakay	Dt : Description
	Qty Description
19A 32977	Spring, Torsion
103 650516	Screw, 1/4-20 x 1-1/8
156 610982	Magneto (w/ring gear) (12 Volt, 3 Amp) NOTE: The
	complete magneto is not available as an assembly. The
	magneto number is shown for reference purposes only. Order
	component parts individually, as shown in parts list. (Refer to
	Division 5, Section B, page 36 for breakdown or Fiche 18A-1,
	Grid G
182A 650517	Screw, 1/4-20 x 27/32"
186 33372	Link, Governor lever-to-bellcrank
187A 30196	Screw, 5/16-18 x 3/4"
187 34349A	Flange, Carburetor mounting
200A 730152	Control Bracket (Incl. 19, 19A, 209A, 212, 212A, 216A,
	216B, 216C & 262A)
000, 00004	,
203 32924	Spring, Compression
204 650688	Screw, 10-32 x 1"
206 610973	Terminal Assy. (Use as required)
207 34350	Link, Governor-to-throttle
209A 30312	Screw, 10-32 x 1/2"
210 27793	Clip, Conduit
211 28942	Screw, 10-32 x 3/8"
211 28820	Screw
212A 28562	Bushing, RM. adjusting lever
212 29530	Bushing, Bellcrank lever
216D 34352	Bracket, Idle adjust
216 34351	Lever, Bellcrank
216C 30201A	Lever, Speed control
216B 30199A	Bracket, Speed adjusting (Incl.100 & 324)
260 33375D	
260 33373D 262A 650399	Blower Housing (For electric starter)
	Screw, 10-32 x 5/8"
275C 35824	Muffler (Optional quiet muffler)
277A 650696	Screw, 5/16-18x2-3/4" (Used with 276A)
286B 33662	Hub & Screen Assy., Starter
290 29774	Fuel Line (Braided 8-1/4")(21 cm)(As req.)
290 30705	Fuel Line (Braided 16")(41 cm)(Use as req.)
290 30962	Fuel Line (Braided 32")(81 cm)(Use as req.)
293 35813	Fuel pump, Impulse
294 33010	Repair Kit, Fuel pump
301 410144B	Fuel Cap (White Plastic)(Std)(1-1/2" I.D.)
301 33032	Fuel Cap (Red Plastic) (Spurt Resistant, Low Profile) (1-3/16"
	I.D.)
204 24040	•
301 34210	Fuel Cap (Red Plastic) (Spurt Resistant, High Profile)
	(1-3/16" I.D)
301 35355	Fuel Cap (Red plastic) (1-1/2" I.D.)
303A 34237	Fitting, Fuel
303 33713	Fitting, Elbow
313A 33876	Gasket, Stator
	•
339 35038 344 34455	Spacer, Tank
341 34155	Bracket, Fuel tank mounting
342 650561	Screw, 1/4-20 x 5/8"
370J 34870	Decal, Instruction Can be used on HM80 with diecast starter.
370B 34387	Decal, Instruction Can be used on HM80 with stamped steel
	recoil starter.
377 30547A	Contact Assy., Breaker
377 30047A 378 610767A	Condenser
STO CHUTCH	

www.mymowerparts.com

For Discount Tecumseh Engine Parts Call 606-678-9623 or 606-561-4983 $\,$ Page 11 of 11 Engine Parts List #3

Ref #	Part Number	Qty	Description
408	35570	•	Screen Seal (Can be used on HM80 with stamped steel recoil starter)
409	35569		Spacer (Can be used on HM80 with stamped steel recoil starter)
410	730573		Debris Screen Kit (Incl. 360, 370B, 387, 411 &413) (Can be used on HM80 with stamped steel recoil starter)
411	35568		Debris Screen (Can be used on HM80 with stamped steel recoil starter)
413	650907		Screw, 5/16-18 x 1-5/8" (Can be used on HM80 with stamped steel recoil starter)
425	730572		Starter Muff Kit (Incl. 370J, 426 & 427) (Can be used on HM80 with die cast starter)
429	650868		Screw, 8-18 \times 1-1/8" (3 Required) (Use as required) (Refer to Mechanics Handbook for installation instructions).
430	611077		Alternator, Add on (Use as required) (Refer to Mechanics Handbook for installation instructions).
431	590609		Centering tube (Use with engines equipped with die cast aluminum starter)(Use as required) (Refer to Mechanics Handbook for installation instructions)
431	590610		Centering tube (Use as required) (Refer to Mechanics Handbook for installation instructions).
432	611078		A.C. Lighting Connector (Use as required) (Refer to Mechanics Handbook for installation instructions).
432	611079		D.C. Charging Connector (Use as required) (Refer to Mechanics Handbook for installation instructions).
433	590611		Alternator Shaft (4.00") (Use with engines equipped with cast aluminum starter)(Use as required) (Refer to Mechanics Handbook for installation instructions).
433	590636		Alternator Shaft (Use with engines equipped with stamped steel starter)(Use as required) (Refer to Mechanics Handbook for installation instructions).