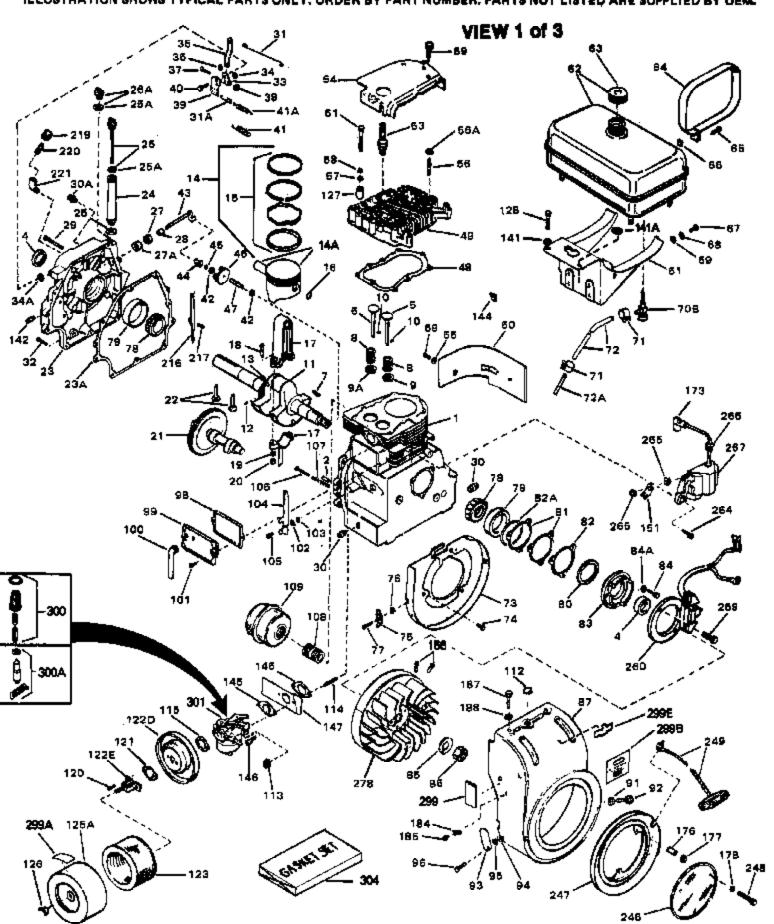
ILLUSTRATION SHOWS TYPICAL PARTS ONLY, ORDER BY PART NUMBER, PARTS NOT LISTED ARE SUPPLIED BY DEM.



www.mymowerparts.com

D (# D .))	
Ref # Part Number	Qty Description
1 33039	Cylinder (Incl.2,4,30,47,119) (3-5/16 ")
2 27652	Pin, Dowel
4 31950	Seal, Oil
5 31940	Intake Valve (Std.)
5 31941	Intake Valve (1/32" OS) (Incl. 9)
6 31942	Exhaust Valve (Std.)
6 31943	Exhaust Valve (1/32" OS) (Incl. 9)
7 650592	Key, Flywheel
8 31944	Spring, Valve
9 31946	Cap, Lower valve spring (1/32" OS)
9 31945	Cap, Lower valve spring (Std.)
9A 31945	Cap, Lower valve spring (Std.)
9A 31946	Cap, Lower valve spring (1/32" OS)
10 20810	Pin, Valve spring retainer
11 33391B	Crankshaft (Incl. 12, 13, 78 & 79)
12 29783	Pin, Crankshaft gear
13 34692	Gear, Crankshaft  Distant Pin & Ping Set (Std.) (3.5/46. " Page)
14 34508	Piston, Pin & Ring Set (Std.) (3-5/16 " Bore)
14 34509 14 34510	Piston, Pin & Ring Set (.010" OS)
14 34850	Piston, Pin & Ring Set (.020" OS) Piston, Pin & Ring Set (.030" OS)
14 34523	, ,
14 34323 14 32620B	Piston, Pin & Ring Set (.040" OS)
14A 32001C	Piston & Pin Ass'y. (.040" OS) (Incl. 16) Piston & Pin Ass'y. (Std.)(Incl.16)(3 -5/16")
14A 32001C	Piston & Pin Ass y. (3td.)(ind. 10)(3 -3/16 ) Piston & Pin Ass'y. (.010" OS) (Incl. 16)
14A 32002B	Piston & Pin Ass'y. (.020" OS) (Incl. 16)
14A 32619B	Piston & Pin Ass'y. (.030" OS) (Incl. 16)
15 32004	Ring Set (Std.) (3-5/16" Bore)
15 32005	Ring Set (Ota.) (3-3/10 Bole)
15 32006	Ring Set (.020" OS)
15 32623	Ring Set (.030" OS)
15 32624	Ring Set (.040" OS)
15 32321	Re-Ringing Set, Piston
16 31919	Ring, Piston pin retaining
17 33093A	Connecting Rod Ass'y.(Std.)(Incl.18, 19 & 20)
17 34383	Connecting Rod Assy.(.010" US)(Incl.1 8,19,20)
17 34384	Connecting Rod Assy. (.020" US)(Incl.1 8,19,20)
18 32077	Bolt, Connecting rod
19 26073	Washer, Connecting rod
20 28264	Nut Assy., Lock
21 34693	Camshaft (MCR) (Helical)
22 31939	Lifter, Valve
23 32580A	Cover, Cylinder (Incl. 4, 28, 30, 34, & 43)
23A 31956A	* Gasket, Cylinder cover
25A 29673	* Gasket, Oil fill
25A 35499	"O" Ring
26 33069	Dipstick (Incl. 25A)
28 32426	Spacer, Governor rod
29 650588	Screw, 1/4-20 x 2"
30 31927	Oil Drain Plug
31 31968	Link, Governor
32 650451	Screw, 1/4-20 x 1"
33 31964 34 30103	Clamp, Governor lever
34 29193 35 31063	Ring, Retaining
35 31963 36 650518	Lever, Governor adjusting
36 650518 37 650544	Lockwasher
37 650544 38 7075	Screw, 10-24 x 7/8"
38 7975	Nut, 10-24

www.mymowerparts.com

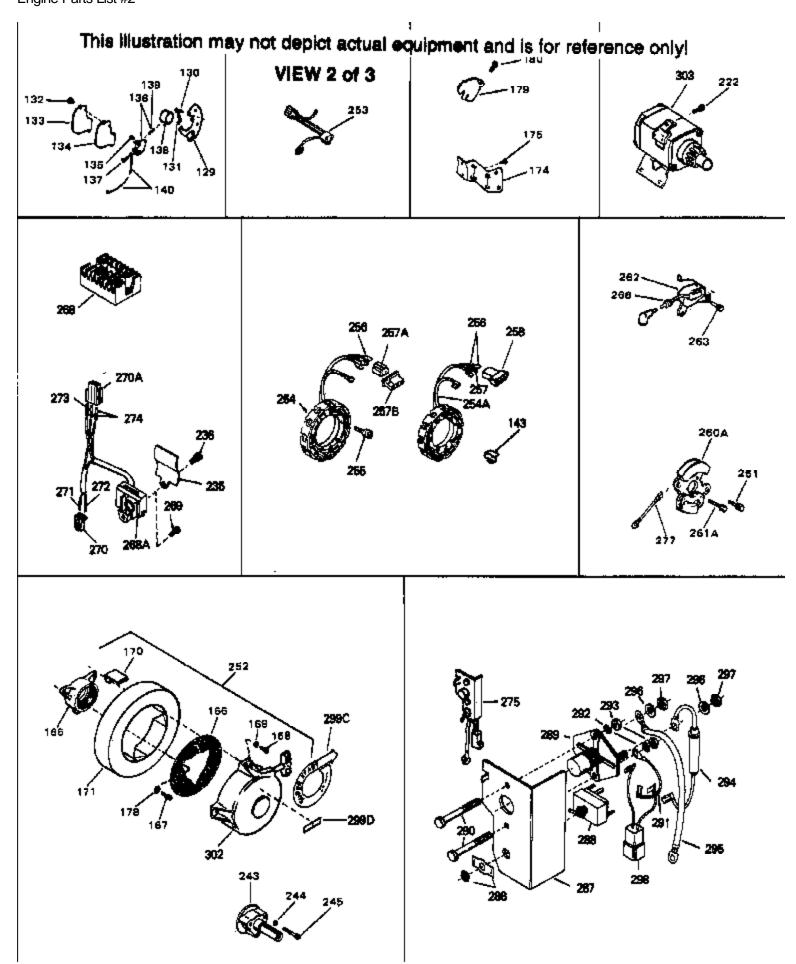
Ref #	Part Number Qty	Description
	31965	Plate, Governor spring
	30312	Screw, 10-32 x 1/2"
	31967	Spring, Governor
	30590A	Washer, Flat
		·
	32425	Rod Assy., Governor
	31948	Spool, Governor
	29193	Ring, Retaining
	34691	Governor Gear Ass'y. (Helical)
	31930	Shaft, Mechanical Governor
	32000A	* Gasket, Cylinder head
49	33034	Head, Cylinder
51	650694A	Screw, 5/16-18 x 2" (Use as required)
51	650711	Screw, 5/16-18 x 1-5/8" (Use as requi red)
51	650628A	Screw, 5/16-18 x 2-3/8" (Use as required)
51	650695A	Screw, 5/16-18 x 2-1/4" (Use as required)
	650714	Screw, 5/16-18 x 1-5/8" (Use as requi red)
	650697A	Screw, 5/16-18 x 2-1/2" (Use as requi red)
	650692	Screw, 5/16-18 x 1-3/4" (Use as requi red)
	650603	Screw, 5/16-18 x 5/8" (Use as require d)
	33636	Resistor Spark Plug (RJ-8C)
	34251	Resistor Spark Plug (RJ-17LM)
	33035	
		Cover, Cylinder head
	28537	Washer, Plain
	650691	Washer, Flat (Use as required)
	650690	Washer, Belleville (Use as required)
	8274	Washer, Lock (Use as required)
	650128	Screw, 10-24 x 1/2"
	31976	Extension, Blower housing
61	31978	Bracket, Fuel tank
63	410144B	Fuel Cap (White Plastic)(Std.)(As req uired)
63	34210	Fuel Cap (Red Plastic) (Spurt resistant, High profile) (Use as
		required)
04	04070	
	31979	Strap, Fuel tank
	650451	Screw, 1/4-20 x 1"
	650456	Nut, Flange whiz-lock, 1/4-20
	650517	Screw, 1/4-20 x 27/32" (Use as requir ed)
	650561	Screw, 1/4-20 x 5/8" (Use as required )
	30063	Screw, 1/4-20 x 1/2" (Use as required )
67	792028	Screw, 5/16-18 x 7/8" (Use as require d)
70B	29683	Strainer & Shut-off, Fuel
71	26460	Clamp, Fuel line (Use as required)
72	30705	Fuel Line (Braided) (16") (Use as req uired)
72	30962	Fuel Line (Braided) (32") (Use as req uired)
	30965	Fuel Line (Braided) (48") (Use as req uired)
	29774	Fuel Line (Braided) (8.25") (Use as r equired)
	31975	Baffle, Blower housing
	650561	Screw, 1/4-20 x 5/8"
	33356	Terminal
	28545	Grommet, Plastic
		·
	650760	Screw, 8-32 x 3/8"
	31932	Bearing, Tapered roller
79	31928	Cup, Bearing

Speciel, Stele (1.010" thick) NOTE: Determine the gap between the cover and the machined surface on the cylinder which can be from .001" up to .007" in which case no shim gaskets will be required. Use of gasket must be limited to a combined total of .010" thick. Steel spacersmust be used as required.  81 31971 **Gasket, Shim (.004/.005 thick) NOTE: Determine the gap between the cover and the machined surface on the cylinder which can be from .001" up to .007" in which case no shim gaskets will be required. Use of gasket must be limited to a combined total of .010" thick. Steel spacersmust be used as req.  82A 32599 **O' Ring **Gasket, Shim (.005/.007 thick) NOTE: Determine the gap between the cover and the machined surface on the cylinder which can be from .001" up to .007" in which case no shim gaskets will be required. Use of gasket must be limited to a combined total of .010" thick. Steel spacersmust be used as req.  83 32577 **Cover, Cylinder NOTE: Determine the gap between the cover and the machined surface on the cylinder which can be from .001" up to .007" in which case no shim gaskets will be required. Use of gasket must be limited to a combined total of .010" thick. Steel spacersmust be used as req.  84A 650679 **Look of the machined surface on the cylinder which case no shined total of .010" thick. Steel spacersmust be used as required to eliminate.  84A 650679 **Look of the machined surface on the cylinder which has be from .001" the .007" in which case no shined total of .010" thick. Steel spacersmust be used as required to eliminate.  84A 650679 **Look of the machined surface on the cylinder which has be from .001" the .007" in which case no shined total of .010" thick. Steel spacersmust be used as required to eliminate.  84A 650679 **Look of the machined surface on the cylinder which has be from .001" the .007" in which case no shined total of .010" thick. Steel spacersmust be used as required to .010" thick. Steel spacersmust be used as required to .010" thick. Steel spacersmust be used as requir	Ref #	Part Number	Qty Description
between the covier and the machined surface on the cylinder which cane be from Joul**up to Jour**up to			Spacer, Steel (.010" thick) NOTE: Determine the gap between the cover and the machined surface on the cylinder which can be from .001"up to .007" in which case no shim gaskets will be required. Use of gasket must be limited to a combined total of .010" thick. Steel spacersmust be used
## Sasket, Shim (005/007 hick) NOTE: Determine the gap between the cover and the machined surface on the cylinder which can be from .001*up to .007" in which case no shim gaskets will be required. Use of gasket must be limited to a combined total of .010" thick. Steel spacersmust be used as req  ### Sasket will be required. Use of gasket must be limited to a combined total of .010" thick. Steel spacersmust be used as req and the machined surface on the cylinder which can be from .001*up to .007" in which case no shim gaskets will be required. Use of gasket must be limited to a combined total of .010" thick. Steel spacersmust be used as required to eliminat  #### Lockwasher, 5/16" (Use as required)  #### Lockwasher, 5/16" (Use as required)  #### Sasket will be Lockwasher, 5/16" (Use	81	31971	between the cover and the machined surface on the cylinder which can be from .001"up to .007" in which case no shim gaskets will be required. Use of gasket must be limited to a combined total of .010" thick. Steel spacersmust be used
and the machined surface on the cylinder which can be from .001"up to .007" in which case no shim gaskets will be required. Use of gasket must be limited to a combined total of .010" thick. Steel spacersmust be used as required to eliminat  84A 650679 Lockwasher, 5/16" (Use as required) 84 792028 Screw, 5/16-18 x 7/8" 85 650666 Washer, Lock 86 650594 Nut, Flynheel, 3/4-16 87 33037 Blower Housing 91 8274 Washer, Lock 92 650595 Screw, 5/16-24 x 3/8" 93 32039 Switch, Stop Washer, Flat 94 650800 Washer, Flat 95 650624 Screw, 5/16-24 x 9/16" 96 81958 Screw, 5/16-24 x 9/16" 97 31957 Breather Assy. 100 35350 Tube, Breather 101 650128 Screw, 10-24 x 1/2" 102 28558 Washer, Wave 103 31966 Bushing, Control lever 104 31984A Lever, Control 105 650597 Screw, 10-24 x 5/8" 107 33099 Spring 108 32042 Nipple, Exhaust pipe Nuffler 112 33038 Plug, Button (Use as required) 126 650513 Nut, Wing 128 650429 Screw, 10-32 x 5/8" (Use as required) 126 650513 Nut, Wing 128 650429 Screw, 10-32 x 5/8" (Use as require d) 128 650429 Screw, 5/16-18 x 5/8" (Use as require d)			* Gasket, Shim (.005/.007 thick) NOTE: Determine the gap between the cover and the machined surface on the cylinder which can be from .001"up to .007" in which case no shim gaskets will be required. Use of gasket must be limited to a combined total of .010" thick. Steel spacersmust be used
84 792028 85 650666 86 650694 Nut, Flywheel, 3/4-16 87 33037 Blower Housing 91 8274 92 650595 93 32039 94 650890 95 26073 96 650624 98 31958 99 31957 100 35350 101 650128 103 31966 Bushing, Control lever 104 31984A Lever, Control 105 650597 106 6506597 107 33099 108 32042 Nighel Alexandre 109 32043B 1115 27272 120 650399 121 30767 128 650671 128 650671 128 650671 128 650673 128 650671 128 650673 129 8 8 9 9 9 9 9 9 9 9 9 9 9 9 9 9 9 9 9	83	32577	and the machined surface on the cylinder which can be from .001"up to .007" in which case no shim gaskets will be required. Use of gasket must be limited to a combined total of .010" thick. Steel spacersmust be used as required to
126 650513 Nut, Wing 128 650713 Screw, 5/16-18 x 5/8" (Use as require d) 128 650429 Screw, 5/16-18 x 3/4" (Use as require d)	84 85 86 87 91 92 93 94 95 96 98 99 100 101 102 103 104 105 106 107 108 109 112 115 120 121	792028 650666 650594 33037 8274 650595 32039 650890 26073 650624 31958 31957 35350 650128 28558 31966 31984A 650597 650591 33099 32042 32043B 33038 27272 650399 30767	Screw, 5/16-18 x 7/8"  Washer, Lock  Nut, Flywheel, 3/4-16  Blower Housing  Washer, Lock  Screw, 5/16-24 x 3/8"  Switch, Stop  Washer, Shakeproof  Washer, Flat  Screw, 5/16-24 x 9/16"  * Gasket, Breather  Breather Assy.  Tube, Breather  Screw, 10-24 x 1/2"  Washer, Wave  Bushing, Control lever  Lever, Control  Screw, 10-24 x 5/8"  Screw, 10-24 x 2"  Spring  Nipple, Exhaust pipe  Muffler  Plug, Button (Use as required)  * Gasket, Air cleaner  Screw, 10-32 x 5/8"  Spacer, Air cleaner
	126 128	650513 650713 650429	Nut, Wing Screw, 5/16-18 x 5/8" (Use as require d) Screw, 5/16-18 x 3/4" (Use as require d)

Screw, 5/16-18 x 3/4" (Use as require d) WWW.mymowerparts.com

## For Discount Tecumseh Engine Parts Call 606-678-9623 or 606-561-4983 $\,$ Page 5 of 9 Engine Parts List #1

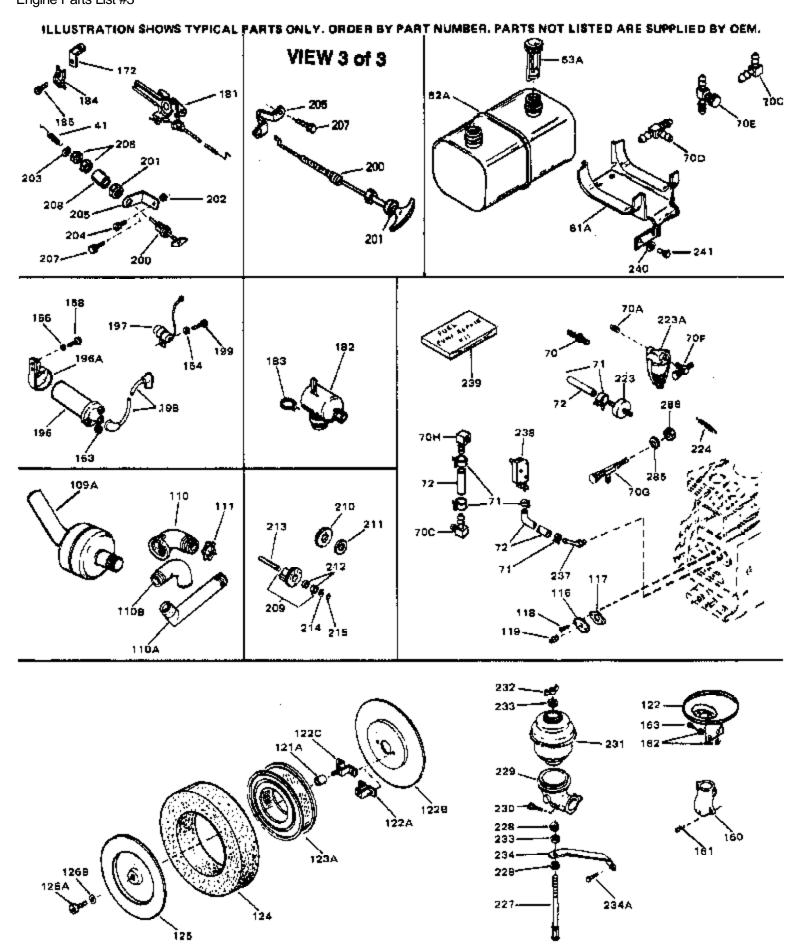
Ref #	Part Number	Qty	Description
128	792028	•	Screw, 5/16-18 x 7/8" (Use as require d)
141	26073		Washer, Flat (Use as required)
141A	8274		Lockwasher, Split (Use as required)
145	33263		* Gasket, Carburetor
146	650451		Screw, 1/4-20 x 1"
147	34061		Baffle, Air
	610908		Terminal, Female
	730201		Trigger Pin Kit (Use as required)
	610118		Cover, Spark plug (Use as required)
	31992		Spacer, Screen
	8345		Washer, 1/4 plain (Use as required)
	27070		Washer, Lock 1/4 E.T. (Use as require d)
	650675		Washer, Flat 1/4 (Use as required)
	27793		Clip, Conduit
	28942		Screw, 10-32 x 3/8"
	650713		Screw, 5/16-18 x 5/8"
	26073		Washer, Flat
	33776		Screen, Starter pulley
	31980		Pulley, Starter
	650680		Screw, 1/4-20 x 1-1/2"
	32046		Rope Assy., Starter (Use as required)
	650399		Screw, 10-32 x 5/8"
	610965		Solid State Stator Plate Ass'y.
	650661		Screw, 1/4-20 x 3/4"
	610408		Nut, Hex
	610750		Grommet, Lead wire
	610906		Solid State Magneto (Incl.151,173,265,266)(20 Amp)
	611000		Flywheel
	34346		Decal, Instruction
	34768		Decal, Name
	631021		Inlet Needle, Seat & Clip Assy.
301	631975		Carburetor (Incl. 145) (Refer to Division 5, Section A, page 150 for breakdown)
304	33237A		* Gasket Set (Incl. items marked *)



www.mymowerparts.com

## For Discount Tecumseh Engine Parts Call 606-678-9623 or 606-561-4983 $\,$ Page 7 of 9 Engine Parts List #2

Ref #	Part Number Qt	y Description
178	27070	Washer, Lock 1/4 E.T. (Use as require d)
178	650675	Washer, Flat 1/4 (Use as required)
180	650701	Screw, 8-18 x 7/16" (Use as required)
222	792028	Screw, 5/16-18 x 7/8" (Use w/32817 st r.motor)
222	650781	Screw,5/16-18 x 11/16"(Use w/33835 st r.motor)
235	34276	Plate, Cover (Use as required to cover regulator mounting hole in blower housing)
236	650736	Screw, 10-16 x 3/8" (Use as required)
252	730134	Rewind Starter Kit (Incl. 165, 166, 167, 168, 169 & 291) (Use as required)
253	33018	Harness Assy., Adapter (Use as requir ed)
257B	610824	Flat Connector (Female terminals) (As req.)
266	610750	Grommet, Lead wire
275	730198	Starter Switch Kit(Incl. 287-298) (As req.)



www.mymowerparts.com

## For Discount Tecumseh Engine Parts Call 606-678-9623 or 606-561-4983 $\,$ Page 9 of 9 Engine Parts List #3

Ref #	Part Number Q	y Description
41	31967	Spring, Governor
62A	31977	Fuel Tank (Incl. 63)
71	26460	Clamp, Fuel line (Use as required)
72	30705	Fuel Line (Braided) (16") (Use as req uired)
72	30962	Fuel Line (Braided) (32") (Use as req uired)
72	30965	Fuel Line (Braided) (48") (Use as req uired)
72	29774	Fuel Line (Braided) (8.25") (Use as r equired)
119	28534	Pipe Plug, 1/8-27 (Use as required)
119	9556	Plug, Pipe, 1/8-27 (Use as required)
122C	32907B	Bracket, Air cleaner
122B	34065	Bracket, Air cleaner
123A	32008	Element, Air cleaner
184	27793	Clip, Conduit
185	28942	Screw, 10-32 x 3/8"