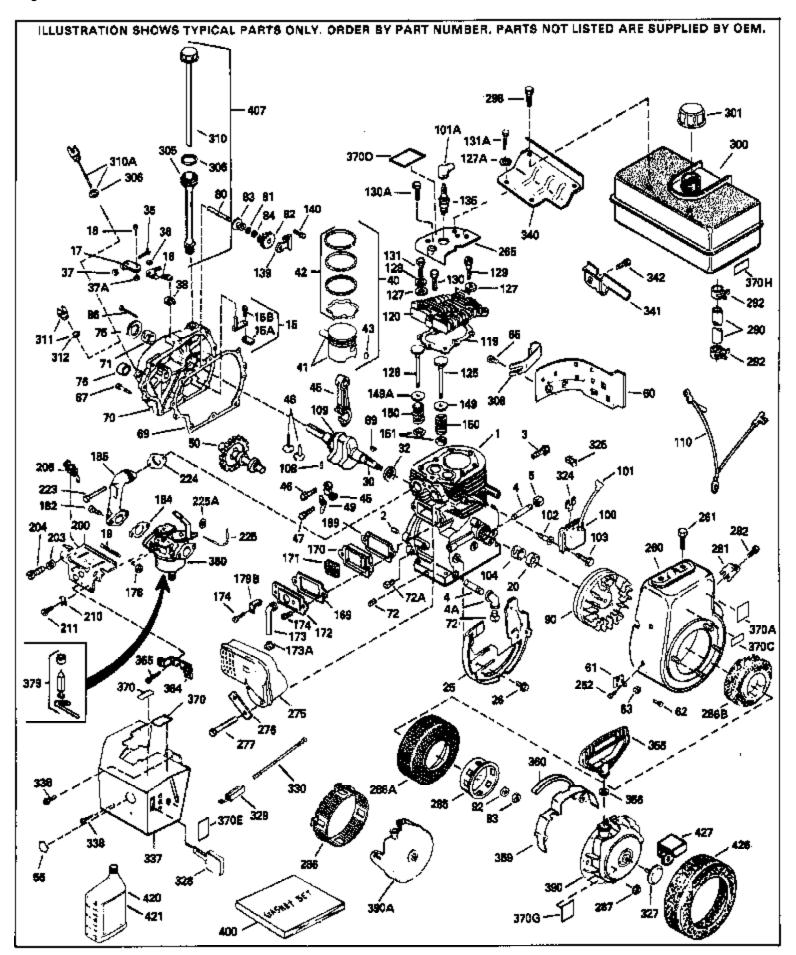
For Discount Tecumseh Engine Parts Call 606-678-9623 or 606-561-4983 HM80-155214F

Engine Parts List #1

Page 1 of 11



www.mymowerparts.com

| Pof # | Part Number Qty | Description |
|-------|-----------------|--|
| | | |
| | 34348B | Cylinder (Incl.2,20,72,72A) (3-1/8" B ore) |
| | 27652 | Pin, Dowel |
| | 30700 | Yoke, Governor |
| | 650494 | Screw, 6-40 x 5/16" |
| | 30699C | Rod Assy., Governor (Incl. 15A & 15B) |
| 16 | 33454 | Governor Lever Assy. |
| 17 | 29916 | Clamp, Governor lever |
| 18 | 650548 | Screw, 8-32 x 5/16" |
| | 32630 | Seal, Oil |
| | 35256A | Baffle, Blower housing |
| | 650561 | Screw, 1/4-20 x 5/8" |
| | 34044A | |
| | | Crankshaft (Incl. 108 & 109) |
| | 33628 | Washer, Thrust |
| | 29826 | Screw, 10-32 x 3/4" |
| | 29918 | Lockwasher, #8 E.T. |
| | 29216 | Nut & Lockwasher, 10-32 "Keps" |
| 37A | 30322 | Locknut, Hex "Keps", 8-32 |
| 38 | 29642 | Ring, Retaining |
| 40 | 34552 | Piston, Pin & Ring Set (Std.) (3-1/8") |
| | 34553 | Piston, Pin & Ring Set (.010" OS) |
| | 34554 | Piston, Pin & Ring Set (.020" OS) |
| | 34329A | Piston & Pin Ass'y.(Std)(Incl.43)(3-1 /8") |
| | 34330A | Piston & Pin Ass'y. (.010" OS)(Incl. 43) |
| | 34331A | |
| | | Piston & Pin Ass'y. (.020" OS)(Incl. 43) |
| | 34332 | Ring Set (Std.) (3-1/8" Bore) |
| | 34333 | Ring Set (.010" OS) |
| | 34334 | Ring Set (.020" OS) |
| | 27888 | Ring, Piston pin retaining |
| 45 | 32591C | Rod Assy., Connecting (Incl. 49) |
| 47 | 650662C | Bolt, Connecting rod (2 pieces) |
| 48 | 34034 | Lifter, Valve |
| | 34242 | Dipper, Oil |
| | 34143 | Camshaft (MCR) |
| | 33273A | Extension, Blower housing |
| | 650128 | Screw, 10-24 x 1/2" |
| | 35262 | * Gasket, Cylinder cover |
| | 33626B | |
| | | Cyl. Cover (Incl.71,74,75,80,175,176, 311,312) |
| | 27642 | Plug, Oil drain |
| | 33625 | Seal, Oil |
| | 31845 | Shaft, Mechanical governor |
| | 30590A | Washer, Flat |
| | 30591 | Gear Assy., Governor (Incl. 81) |
| 83 | 30588A | Spool, Governor |
| 84 | 29193 | Ring, Retaining |
| 86 | 650833 | Screw, 1/4-20 x 1-3/16" |
| 87 | 650832 | Screw, 1/4-20 x 1-11/16" |
| | 32589 | Key, Flywheel |
| | 650815 | Washer, Belleville |
| | 8116 | Nut, Hex (1/2-20) |
| | | |
| | 610118 | Cover, Spark plug (Use as required) |
| | 27276 | Cover, Spark plug |
| | 650489 | Screw, 1/4-20 x 5/8" |
| | 29783 | Pin, Crankshaft gear |
| | 33245 | Gear, Crankshaft |
| | 34041A | * Gasket, Head |
| 120 | 34030A | Head, Cylinder |
| | 27878A | Exhaust Valve (Std.) (Incl. 151) |
| | 27880A | Exhaust Valve (1/32" OS) (Incl. 151) |
| | | <u> </u> |

Exhaust Valve (1/32" OS) (Incl. 151) WWW.mymowerparts.com

| Ref # | Part Number (| Qty | Description |
|--------|---------------|-----|--|
| 126 | 34035 | | Intake Valve (Std.) (Incl. 151) |
| 126 | 34036 | | Intake Valve (1/32" OS) (Incl. 151) |
| 127A | 26073 | | Washer, Flat (Use as required) |
| 127A | 650570 | | Washer, Flat (Use as required) |
| | 650691 | | Washer (Use as req., but not w/6021A screw) |
| | 650690 | | Washer, Belleville |
| | 650727 | | Screw, 5/16-18 x 1-3/4" (Use as requi red) |
| | 6021A | | Screw, 5/16-18 x 1-1/2" (Use as required, but do notuse with |
| 100/ (| 002171 | | 650691 washer) |
| | | | , |
| | 650694A | | Screw, 5/16-18 x 2" (Use as required) |
| | 650713 | | Screw, 5/16-18 x 5/8" (Use as require d) |
| 131A | 792028 | | Screw, 5/16-18 x 7/8" (Use as require d) |
| 131 | 650802 | | Screw, 1/4-20 x 5/8" (Use as required) |
| 131 | 650737 | | Screw, 1/4-20 x 1/2" (Use as required) |
| 131 | 650738 | | Screw, 1/4-20 x 5/8" (Use as required) |
| 135 | 33636 | | Resistor Spark Plug (RJ17LM) |
| 139 | 33369 | | Bracket, Governor gear |
| | 650836 | | Screw, 10-24 x 1/2" |
| | 35862 | | Seal Assy., Intake valve |
| | 27882 | | Cap, Upper valve spring |
| | 27881 | | Spring, Valve |
| | 32581 | | Cap, Lower valve spring |
| | 27896A | | * Gasket, Breather cover |
| | 28423 | | Body, Breather |
| | 28424 | | Element, Breather |
| | 28425 | | Cover, Valve spring |
| | 35350 | | • • |
| | 650128 | | Tube, Breather |
| | | | Screw, 10-24 x 1/2" Screw, 10-24 x 5/8" |
| | 650597 | | Screw, 10-24 x 5/8" |
| | 29752 | | Nut & Lockwasher, 1/4-28 |
| | 30593 | | Clip, Primer line (Use as required) |
| | 30088A | | Screw, 1/4-28 x 1" |
| | 33263 | | * Gasket, Carburetor |
| | 34707 | | Pipe, Intake |
| | 610973 | | Terminal Assy. (Use as required) |
| | 650378 | | Screw, Torx T-30, 5/16-18 x 1-1/8 " |
| | 27915A | | * Gasket, Intake pipe |
| | 34833B | | Blower Housing (For electric starter) |
| | 650788 | | Screw, 5/16-18 x 3/4" (Use as require d) |
| | 650830 | | Screw, 5/16-18 x 1-3/16" |
| | 29747B | | Screw, 5/16-24 x 21/32" |
| | 33272B | | Cover, Cylinder head |
| | 33280A | | Muffler |
| | 35824 | | Muffler (Optional quiet muffler) |
| 276 | 31588 | | Plate, Muffler locking |
| 277A | 650696 | | Screw, 5/16-18x2-3/4" (Used with 276A) |
| 277 | 650729 | | Screw, 5/16-18 x 3-3/16" |
| 281 | 33013 | | Cover, Starter bubble |
| | 650760 | | Screw, 8-32 x 3/8" |
| | 33662 | | Hub & Screen Assy., Starter |
| | 29752 | | Nut & Lockwasher, 1/4-28 |
| | 29774 | | Fuel Line (Braided 8-1/4")(21 cm)(As req.) |
| | 30705 | | Fuel Line (Braided 16")(41 cm)(Use as req.) |
| | 30962 | | Fuel Line (Braided 32")(81 cm)(Use as req.) |
| | 26460 | | Clamp, Fuel line (Use as required) |
| | 650665 | | Screw, 1/4-15 x 7/8" |
| | 410144B | | Fuel Cap (White Plastic)(Std)(1-1/2" I.D.) |
| 301 | TIVITU | | 1 doi dap (************************************ |

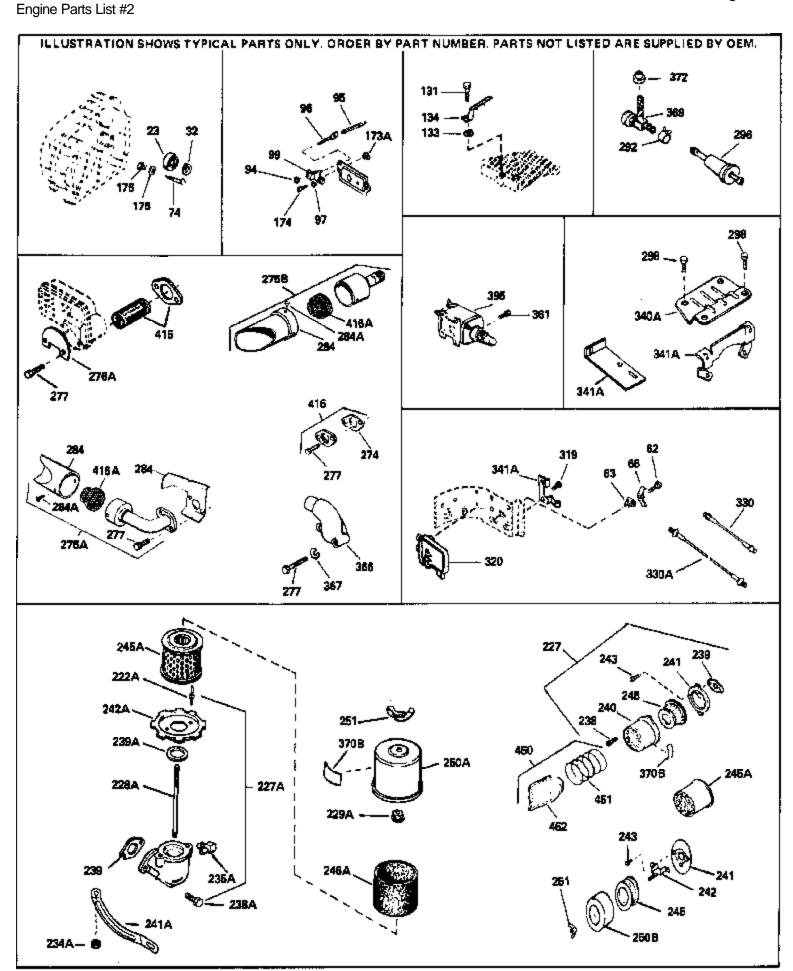
www.mymowerparts.com

| Ref # | Part Number | Qty [| Description |
|-------|-------------|-------|--|
| 301 | 33032 | | Fuel Cap (Red Plastic) (Spurt Resistant, Low Profile) (1-3/16" I.D.) |
| 301 | 34210 | | Fuel Cap (Red Plastic) (Spurt Resistant, High Profile) (1-3/16" I.D) |
| 301 | 35355 | F | Fuel Cap (Red plastic) (1-1/2" I.D.) |
| 306 | 29673 | | * Gasket, Oil fill |
| 310A | 35941 | [| Dipstick (Incl. 306) |
| 325 | 29443 | (| Clip, Fuel line (Use as required) |
| 325 | 34246 | (| Clip, Ground wire (Use as required) |
| | 34823 | | Bracket, Fuel tank mounting |
| | 30063 | | Screw, Torx T-30, 1/4-20 x 1/2" |
| | 34870 | | Decal, Instruction Can be used on HM80 with diecast starter. |
| | 34346 | | Decal, Instruction |
| | 34686 | | Decal, Name |
| | 631021 | | Inlet Needle, Seat & Clip Assy. |
| 380 | 632351 | | Carburetor (Incl. 184) (Refer to Division 5, Section A, page 188 for breakdown or Fiche18A-1, Grid F-5) |
| 390 | 590479 | | Rewind Starter (Refer to Division 5, Section C, page 30 for oreakdown or Fiche 18A-1, Grid G-5) |
| 400 | 33279G | (| Gasket Set (Incl. items marked*) |
| 408 | 35570 | | Screen Seal (Can be used on HM80 with stamped steel recoil starter) |
| 409 | 35569 | | Spacer (Can be used on HM80 with stamped steel recoil starter) |
| 410 | 730573 | | Debris Screen Kit (Incl. 360, 370B, 387, 411 &413) (Can be used on HM80 with stamped steel recoil starter) |
| 411 | 35568 | | Debris Screen (Can be used on HM80 with stamped steel recoil starter) |
| 413 | 650907 | | Screw, 5/16-18 x 1-5/8" (Can be used on HM80 with stamped steel recoil starter) |
| 420 | 730225 | (| SAE 30, 4-Cycle Engine Oil (Quart) |
| 421 | 730226 | | SAE 5W30, 4-Cycle Engine Oil (Quart) |
| 425 | 730572 | | Starter Muff Kit (Incl. 370J, 426 & 4 27) (Can be used on HM80 with die cast starter) |
| 429 | 650868 | | Screw, 8-18 \times 1-1/8" (3 Required) (Use as required) (Refer to Mechanics Handbook for installation instructions). |
| 430 | 611077 | | Alternator, Add on (Use as required) (Refer to Mechanics Handbook for installation instructions). |
| 431 | 590609 | á | Centering tube (Use with engines equipped with die cast aluminum starter)(Use as required) (Refer to Mechanics Handbook for installation instructions) |
| 431 | 590610 | | Centering tube (Use as required) (Refer to Mechanics Handbook for installation instructions). |
| 432 | 611078 | | A.C. Lighting Connector (Use as required) (Refer to Mechanics Handbook for installation instructions). |
| 432 | 611079 | | D.C. Charging Connector (Use as required) (Refer to Mechanics Handbook for installation instructions). |

For Discount Tecumseh Engine Parts Call 606-678-9623 or 606-561-4983 HM80-155214F Engine Parts List #1

| Ref # Part Number | Qty Description |
|-------------------|---|
| 433 590611 | Alternator Shaft (4.00") (Use with engines equipped with cast aluminum starter)(Use as required) (Refer to Mechanics Handbook for installation instructions). |
| 433 590636 | Alternator Shaft (Use with engines equipped with stamped steel starter)(Use as required) (Refer to Mechanics Handbook for installation instructions). |

For Discount Tecumseh Engine Parts Call 606-678-9623 or 606-561-4983 HM80-155214F Page 6 of 11



www.mymowerparts.com

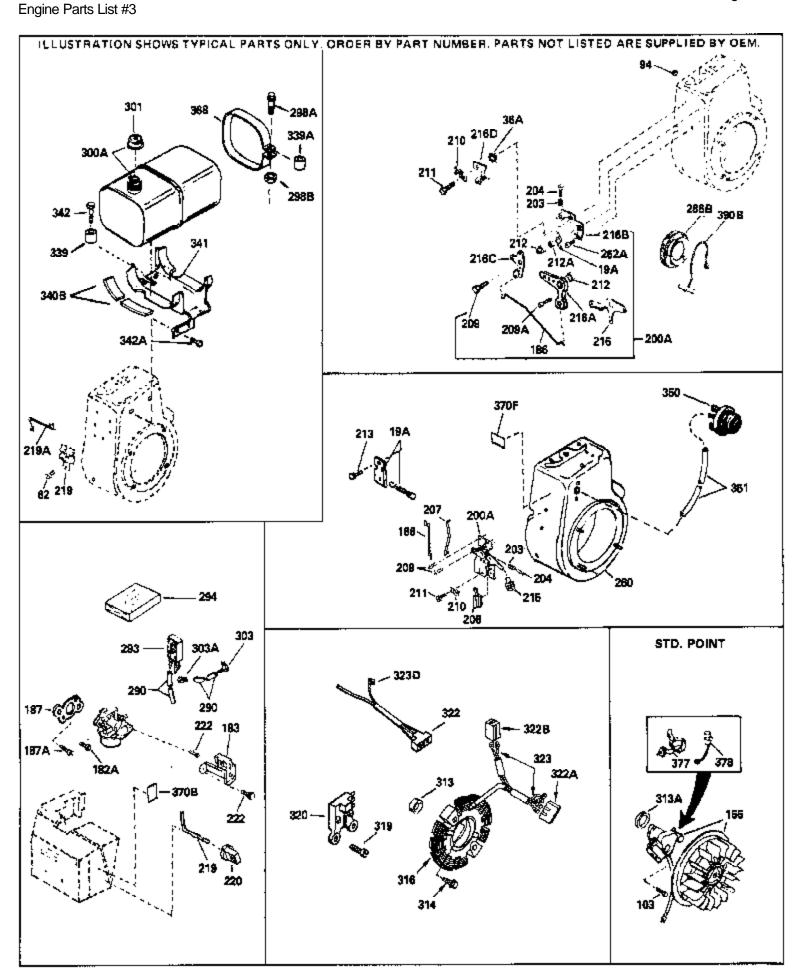
| | | Qty | Description |
|------|-----------|-----|--|
| 23 | 33627 | | Bearing, Ball |
| 32 | 33628 | | Washer, Thrust |
| 74 | 31855 | | Retainer, Bearing |
| 94 | 33450 | | Nut Lock, 10-32 |
| | 30886A | | Spring, Extension |
| | 30845A | | Bolt, Governor spring adjusting |
| 97 | 000 107 (| | Lockwasher, Heavy split, #10 (Buy loc ally) |
| | 32328 | | Bracket, Speed adjusting (Incl. 94) |
| | 650802 | | Screw, 1/4-20 x 5/8" (Use as required) |
| | | | |
| | 650737 | | Screw, 1/4-20 x 1/2" (Use as required) |
| | 650738 | | Screw, 1/4-20 x 5/8" (Use as required) |
| | 650890 | | Washer, Lock, 5/16" |
| | 30747 | | Clip, Spark plug shorting |
| | 650128 | | Screw, 10-24 x 1/2" |
| 174 | 650597 | | Screw, 10-24 x 5/8" |
| 175 | 650778 | | Lockwasher |
| 176 | 650580 | | Nut, Lock, 10-24 |
| 227 | 730127 | | Air Cleaner Ass'y. (Incl.238,239,240,241,243,245 & 370) |
| | | | (Use as required) |
| | | | , , |
| 227 | 730164 | | Air Cleaner Ass'y. (Incl. 238, 239, 240, 241, 243 & 245) (Use |
| | | | as required) |
| 2287 | 650824 | | Stud, 1/4-20 x 7.33 (Use as required) |
| | | | |
| ZZOA | 650851 | | Stud, 1/4-20 x 8.1 (Use as required) (Used with drilled thru |
| | | | elbow) |
| 239 | 27272A | | * Gasket, Air cleaner |
| | 27272A | | * Gasket, Air cleaner |
| | 33266 | | Bracket, Air cleaner |
| | 33267 | | Bracket, Air cleaner |
| | 28820 | | · |
| | | | Screw, 10-32 x 1/2" |
| | 33268 | | Element, Air cleaner |
| | 34700 | | Element, Air cleaner |
| | 33269A | | Cover, Air cleaner |
| | 650513 | | Nut, Wing, 1/2-20 |
| | 35865 | | Gasket, Exhaust (Use as required) |
| 275C | 35824 | | Muffler (Optional quiet muffler) |
| 275B | 391026 | | Muffler (Incl. 284, 284A & 416A) (This spark arresting muffler |
| | | | can be used on any model.) |
| 0774 | 650606 | | Carous E/16 19v2 2/4" (Lload with 2764.) |
| | 650696 | | Screw, 5/16-18x2-3/4" (Used with 276A) |
| | 650729 | | Screw, 5/16-18 x 3-3/16" |
| | 26460 | | Clamp, Fuel line (Use as required) |
| | 650665 | | Screw, 1/4-15 x 7/8" |
| | 29683 | | Fuel strainer & shut-off |
| 370B | 34387 | | Decal, Instruction Can be used on HM80 with stamped steel |
| | | | recoil starter. |
| 270 | 24970 | | Docal Instruction Can be used on HM90 with dispart starter |
| | 34870 | | Decal, Instruction Can be used on HM80 with diecast starter. |
| 395 | 33329D | | Starter Motor Kit (110-120 Volt) This 110-120 volt starter |
| | | | motor kit may have been added to this engine. It can be |
| | | | added only if cylinder hasdrilled and tapped starter mounting |
| | | | bosses and a ring gear flywheel. Refer to service number |
| | | | stamped on end cap of motor, or on decal for identification. |
| | | | Ref |
| 400 | 25570 | | Saroan Saal (Can be used on HMOO with atamned staal |
| 408 | 35570 | | Screen Seal (Can be used on HM80 with stamped steel |
| | | | recoil starter) |
| | | | |

www.mymowerparts.com

For Discount Tecumseh Engine Parts Call 606-678-9623 or 606-561-4983 HM80-155214F Engine Parts List #2

| | Part Number | Qty | Description |
|-----|------------------|-----|---|
| 409 | 35569 | | Spacer (Can be used on HM80 with stamped steel recoil starter) |
| 410 | 730573 | | Debris Screen Kit (Incl. 360, 370B, 387, 411 &413) (Can be used on HM80 with stamped steel recoil starter) |
| 411 | 35568 | | Debris Screen (Can be used on HM80 with stamped steel recoil starter) |
| 413 | 650907 | | Screw, 5/16-18 x 1-5/8" (Can be used on HM80 with stamped steel recoil starter) |
| | 730130 730572 | | Exh.Adapter Kit (Incl.274,277)(Use as req.) Starter Muff Kit (Incl. 370J, 426 & 427) (Can be used on HM80 with die cast starter) |
| 429 | 650868 | | Screw, 8-18 x 1-1/8" (3 Required) (Use as required) (Refer to Mechanics Handbook for installation instructions). |
| 430 | 611077 | | Alternator, Add on (Use as required) (Refer to Mechanics Handbook for installation instructions). |
| 431 | 590609 | | Centering tube (Use with engines equipped with die cast aluminum starter)(Use as required) (Refer to Mechanics Handbook for installation instructions) |
| 431 | 590610 | | Centering tube (Use as required) (Refer to Mechanics Handbook for installation instructions). |
| 432 | 611078 | | A.C. Lighting Connector (Use as required) (Refer to Mechanics Handbook for installation instructions). |
| 432 | 611079 | | D.C. Charging Connector (Use as required) (Refer to Mechanics Handbook for installation instructions). |
| 433 | 590611 | | Alternator Shaft (4.00") (Use with engines equipped with cast aluminum starter)(Use as required) (Refer to Mechanics Handbook for installation instructions). |
| 433 | 590636 | | Alternator Shaft (Use with engines equipped with stamped steel starter)(Use as required) (Refer to Mechanics Handbook for installation instructions). |

For Discount Tecumseh Engine Parts Call 606-678-9623 or 606-561-4983 HM80-155214F Page 9 of 11



www.mymowerparts.com

For Discount Tecumseh Engine Parts Call 606-678-9623 or 606-561-4983 HM80-155214F Page 10 of 11 Engine Parts List #3

| | D (N) | |
|-------|---------|--|
| | | ty Description |
| | 33450 | Nut Lock, 10-32 |
| | 650489 | Screw, 1/4-20 x 5/8" |
| 156 | 610842 | Magneto (Incl. 377 & 378) NOTE: The complete magneto is |
| | | not available as an assembly. The magneto number is shown |
| | | for reference purposes only. Order component parts |
| | | individually, as shown in parts list. (Refer to Division 5, |
| | | Section B, page 28 for breakdown or Fiche 18A-1, Grid G-1) |
| | 610973 | Terminal Assy. (Use as required) |
| 207 | 33878 | Link, Governor-to-throttle |
| 260 | 34833B | Blower Housing (For electric starter) |
| 275C | 35824 | Muffler (Optional quiet muffler) |
| 277A | 650696 | Screw, 5/16-18x2-3/4" (Used with 276A) |
| 286B | 33662 | Hub & Screen Assy., Starter |
| 290 | 29774 | Fuel Line (Braided 8-1/4")(21 cm)(As req.) |
| 290 | 30705 | Fuel Line (Braided 16")(41 cm)(Use as req.) |
| | 30962 | Fuel Line (Braided 32")(81 cm)(Use as req.) |
| | 650451 | Screw, 1/4-20 x 1" |
| | 650456 | Nut, Flange whiz lock, 1/4-20 |
| | 31977 | Fuel Tank |
| | 410144B | Fuel Cap (White Plastic)(Std)(1-1/2" I.D.) |
| | 33032 | Fuel Cap (Red Plastic) (Spurt Resistant, Low Profile) (1-3/16" |
| 301 | 33032 | I.D.) |
| | | , |
| 301 | 34210 | Fuel Cap (Red Plastic) (Spurt Resistant, High Profile) |
| | | (1-3/16" I.D) |
| 301 | 35355 | Fuel Cap (Red plastic) (1-1/2" I.D.) |
| | 33876 | Gasket, Stator |
| | 35038 | Spacer, Tank |
| | 34823 | Bracket, Fuel tank mounting |
| | 29212 | Screw, 1/4-28 x 7/16" |
| | 30063 | Screw, Torx T-30, 1/4-20 x 1/2" |
| | 31979 | Strap, Fuel tank |
| | 34870 | Decal, Instruction Can be used on HM80 with diecast starter. |
| | 34387 | Decal, Instruction Can be used on HM80 with stamped steel |
| 37 OD | 0-1007 | recoil starter. |
| 077 | 005.474 | |
| | 30547A | Contact Assy., Breaker |
| | 30548B | Condenser |
| 408 | 35570 | Screen Seal (Can be used on HM80 with stamped steel |
| | | recoil starter) |
| 409 | 35569 | Spacer (Can be used on HM80 with stamped steel recoil |
| | | starter) |
| 410 | 730573 | Debris Screen Kit (Incl. 360, 370B, 387, 411 &413) (Can be |
| 410 | 130313 | used on HM80 with stamped steel recoil starter) |
| | | , |
| 411 | 35568 | Debris Screen (Can be used on HM80 with stamped steel |
| | | recoil starter) |
| 413 | 650907 | Screw, 5/16-18 x 1-5/8" (Can be used on HM80 with |
| 710 | 000007 | stamped steel recoil starter) |
| | | , |
| 425 | 730572 | Starter Muff Kit (Incl. 370J, 426 & 427) (Can be used on |
| | | HM80 with die cast starter) |
| 429 | 650868 | Screw, 8-18 x 1-1/8" (3 Required) (Use as required) (Refer to |
| 723 | | Mechanics Handbook for installation instructions). |
| | | , |
| 430 | 611077 | Alternator, Add on (Use as required) (Refer to Mechanics |
| | | Handbook for installation instructions). |
| | | 4 |

www.mymowerparts.com

For Discount Tecumseh Engine Parts Call 606-678-9623 or 606-561-4983 HM80-155214F Engine Parts List #3

| Ref # | Part Number | Qty Description |
|-------|-------------|---|
| 431 | 590609 | Centering tube (Use with engines equipped with die cast aluminum starter)(Use as required) (Refer to Mechanics Handbook for installation instructions) |
| 431 | 590610 | Centering tube (Use as required) (Refer to Mechanics Handbook for installation instructions). |
| 432 | 611078 | A.C. Lighting Connector (Use as required) (Refer to Mechanics Handbook for installation instructions). |
| 432 | 611079 | D.C. Charging Connector (Use as required) (Refer to Mechanics Handbook for installation instructions). |
| 433 | 590611 | Alternator Shaft (4.00") (Use with engines equipped with cast aluminum starter)(Use as required) (Refer to Mechanics Handbook for installation instructions). |
| 433 | 590636 | Alternator Shaft (Use with engines equipped with stamped steel starter)(Use as required) (Refer to Mechanics Handbook for installation instructions). |