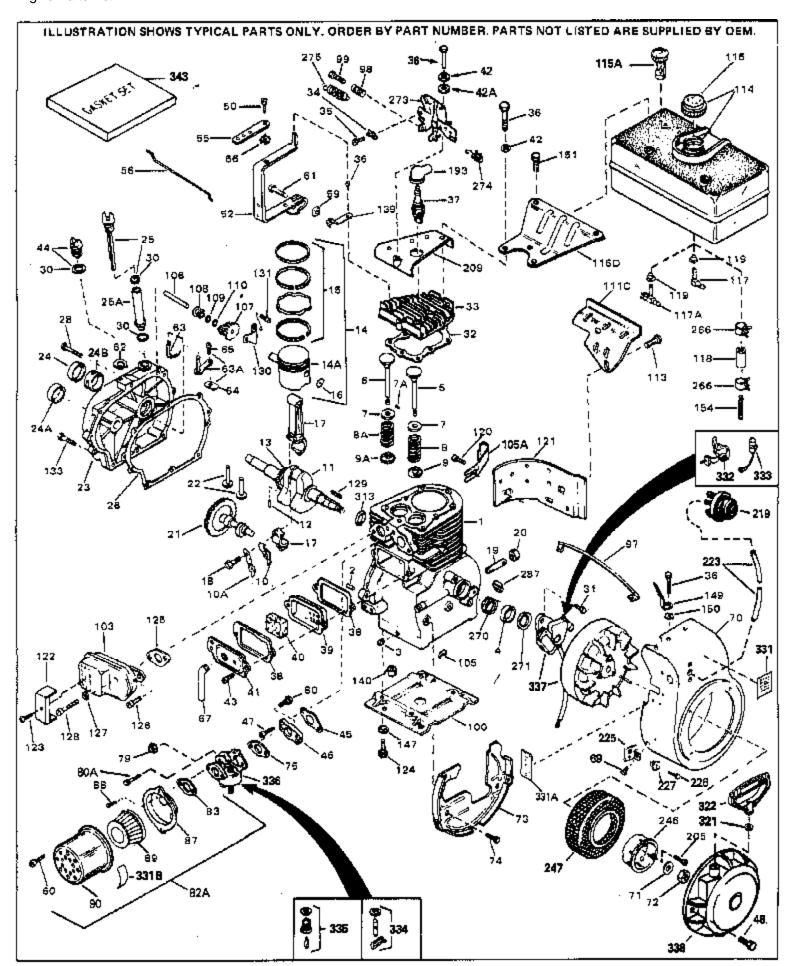
For Discount Tecumseh Engine Parts Call 606-678-9623 or 606-561-4983 Page 1 of 8

Engine Parts List #1



www.mymowerparts.com

	Part Number Qty		
	32586C	Cylinder (Incl. 2, 3, 4 & 76) (2-3/4" Bore)	
	27652	Pin, Dowel	
	27642 32630	Plug, Oil drain Seal, Oil	
	32783	Intake Valve (Std.) (Incl. 9)	
	32784	Intake Valve (3ld.) (Ind. 9) Intake Valve (1/32" OS) (Incl. 9)	
	27878A	Exhaust Valve (Std.) (Incl. 9)	
	27880A	Exhaust Valve (1/32" OS) (Incl. 9)	
	20810	Pin, Valve spring retainer (Use as re quired)	
	27882	Cap, Upper valve spring	
8A	27881	Spring, Valve	
8	27881	Spring, Valve	
	32581	Cap, Lower valve spring	
	32581	Cap, Lower valve spring	
10A	32590	Plate, Lock & Oil dipper (This plate may be replaced by	
		34242 oil dipper but 650662C screw must be used.)	
10	34242	Dipper, Oil	
	32680A	Crankshaft (Incl. 12 & 13)	
	29783	Crankshaft Gear Pin (Early production)	
13	27884	Gear, Crankshaft (Used in early production) This gear is	
		servicable onlywhen it is pinned to the crankshaft.	
14A	32592B	Piston & Pin Ass'y. (Std.)(2-3/4")(In cl.16)	
	32593B	Piston & Pin Ass'y. (.010" OS) (Incl. 16)	
	32594B	Piston & Pin Ass'y. (.020" OS) (Incl. 16)	
	34517	Piston, Pin & Ring Set (Std.) (2-3/4" Bore)	
	34518	Piston, Pin & Ring Set (.010" OS)	
	34519	Piston, Pin & Ring Set (.020" OS)	
	32595	Ring Set (Std.) (2-3/4" Bore)	
	32596	Ring Set (.010" OS)	
	32597	Ring Set (.020" OS)	
	27888 32501C	Ring, Piston pin retaining	
	32591C 650662C	Rod Assy., Connecting (Incl. 10 & 18) Screw, Connecting rod (2 each)	
	30968	Nipple, Oil drain	
	30969	Cap, Oil drain	
	32115	Camshaft (MCR)	
	34034	Lifter, Valve	
	31303B	Cover, Cylinder (Incl. 24, 106 & 279)	
	31546	Bushing, Crankshaft (Use as required)	
	28427	Seal, Oil	
	34011A	Dipstick, Oil (Incl. 30)	
	33893A	Tube, Oil filler	
	30684	* Gasket, Cylinder cover	
	650488	Screw, 1/4-20 x 1-1/4"	
	33590	"O" Ring	
	650489 32631 A	Screw, 1/4-20 x 5/8" * Gasket, Cylinder head	
	32631A 30938A	* Gasket, Cylinder head Head, Cylinder	
	27793	Clip, Conduit (Use as required)	
	28942	Screw, 10-32 x 3/8" (Use as required)	
	650697A	Screw, 5/16-18 x 2-1/2" (Use as required)	
	650695A	Screw, 5/16-18 x 2-1/4" (Use as required)	
	650694A	Screw, 5/16-18 x 2" (Use as required)	
	33636	Resistor Spark Plug (RJ-8C)	
	34251	Resistor Spark Plug	
	27896A	* Gasket, Breather cover	
39 28423 Body, Breather			
	www.mymow	erparts.com	

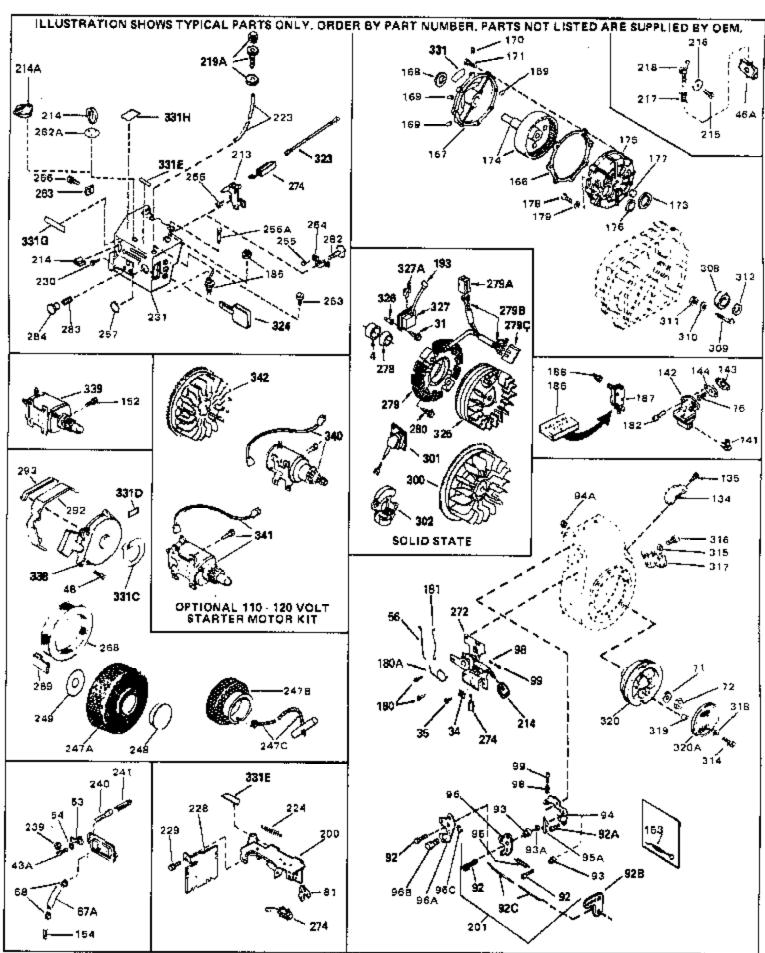
Ref # Part Number	Qty Description
40 28424	Element, Breather
41 28425	Cover, Valve spring
42A 650690	Washer, Belleville (Use as required)
42 26073	Washer (Use as required)
42 650691	Washer, Flat (Use as required)
43 650128	Screw, 10-24 x 1/2"
45 27915A	* Gasket, Intake
46 34712	Flange Carburetor
47 30196	Screw, 5/16-18 x 3/4"
48 29716	Screw, 1/4-28 x 7/16"
50 650548	Screw, 8-32 x 5/16"
52 33454	Lever Assy., Governor
56 34662	Link, Throttle
59 29216	Nut, Lock, 10-32
61 29826	Screw, 10-32 x 3/4"
62 29642	Ring, Retaining
63 30699B	Governor Rod Ass'y. (This one-piece governor rodis no longer
	used. It is replaced by 30699C ass'y.,Ref. no. 63A)
63A 30699C	Rod Assy., Governor (Incl. 64 & 65)
64 30700	Yoke, Governor
65 650494	Screw, 6-40 x 5/16"
66 29918	Lockwasher, #8 E.T.
67 35350	Tube, Breather
69 29747B	Screw, 5/16-24 x 21/32"
70 32158E	Blower Housing (For elec.star.)(Incl. 134,135)
71 650815	Washer, Belleville
72 8116	Nut, Hex
73 29536	Blower Housing Baffle (without electric starter knock-out)
70 20000	(Use as required)
TO 050504	· ,
73 35256A	Blower Housing Baffle (with electric starter knock-out) (Use
	as required) (Point Ignition)
74 650561	Screw, 1/4-20 x 5/8"
75 31688A	* Gasket, Carburetor
80A 650517	Screw, 1/4-20 x 27/32"
82A 730164	Air Cleaner Ass'y. (Incl. 60, 83, 87, 88, 89, 90A & 331B)
	(Use as required)
97 34240	Ground Wire
98 31342	
	Spring, Compression
99 650549 100 29538	Screw, 5-40 x 7/16"
	Base, Engine mounting
103 32401	Muffler
106 31845	Shaft, Mechanical governor
107 30591	Gear Assy., Governor (Incl. 109)
108 30588A	Spool, Governor
109 30590A	Washer, Flat
110 29193	Ring, Retaining
111C 34158	Bracket, Fuel tank
113 650561	Screw, 1/4-20 x 5/8"
114 34186A	Fuel Tank (Incl. 115 & 266) NOTE: These tanks were built
	with different size fuel inlet openings. Tanks with the 1-3/16"
	I.D. opening use fuel cap 33032 or 34210. Tanks with the
	1-1/2" I.D. opening use fuel cap 35355 or 35650.
115 410144B	Fuel Cap (White Plastic)(Std)(As required)
115 33032	Fuel Cap (Charcoal Plastic) (Spurt resistant, Low profile)
	(Use as required)

www.mymowerparts.com

	Part Number Qty	
115	34210	Fuel Cap (Red Plastic) (Spurt resistant, High profile) (Use as
		required)
115	35355	Fuel Cap (Use as required)
	34159	Plate, Fuel tank mounting
	32961	Valve, Shut-off
	29774	
		Fuel Line (Braided 8-1/4" 21 cm) (Use as req.)
	30705	Fuel Line (Braided 16") (41 cm) (Use as req.)
	30962	Fuel Line (Braided 32") (81 cm) (Use as req.)
	650128	Screw, 10-24 x 1/2" (Use as required)
	30622A	Extension, Blower housing
	34174	Deflector, Exhaust
	650665	Screw, 1/4-15 x 7/8"
	650542	Screw, 5/16-18 x 3/4"
	27930A	Gasket, Exhaust
	30196	Screw, 5/16-18 x 3/4"
	26073	Washer (Use as required)
128	650694A	Screw, 5/16-18 x 2" (Use as required)
129	32589	Key, Flywheel
130	31843A	Bracket, Governor gear
131	650836	Screw, 10-24 x 1/2"
133	650493	Screw, 1/4-20 x 1-3/4"
149	30747	Clip, Shorting
	650665	Screw, 1/4-15 x 7/8"
	610118	Cover, Spark plug (Use as required)
	650561	Screw, 1/4-20 x 5/8" (Use as required)
	30939A	Cover, Cylinder head
	32180C	Line, Primer
	34126	Bracket, Grommet mounting
	650760	Screw, 8-32 x 3/8"
	28545	Grommet
	32125	Cup, Starter
	590417	Screen, Starter cup
	26460	Clamp, Fuel line
	31461	•
		Bushing, Crankshaft (Use as required) Gasket, Stator
	33876	,
	610973	Terminal Ass'y. (As req. on late prod uction)
	27275	Clip, Hi-tension wire (Use as require d)
	34246	Clip, Ground wire (Use as required)
	34346	Decal, Instruction
	30547A	Contact Assy., Breaker
	30548B	Condenser
	631021	Inlet Needle, Seat & Clip Assy.
336	631920	Carburetor (Incl. 75) (Refer to Division 5, Section A, page 138
		for breakdown)
337	610694A	Magneto (w/ring gear for 110 volt sta rter) NOTE: The complete magneto is not available as an assembly. The magneto number is shown for reference purposes only. Order component parts individually, as show in parts list.
		(Refer to Division 5, Section B, page 24 for breakdown)
338	590473	Rewind Starter (Refer to Division 5, Section C, page 29 for breakdown)
343	33239A	Gasket Set (Incl. items marked*)

For Discount Tecumseh Engine Parts Call 606-678-9623 or 606-561-4983
Page 5 of 8

Engine Parts List #2

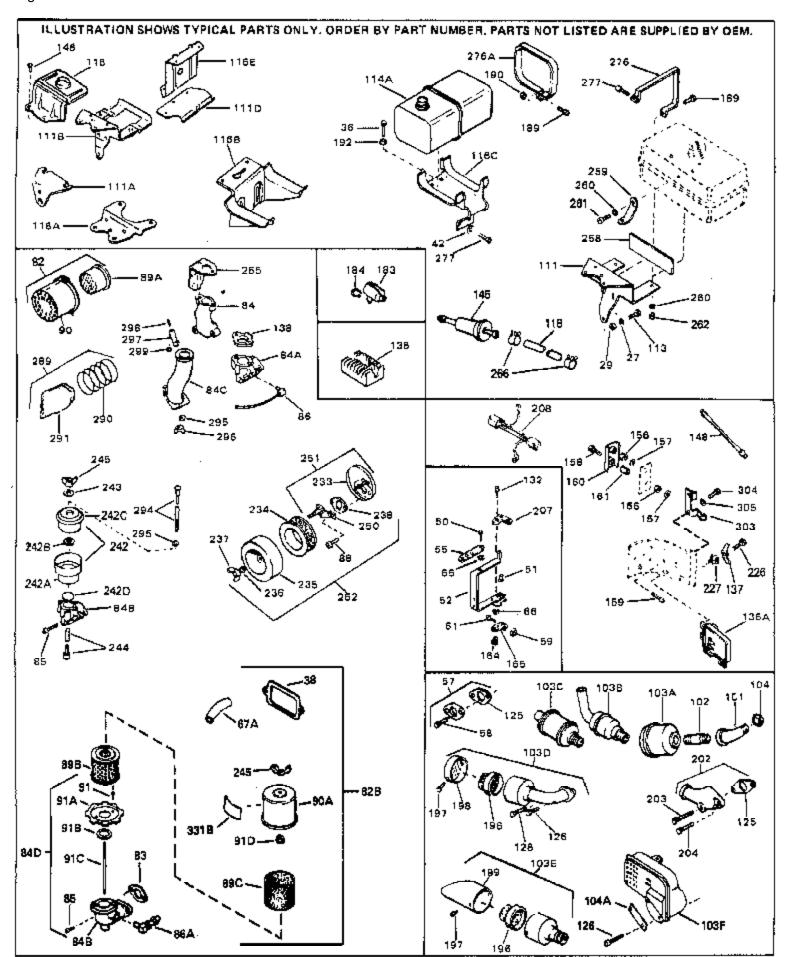


www.mymowerparts.com

Rof #	Part Number C	Qty	Description
	650489	жıy	Screw, 1/4-20 x 5/8"
	27793		Clip, Conduit (Use as required)
	28942		Screw, 10-32 x 3/8" (Use as required)
	650128		Screw, 10-32 x 3/6 (Ose as required) Screw, 10-24 x 1/2"
	29716		•
			Screw, 1/4-28 x 7/16"
	34662 650845		Link, Throttle
	650815		Washer, Belleville
	8116		Nut, Hex
	31342		Spring, Compression
	650549		Screw, 5-40 x 7/16"
	33013		Cover, Bubble
	650760		Screw, 8-32 x 3/8"
	650821		Screw, 10-32 x 1/2"
	34663		Spring, Speed control
	34661		Link, Governor
	610118		Cover, Spark plug (Use as required)
	35438		Knob, Control
	570629A		Primer Assy.
	32180C		Line, Primer
	650257		Screw, 8-32 x 5/16"
	34672		Cover, Carburetor
	32398		Bracket, Choke
	28820		Screw, 10-32 x 1/2"
	650765		Screw, 10-32 x 1/2"
	650760		Screw, 8-32 x 3/8"
	650764		Nut, "U" Type (Use as required)
	34664		Control Bracket (Incl. 98, 99, 180A & 274)
	610973		Terminal Ass'y. (As req. on late prod uction)
292	31680		Guard, Starter
	32576		Seal, Snow guard
	34414		Decal, Warning
331G	34416		Decal, Choke
331G	34418		Decal, Choke
331E	34417		Decal, Primer
338	590473		Rewind Starter (Refer to Division 5, Section C, page 29 for
			breakdown)
340	33328D		Starter Motor Kit (110-120 Volt) This 110-120 volt starter motor kit may have been added to this engine. It can be added only if cylinder hasdrilled and tapped starter mounting bosses and a ring gear flywheel (see#342). Refer to service number stamped on end cap of motor, or on decal, for identifica
342	30811A		Flywheel (Ring gear flywheel requiredon engines using 110-120 volt starter kits listed above)
342	611042		Flywheel (Used on Type letters H and above) (Std. Point ignition) (Ring gear flywheel required on engines using 110-120 volt starter kits listed above)
342	611085		Flywheel (Minimum ring gear flywheel required on engines using 110-120 volt starter kits listed above) (Use withSolid State ignition)

For Discount Tecumseh Engine Parts Call 606-678-9623 or 606-561-4983
Page 7 of 8

Engine Parts List #3



www.mymowerparts.com

For Discount Tecumseh Engine Parts Call 606-678-9623 or 606-561-4983 $_{\rm Page~8~of~8}$ Engine Parts List #3

Ref #	Part Number	Qty D	Description
27 36 36 36 38 42 42 50 51	27513 650697A 650695A 650694A 27896A 26073 650691 650548 30319 33454	S S S * W S R	Cockwasher, 1/4" (Use as required) Screw, 5/16-18 x 2-1/2" (Use as requi red) Screw, 5/16-18 x 2-1/4" (Use as requi red) Screw, 5/16-18 x 2" (Use as required) Gasket, Breather cover Vasher (Use as required) Vasher, Flat (Use as required) Screw, 8-32 x 5/16" Rivet, Split (Used in early production) Lever Assy., Governor
58 59 61 66	730130 30196 29216 29826 29918 730561	S N S L A	Exh.Adap.Kit (Incl. 58 & 125) (Use as req.) Screw, 5/16-18 x 3/4" (Use as require d) Sut, Lock, 10-32 Screw, 10-32 x 3/4" Cockwasher, #8 E.T. Air cleaner kit (Incl. 38, 67A, 83, 84B, 85,89B, 89C, 90A, 91, 11A, 91B, 91C, 91D, 245 & 331B) (Use only on engines with an externally vented fully adjustable carburetor)
	730127 34819	3: A in	Air Cleaner Ass'y. (Incl. 60, 83, 87, 88, 89A, 90, 238 & 31B) (Use as required) Air Cleaner Elbow (Incl. 84B, 86A, 91, 91A, 91B & 91C) (Use n 730561 assembly only) NOTE: 130010 thru 10C & 11 used in early production only.
113 118 118 118 125 126 128 132 148 148 164 165 202 203 204 226	391026 650561 29774 30705 30962 27930A 30196 650694A 650548 34067 34069 30322 29916 31288 650697A 6021A 650760 28545 26460	S F F F G S S S S S S C E S S S S G	Opt. Spark Arrest Muffler (Incl.196,1 97,199) Gorew, 1/4-20 x 5/8" Fuel Line (Braided 8-1/4" 21 cm) (Use as req.) Fuel Line (Braided 16") (41 cm) (Use as req.) Fuel Line (Braided 32") (81 cm) (Use as req.) Gasket, Exhaust Gorew, 5/16-18 x 3/4" Gorew, 5/16-18 x 2" (Use as required) Gorew, 8-32 x 5/16" (Early production) Vire Assy., Alternator adapter (4-1/4") Vire Assy., Alternator adapter (6-3/4") Jut & Lockwasher (Early Prod. Only) Clamp, Governor lever (Early Prod. On ly) Exh. Adaptor Kit (Incl.125,203,204) (As req.) Gorew, 5/16-18 x 2-1/2" (Use as required) Gorew, 5/16-18 x 1-1/2" (Use as required) Gorew, 8-32 x 3/8" Grommet Clamp, Fuel line