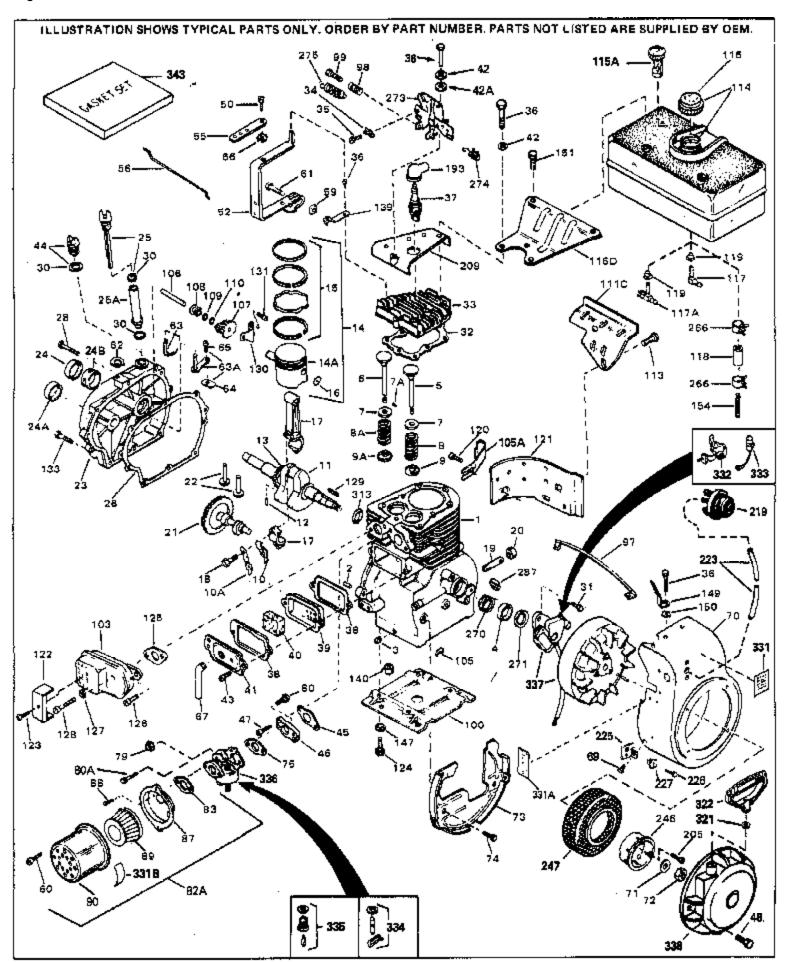
For Discount Tecumseh Engine Parts Call 606-678-9623 or 606-561-4983

Page 1 of 8

Engine Parts List #1



www.mymowerparts.com

		Qty	Description  Odinder (Incl. 2, 2, 4, 8, 76) (2, 2/4" Pere)
	32586C		Cylinder (Incl. 2, 3, 4 & 76) (2-3/4" Bore)
	27652		Pin, Dowel
	27642 32630		Plug, Oil drain Seal, Oil
			· ·
	32783		Intake Valve (Std.) (Incl. 9)
	32784		Intake Valve (1/32" OS) (Incl. 9)
	27878A 27880A		Exhaust Valve (Std.) (Incl. 9)
	20810		Exhaust Valve (1/32" OS) (Incl. 9) Pin, Valve spring retainer (Use as re quired)
	27882		Cap, Upper valve spring
	27881		Spring, Valve
	27881		Spring, Valve
	32581		Cap, Lower valve spring
	32581		Cap, Lower valve spring
	34242		Dipper, Oil
	32590		Plate, Lock & Oil dipper (This plate may be replaced by
10/1	02000		34242 oil dipper but 650662C screw must be used.)
11	34893		Crankshaft (Incl. 12 & 13)
12	29783		Crankshaft Gear Pin (Early production)
13	27884		Gear, Crankshaft (Used in early production) This gear is
			servicable onlywhen it is pinned to the crankshaft.
	32592B		Piston & Pin Ass'y. (Std.)(2-3/4")(In cl.16)
	32593B		Piston & Pin Ass'y. (.010" OS) (Incl. 16)
	32594B		Piston & Pin Ass'y. (.020" OS) (Incl. 16)
	34517		Piston, Pin & Ring Set (Std.) (2-3/4" Bore)
	34518		Piston, Pin & Ring Set (.010" OS)
	34519		Piston, Pin & Ring Set (.020" OS)
	32595		Ring Set (Std.) (2-3/4" Bore)
	32596		Ring Set (.010" OS)
	32597 27888		Ring Set (.020" OS) Ring, Piston pin retaining
	32591C		Rod Assy., Connecting (Incl. 10 & 18)
	650662C		Screw, Connecting rod (2 each)
	32115		Camshaft (MCR)
	34034		Lifter, Valve
	31303B		Cover, Cylinder (Incl. 24, 106 & 279)
	31546		Bushing, Crankshaft (Use as required)
	28427		Seal, Oil
	33893A		Tube, Oil filler
	34011A		Dipstick, Oil (Incl. 30)
	30684		* Gasket, Cylinder cover
28	650488		Screw, 1/4-20 x 1-1/4"
	33590		"O" Ring
	650489		Screw, 1/4-20 x 5/8"
	32631A		* Gasket, Cylinder head
	30938A		Head, Cylinder
	27793		Clip, Conduit (Use as required)
	28942		Screw, 10-32 x 3/8" (Use as required)
	650697A		Screw, 5/16-18 x 2-1/2" (Use as requi red)
	650695A		Screw, 5/16-18 x 2-1/4" (Use as required)
	650694A		Screw, 5/16-18 x 2" (Use as required)
	33636 34351		Resistor Spark Plug (RJ-8C)
	34251 27896A		Resistor Spark Plug * Gasket, Breather cover
	28423		Body, Breather
	28424		Element, Breather
	28425		Cover, Valve spring
71	www.mymo	W	

Ref # Part N	Number Qty	Description
Ref # Part N 42A 65069 42 26073 42 65069 43 65012 45 27915 46 34712 47 30196 48 29716 50 65054 52 32326 55 30205 56 32327 59 29216	90 3 91 28 5A 2 6 6 6 48 6A	Washer, Belleville (Use as required) Washer (Use as required) Washer, Flat (Use as required) Screw, 10-24 x 1/2" * Gasket, Intake Flange Carburetor Screw, 5/16-18 x 3/4" Screw, 1/4-28 x 7/16" Screw, 8-32 x 5/16" Lever, Governor (New lever does not need 1 of 51,66,132,164,165,207) Bracket, Adjusting Link, Throttle
60 65015 61 29826 62 29642 63A 30699 63 30699	52 6 2 9C 9B	Nut, Lock, 10-32 Screw, 8-32 x 3/8" Screw, 10-32 x 3/4" Ring, Retaining Rod Assy., Governor (Incl. 64 & 65) Governor Rod Ass'y. (This one-piece governor rodis no longer used. It is replaced by 30699C ass'y.,Ref. no. 63A)
64 30700 65 65049 66 29918 67 35350 69 29747 70 32158 71 65081 72 8116 73 29536	94 8 0 7B 8E 15	Yoke, Governor Screw, 6-40 x 5/16" Lockwasher, #8 E.T. Tube, Breather Screw, 5/16-24 x 21/32" Blower Housing (For elec.star.)(Incl. 134,135) Washer, Belleville Nut, Hex Blower Housing Baffle (without electric starter knock-out) (Use as required)
73 35256		Blower Housing Baffle (with electric starter knock-out) (Use as required) (Point Ignition)
74 65056 75 31688 80A 65051 82A 73016	3A 17 54	Screw, 1/4-20 x 5/8"  * Gasket, Carburetor Screw, 1/4-20 x 27/32" Air Cleaner Ass'y. (Incl. 60, 83, 87, 88, 89, 90A & 331B) (Use as required)
83 27272 87 31691		* Gasket, Air cleaner Bracket, Air cleaner NOTE: 130010 thru 10C & 11 used in early production only.
88 28820 89 30727 90 31715 100 29538 103 32401 106 31845 107 30591 108 30588 109 30590 110 29193 111C 34158 113 65056	7 5 8 8 8 8 8 9 9 9 9 9 9 9	Screw, 10-32 x 1/2" Element, Air cleaner Body, Air cleaner Base, Engine mounting Muffler Shaft, Mechanical governor Gear Assy., Governor (Incl. 109) Spool, Governor Washer, Flat Ring, Retaining Bracket, Fuel tank Screw, 1/4-20 x 5/8"

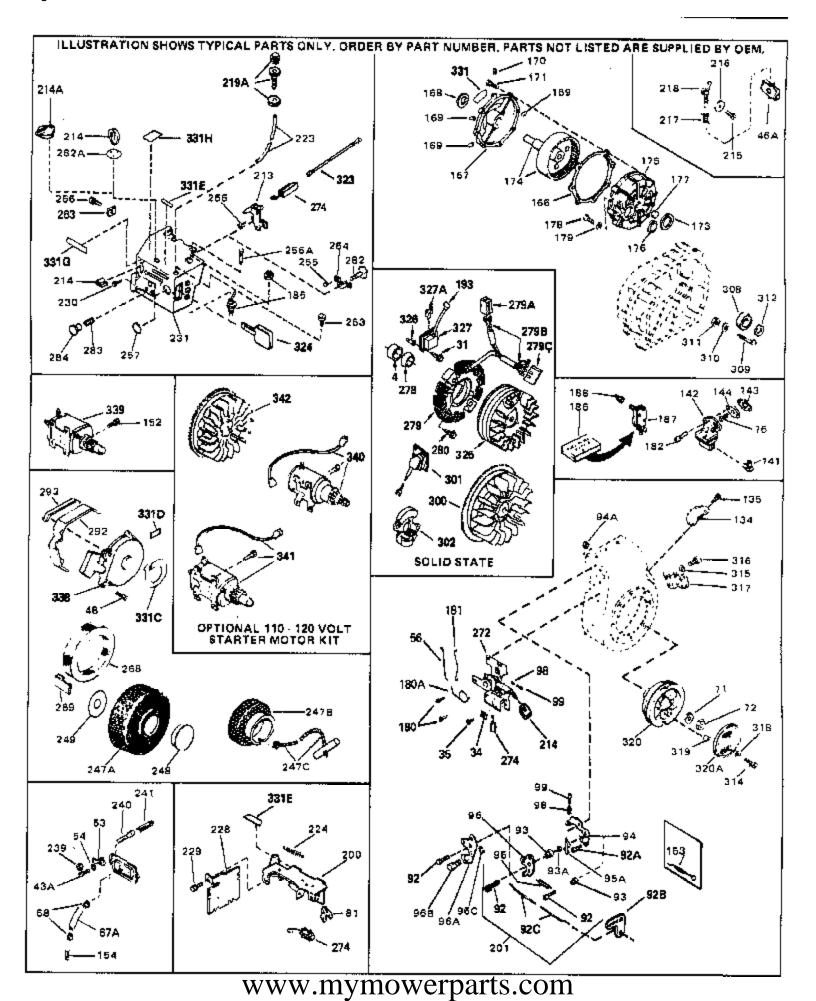
## www.mymowerparts.com

Ref #	Part Number Qt	y Description
	34186A	Fuel Tank (Incl. 115 & 266) NOTE: These tanks were built with different size fuel inlet openings. Tanks with the 1-3/16" I.D. opening use fuel cap 33032 or 34210. Tanks with the 1-1/2" I.D. opening use fuel cap 35355 or 35650.
	410144B 33032	Fuel Cap (White Plastic)(Std)(As requ ired) Fuel Cap (Charcoal Plastic) (Spurt resistant, Low profile) (Use as required)
115	34210	Fuel Cap (Red Plastic) (Spurt resistant, High profile) (Use as required)
116D 118 118 118 120 121 124 125 126 127 128 129 130 131 133 149 150 151 193 205 209 246 247 266 270 271 274 275 287 331A 332 333 334 336	35355 34159 29774 30705 30962 650128 30622A 650542 27930A 30196 26073 650694A 32589 31843A 650836 650493 30747 650890 650665 610118 650561 30939A 32125 35009 26460 31461 33876 610973 34043 27275 34246 34346 30547A 30548B 631021 631453	Fuel Cap (Use as required) Plate, Fuel tank mounting Fuel Line (Braided 8-1/4" 21 cm) (Use as req.) Fuel Line (Braided 32") (81 cm) (Use as req.) Fuel Line (Braided 32") (81 cm) (Use as req.) Fuel Line (Braided 32") (81 cm) (Use as req.) Screw, 10-24 x 1/2" (Use as required) Extension, Blower housing Screw, 5/16-18 x 3/4" Gasket, Exhaust Screw, 5/16-18 x 3/4" Washer (Use as required) Screw, 5/16-18 x 2" (Use as required) Key, Flywheel Bracket, Governor gear Screw, 10-24 x 1/2" Screw, 1/4-20 x 1-3/4" Clip, Shorting Lockwasher Screw, 1/4-15 x 7/8" Cover, Spark plug (Use as required) Screw, 1/4-20 x 5/8" (Use as required) Screw, 1/4-20 x 5/8" (Use as required) Cup, Starter Screen, Starter cup Clamp, Fuel line Bushing, Crankshaft (Use as required) Gasket, Stator Terminal Ass'y. (As req. on late prod uction) Spring, Control lever Clip, Hi-tension wire (Use as required) Decal, Instruction Contact Assy., Breaker Condenser Inlet Needle, Seat & Clip Assy. Carburetor (Incl. 75) (Refer to Division 5, Section A, page 100 for breakdown) Magneto NOTE: The complete magneto is not available as an assembly. The magneto number is shown for reference
		purposes only. Order component parts individually, as show in parts list. (Refer to Division 5, Section B, page 39 for breakdown)
338	590420	Rewind Starter (Refer to Division 5, Section C, page 25 for breakdown)
343	33239A	Gasket Set (Incl. items marked*)

## www.mymowerparts.com

For Discount Tecumseh Engine Parts Call 606-678-9623 or 606-561-4983
Page 5 of 8

Engine Parts List #2



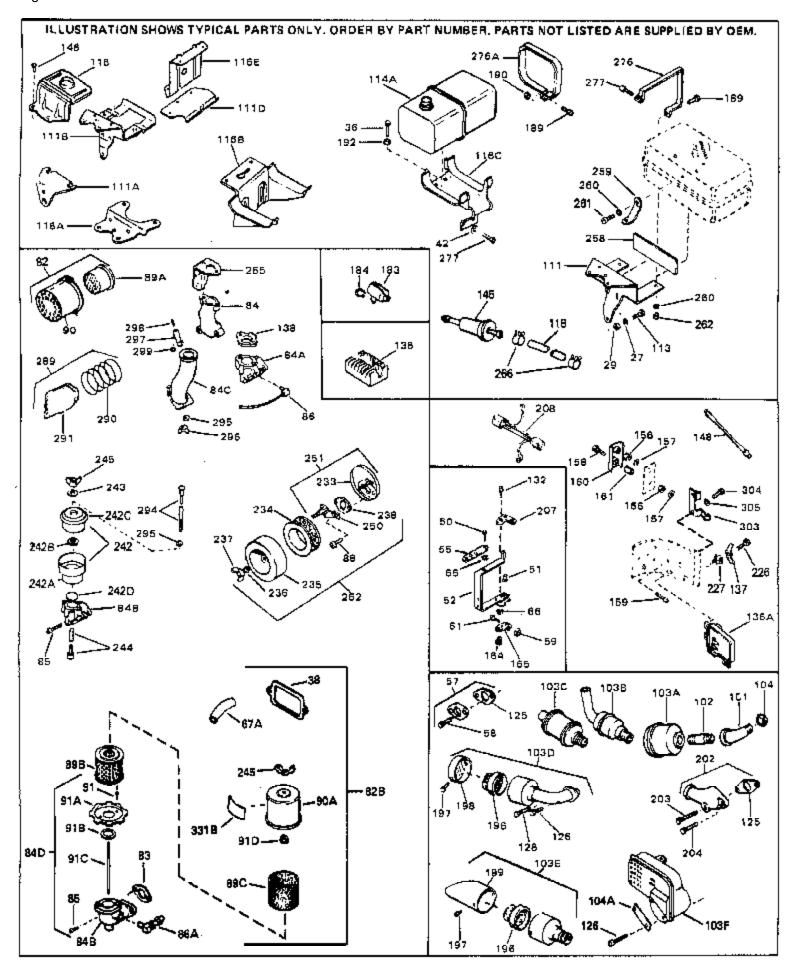
For Discount Tecumseh Engine Parts Call 606-678-9623 or 606-561-4983  $_{\rm Page~6~of~8}$  Engine Parts List #2

Ref #	Part Number (	Qty	Description
31	650489		Screw, 1/4-20 x 5/8"
34	27793		Clip, Conduit (Use as required)
35	28942		Screw, 10-32 x 3/8" (Use as required)
43A	650597		Screw, 10-24 x 5/8"
48	29716		Screw, 1/4-28 x 7/16"
53	32328		Bracket, Speed adjusting (Incl. 239)
54	8269		Washer, Lock (Can be purchased locall y)
56	32327		Link, Throttle
	650815		Washer, Belleville
72	8116		Nut, Hex
	610118		Cover, Spark plug (Use as required)
239	33450		Nut, Lock
	30845A		Bolt, Governor adjusting
	30886A		Spring, Governor bolt
	650764		Nut, "U" Type (Use as required)
	610973		Terminal Ass'y. (As req. on late prod uction)
338	590420		Rewind Starter (Refer to Division 5, Section C, page 25 for breakdown)
340	33328D		Starter Motor Kit (110-120 Volt) This 110-120 volt starter motor kit may have been added to this engine. It can be added only if cylinder hasdrilled and tapped starter mounting bosses and a ring gear flywheel (see#342). Refer to service number stamped on end cap of motor, or on decal, for identifica
342	30811A		Flywheel (Ring gear flywheel requiredon engines using 110-120 volt starter kits listed above)
342	611042		Flywheel (Used on Type letters H and above) (Std. Point ignition) (Ring gear flywheel required on engines using 110-120 volt starter kits listed above)
342	611085		Flywheel (Minimum ring gear flywheel required on engines using 110-120 volt starter kits listed above) (Use withSolid State ignition)

For Discount Tecumseh Engine Parts Call 606-678-9623 or 606-561-4983

Page 7 of 8

Engine Parts List #3



www.mymowerparts.com

Ref # Part		Description
27 275		Lockwasher, 1/4" (Use as required)
36 650		Screw, 5/16-18 x 2-1/2" (Use as requi red)
36 650		Screw, 5/16-18 x 2-1/4" (Use as requi red)
36 650	0694A	Screw, 5/16-18 x 2" (Use as required)
38 278	396A	* Gasket, Breather cover
42 260		Washer (Use as required)
42 650		Washer, Flat (Use as required)
50 650		Screw, 8-32 x 5/16"
51 303	319	Rivet, Split (Used in early productio n)
52 323		Lever, Governor (New lever does not need 1 of
		51,66,132,164,165,207)
55 302	205	Bracket, Adjusting
57 730		Exh.Adap.Kit (Incl. 58 & 125) (Use as req.)
58 301		Screw, 5/16-18 x 3/4" (Use as require d)
59 292		Nut, Lock, 10-32
61 298		Screw, 10-32 x 3/4"
66 299		Lockwasher, #8 E.T.
82B 730		Air cleaner kit (Incl. 38, 67A, 83, 84B, 85,89B, 89C, 90A, 91,
		91A, 91B, 91C, 91D, 245 & 331B) (Use only on engines with
		an externally vented fully adjustable carburetor)
82 730	1127	Air Cleanar Acely (Incl. 60, 93, 97, 99, 90A, 00, 239, 9
62 730		Air Cleaner Ass'y. (Incl. 60, 83, 87, 88, 89A, 90, 238 & 331B) (Use as required)
		331b) (Ose as required)
83 272		* Gasket, Air cleaner
84D 348		Air Cleaner Elbow (Incl. 84B, 86A, 91, 91A, 91B & 91C) (Use
		in 730561 assembly only)
88 288	320	Screw, 10-32 x 1/2"
90 317		Body, Air cleaner
103E 391		Opt. Spark Arrest Muffler (Incl.196,1 97,199)
113 650		Screw, 1/4-20 x 5/8"
118 297		Fuel Line (Braided 8-1/4" 21 cm)(Use as req.)
118 307		Fuel Line (Braided 16") (41 cm) (Use as req.)
118 309		Fuel Line (Braided 32") (81 cm) (Use as req.)
125 279		Gasket, Exhaust
126 301		Screw, 5/16-18 x 3/4"
128 650		Screw, 5/16-18 x 2" (Use as required)
132 650		Screw, 8-32 x 5/16" (Early production)
148 340		Wire Assy., Alternator adapter (4-1/4 ")
148 340		Wire Assy., Alternator adapter (6-3/4 ")
202 312		Exh. Adaptor Kit (Incl.125,203,204) ( As req.)
203 650		Screw, 5/16-18 x 2-1/2" (Use as requi red)
		· · · · · · · · · · · · · · · · · · ·
204 602	21A	Screw, 5/16-18 x 1-1/2" (Use as requi red)