## For Husqvarna Parts Call 606-678-9623 or 606-561-4983



Service Note N0207001 2002-02

**Models** 145 BT/ BF 165 BT

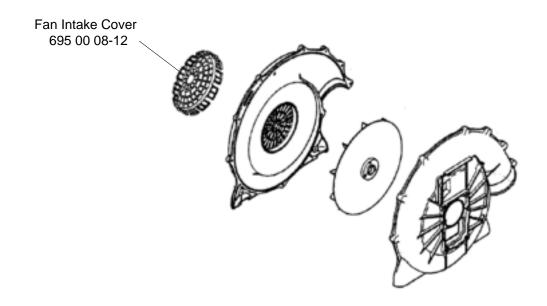
Involved: 155 BT/ BF

**Subject:** Fan Intake Cover

In order to prevent the accumulation of leaves or other debris in the fan intake area, a fan intake cover (part # 695 00 08-12) has been designed to install between the fan housing and the backpack frame.

During assembly, please ensure that this cover is securely installed onto the fan housing. When positioned correctly, a "click" will be heard when the cover is pressed on.

See pages 2 & 3 for pictures of the installation.

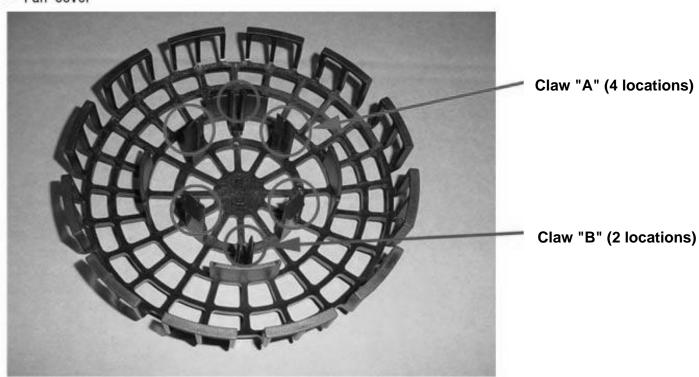


# For Husqvarna Parts Call 606-678-9623 or 606-561-4983


### Installation of fan cover

## Positioning fan cover

#### · Fan cover



#### Fan case



www.mymowerparts.com

# For Husqvarna Parts Call 606-678-9623 or 606-561-4983 Installation


#### Position the rib to be pointing straight up



Insert from the side of the unit.


Set the claw of the fan cover to the rib of the fan case.
(Refer to Page 2 for illustration)

Picture 1



Push the fan cover against the fan case until a click is heard.





After attaching, ensure that the fan cover is securely locked in place.

Picture 3 www.mymowerparts.com