



X 87.111-26

238, 44 MODEL

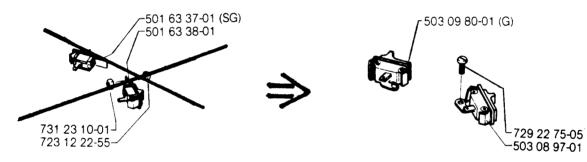
STOP- AND HEAT SWITCH

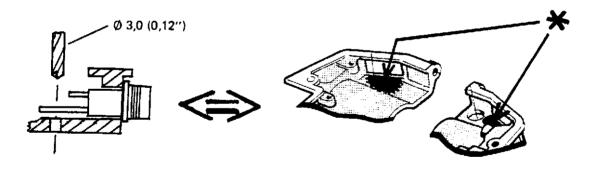
New types of switches have been introduced in our production, according to below.

Rebuilding kits for earlier manufactured saws are available. See next service bulletin.

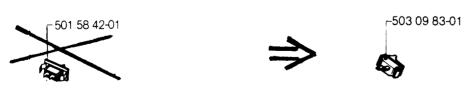
Crankcases for the model 238 have since 1986 been adjusted to assembly of these switches with a material reinforcement (approx. 1 mm) for screw, according to the marking * below.







44



The change was introduced from serial number

238 G 6332730 238 6330969 44 6381477

3: X 87. 111-26 7.4 1-87