Illustrated Parts List Model Series 28U700 to 28U799

TYPE NUMBERS 1174, 1175.

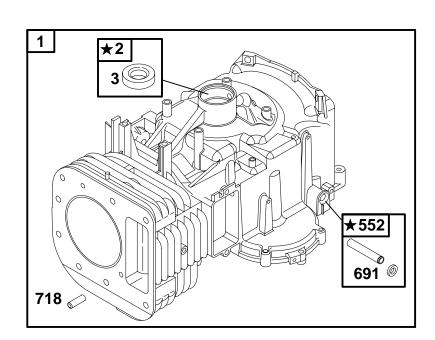
TO FIND THE CORRECT NUMBER OF THE PART YOU NEED: FOLLOW THE INSTRUCTIONS BELOW

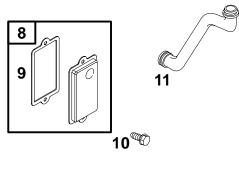
- A. Refer to Engine Model, Type and Code Number that is stamped on the blower housing of engine. Engine type numbers such as 0123 01 are listed only as 0123 in most instances. The two digits (01 or 02, etc.) to the right of the space may be required for more accurate parts identification in some instances. Select the Illustrated Parts List covering the correct Model Series and Type Number.
- B. Refer to the Illustrations and compare the original part with Illustration. The number next to the illustration is the Reference Number. Assemblies include all parts shown in frames. All parts shown in assembly frames having individual reference numbers can be purchased separately.
- C. After the Reference Number has been identified, refer to the Numerical text, where Reference and Primary Part Number are listed. THE PRIMARY PART IS USED ON ALL TYPE NUMBERS EXCEPT THOSE TYPE NUMBERS UNDER "NOTE."
- D. If a "Note" appears below the Primary Part Number, it means that this part differs from the Primary Part for certain types. If your Type number is listed under "Note," order the part referred to at the "Note."
- E. If your Engine Type Number does not appear after any part number listed under "Note," use the Primary Part Number.
- F. For Engine Type Numbers not covered by this book, check other Parts Lists having the same engine model or contact your source of supply.

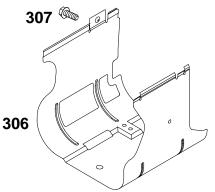
PRINTED IN U.S.A.



COPYRIGHT by BRIGGS & STRATTON CORPORATION
All rights reserved. No part of this material may be reproduced or transmitted,
in any form or by any means, electronic or mechanical, including photocopying,
recording or by any information storage and retrieval system, without permission
in writing from Briggs & Stratton Corporation.







★ REQUIRES SPECIAL TOOLS TO INSTALL. SEE REPAIR INSTRUCTION MANUAL.

1019 KIT-LABEL

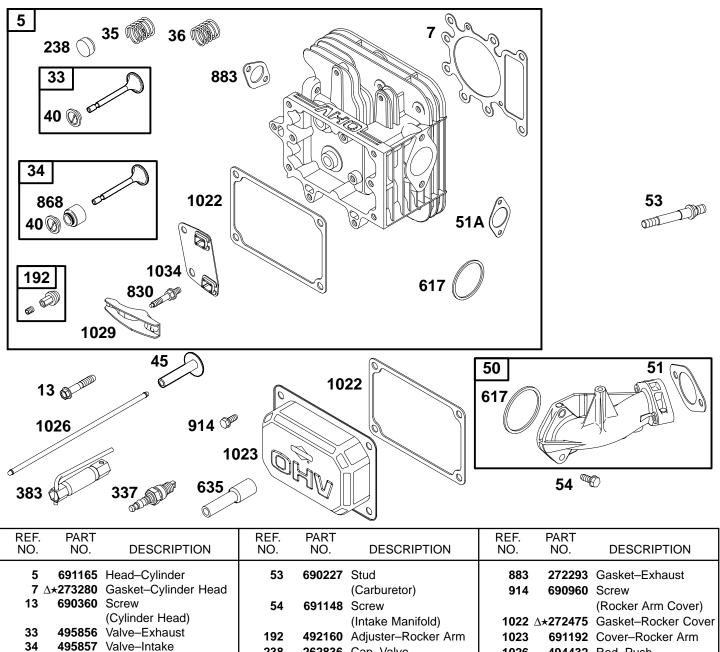
1058 OWNER'S MANUAL

REF. NO.	PART NO.	DESCRIPTION	REF. NO.	PART NO.	DESCRIPTION	REF. NO.	PART NO.	DESCRIPTION
1 2 3 8 9	399265 *391086 495735	Cylinder Assembly Kit–Bushing/Seal (Magneto Side) Seal–Oil (Magneto Side) Breather Assembly Gasket–Breather	10 11 306 307	690499	Screw (Breather Assembly) Tube-Breather Shield-Cylinder Screw (Cylinder Shield)	552 691 718 1019 1058	*491323 230192 496758	Bushing-Governor Crank Seal-Governor Shaft Pin-Locating Kit-Label Owner's Manual

 $[\]star$ Included in Engine Gasket Set–Ref. No. 358. Δ Included in Valve Gasket Set–Ref. No. 1095.

• Included in Carburetor Overhaul Kit-Ref. No. 121.

[◆] Included in Carburetor Gasket Set-Ref. No. 977.

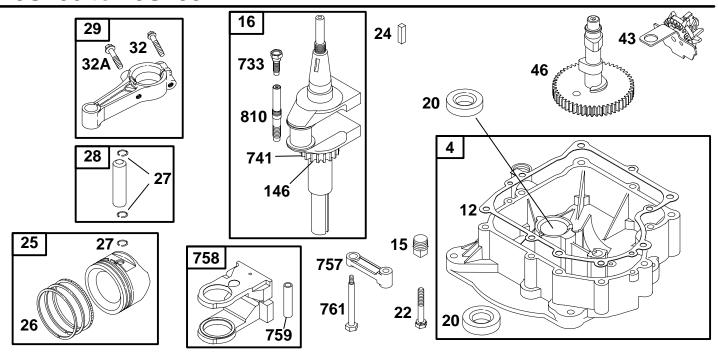


REF. NO.		DESCRIPTION	REF. NO.	PART NO.	DESCRIPTION	REF. NO.	PART NO.	DESCRIPTION
5 7		Head-Cylinder Gasket-Cylinder Head	53	690227	Stud (Carburetor)	883 914		Gasket–Exhaust
13			54	691148	,		∆ *27247 5	(Rocker Arm Cover) Gasket–Rocker Cover
33 34 35	495857	,	192 238 337		Adjuster–Rocker Arm Cap–Valve	1023 1026	691192	Cover–Rocker Arm Rod–Push (Intake)
36		(Exhaust)	383	89838	Wrench–Sparkplug Seal–O Ring			Note 495136 Rod-Push
40 45 50	690564	Retainer-Valve Tappet-Valve Manifold-Intake	635 830		(Intake Manifold) Boot–Sparkplug Stud	1029 1034		(Exhaust) Arm–Rocker Guide–Push Rod
	⋆• ♦273650	Gasket–Intake Gasket–Intake	868	∆ ∗690968	(Rocker Arm) Seal-Valve			

 $[\]star$ Included in Engine Gasket Set–Ref. No. 358. Δ Included in Valve Gasket Set–Ref. No. 1095.

[◆] Included in Carburetor Gasket Set-Ref. No. 977.

[•] Included in Carburetor Overhaul Kit-Ref. No. 121.

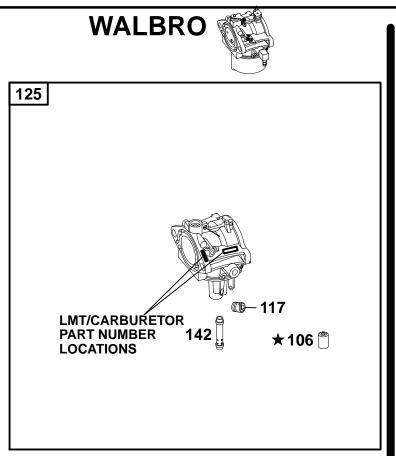


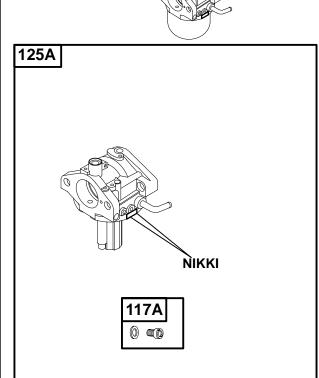
REF. NO.	PART NO.	DESCRIPTION	REF. NO.	PART NO.	DESCRIPTION	REF. NO.	PART NO.	DESCRIPTION
4 12		Sump-Engine Gasket-Crankcase (.015" Thick, Standard)	25	499284	Piston Assembly (Standard) — Note 499288 Piston Assembly (.010" O.S.)	29	692419	Rod-Connecting (Standard) Note 495490 Rod- Connecting (.020" Undersize)
		(.005" Thick) *271996 Gasket– Crankcase			499292 Piston Assembly (.020" O.S.)	32	690356	
15 16		(.009" Thick) Plug-Oil Drain Crankshaft			499296 Piston Assembly (.030" O.S.)	32A	690348	(Connecting Rod) (1 5/8" Long)
20	★291675	(PTO Side)	26	495854	Ring Set (Standard)	43 46	692421	Slinger–Governor/Oil Camshaft
22	692125	(Crankcase Cover/ Sump)				146 733	94196 94673	(Crankshaft
24	222698	Key–Flywheel			495851 Ring Set (.020" O.S.) 495855 Ring Set (.030" O.S.).	741 757 758	213998	Extension) Gear–Timing Link–Counterweight Counterweight
			27 28		Lock–Piston Pin Pin–Piston (Standard)	759 761		Pin-Counterweight
					Note 498320 Pin–Piston (.005" O. S.)	810	231828	Extension-Crankshaft
		oring Cooket Cot Dof No			•			Set_Pef No. 977

 $[\]star$ Included in Engine Gasket Set–Ref. No. 358. Δ Included in Valve Gasket Set–Ref. No. 1095.

[◆] Included in Carburetor Gasket Set–Ref. No. 977.

[•] Included in Carburetor Overhaul Kit-Ref. No. 121.





NIKKI

SEE NEXT PAGE FOR COMPONENT SERVICE

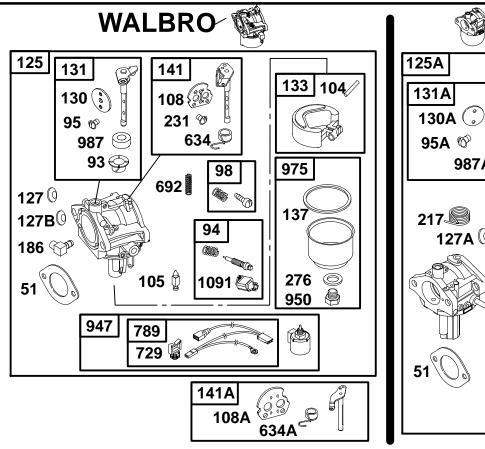
★ REQUIRES SPECIAL TOOLS TO INSTALL. SEE REPAIR INSTRUCTION MANUAL.

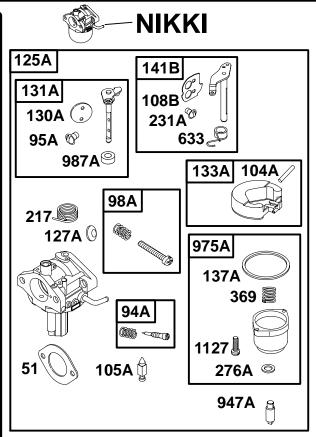
REF. NO.	PART NO.	DESCRIPTION	REF. NO.	PART NO.	DESCRIPTION	REF. NO.	PART NO.	DESCRIPTION
106 117		Seat-Inlet Jet-Main (Standard) — Note — 692411 Jet-Main	117A 125	•695415 499153	● Note —— ● 695416 Jet–Main (High Altitude) Carburetor	125A 142	•692412	Carburetor (Nikki) (Service with Walbro Carburetor) Nozzle–Carburetor
		(High Altitude)			(LMT 155)			

 $[\]star$ Included in Engine Gasket Set–Ref. No. 358. Δ Included in Valve Gasket Set–Ref. No. 1095.

• Included in Carburetor Overhaul Kit-Ref. No. 121.

[◆] Included in Carburetor Gasket Set-Ref. No. 977.





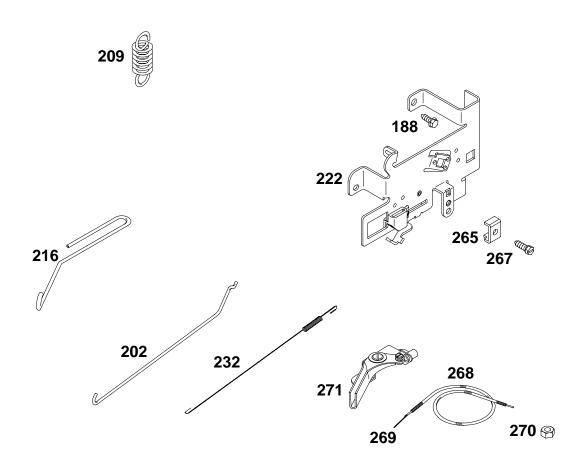
REF. NO.	PART NO.	DESCRIPTION	REF. NO.	PART NO.	DESCRIPTION	REF. NO.	PART NO.	DESCRIPTION
93 94 94A 95 95A 98A 104A 1055 105A 108A 108B 125	NO. •+273650 •690602 498030 695425 •94098 •690718 495800 695408 •690525 •694918 •231855 •694922 690464 692344	Gasket-Intake Bushing-Throttle Shaft Kit-Idle Mixture Kit-Idle Mixture Screw (Throttle Valve) Screw (Throttle Valve) Kit-Idle Speed Kit-Idle Speed Kit-Idle Speed Pin-Float Hinge Pin-Float Hinge Valve-Float Needle Valve-Float Needle Valve-Choke (LMT 155) Valve-Choke (LMT 154) Valve-Choke Carburetor (See Previous Page for Service)	127 127A 127B 130A 130A 131A 131A 133A 137A 141A 141A 141B 186 217 231	NO. •694530 •690727 •695005 224539 695418 494379 695421 494381 694914 •+281165 •+695426 495097 495931 695420 493496 695409 •94098	Plug-Welch Plug-Welch Plug-Welch Valve-Throttle Valve-Throttle Shaft Kit-Throttle Shaft Kit-Throttle Shaft Float-Carburetor Float-Carburetor Gasket-Float Bowl Gasket-Float Bowl Kit-Choke Shaft (LMT 155, Manual Choke) Kit-Choke Shaft (LMT 154, Choke A Matic) Kit-Choke Shaft Connector-Hose Spring-Choke Return Screw (Choke Valve)	975 987 987 987 987 987 987 987 987 987 987	NO. ●◆695410 695422 695414 ●690801 ●690802 690572 691335 497708 692734 695423 94098 495933 695417 ●691326 ●281765 691333	Washer–Sealing Spring–Float Bowl Seal–Choke/Throttle-Shaft Spring/Seal Assembly (LMT 155, Manual Choke) Spring/Seal Assembly (LMT 154, Choke A Matic) Spring–Detent Clip–Wire Harness–Wiring Solenoid–Fuel Solenoid–Fuel Screw (Float Bowl) Bowl–Float Bowl–Float Seal–Throttle Shaft Cap–Limiter
125A		Carburetor (See Previous Page for Service)	231A 276		Screw (Choke Valve) Washer–Sealing	1127	695407	Screw (Float Bowl)

[★] Included in Engine Gasket Set-Ref. No. 358.

 $[\]Delta$ Included in Valve Gasket Set–Ref. No. 1095.

[◆] Included in Carburetor Gasket Set–Ref. No. 977.

[•] Included in Carburetor Overhaul Kit-Ref. No. 121.

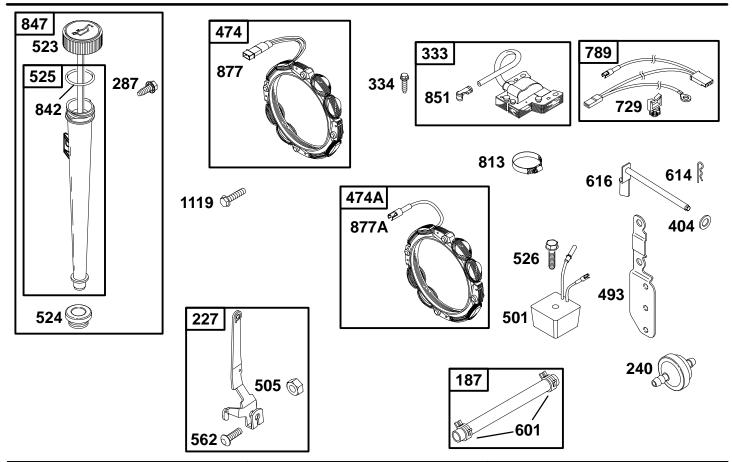


REF. NO.	PART NO.	DESCRIPTION	REF. NO.	PART NO.	DESCRIPTION	REF. NO.	PART NO.	DESCRIPTION
188	94929	Screw	222	694042		267	94906	Screw
202	262767	(Control Bracket) Link–Mechanical Governor			(Used After Code Date 99010700). — Note — —	268	65616	(Casing Clamp) Casing–Control Wire (Cut To Required
209 216		Spring–Governor Link–Choke			495611 Bracket– Control (Used Before Code Date 99010800).	269	26633	Length)
			232	262785	Spring–Governor Link	270	63426	Nut
			265	221535	Clamp–Casing	271	290568	(Control Wire Casing) Lever–Control

[★] Included in Engine Gasket Set-Ref. No. 358.

[∆] Included in Valve Gasket Set–Ref. No. 1095.

[◆] Included in Carburetor Gasket Set–Ref. No. 977.
• Included in Carburetor Overhaul Kit–Ref. No. 121.

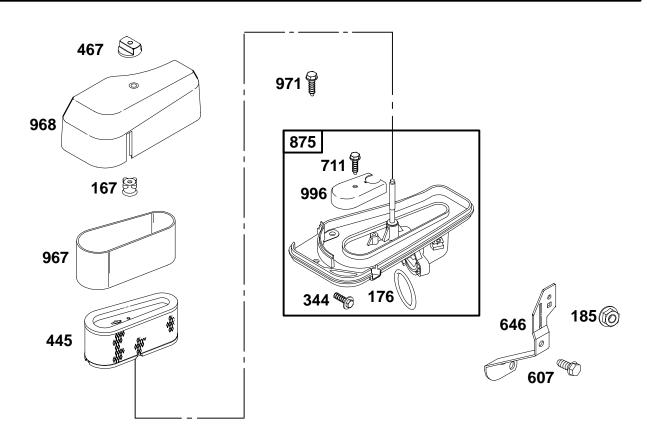


REF. NO.	PART NO.	DESCRIPTION	REF. NO.	PART NO.	DESCRIPTION	REF. NO.	PART NO.	DESCRIPTION
187	298049	Line–Fuel (Cut To Required Length)	501 505	491546 691251	Regulator Nut (Governor Control	729 789 813		Clip–Wire Harness–Wiring Clamp
227	691374	Lever–Governor Control	523	495230	Lever) Dipstick			(Used Before Code Date 99070600).
240	394358	Filter–Fuel	524		Seal-Dipstick Tube	842	*270920	Seal-O Ring
287	94903		525		Tube-Dipstick	847	496415	· · · · · · · · · · · · · · · · · · ·
		(Dipstick Tube)	526	694476	=			Assembly
333		Armature–Magneto			(Regulator)	851	692424	Terminal-Sparkplug
334	94731				(Used After Code Date	877	393456	Wire/Connector-
404	94927	(Magneto Armature) Washer			99070500).			Alternator
404	94921	(Governor Crank)			Note	877A	393537	Wire/Connector-
474	303/17/	Alternator			690326 Screw			Alternator
474A		Alternator			(Regulator)	1119	93621	Screw
493		Bracket-Mounting			(Used Before Code			(Alternator)
		(Used After Code Date			Date 99070600).			
		99070500).	562	691119	Bolt			
		Note			(Governor Control			
		691177 Bracket-			Lever)			
		Mounting	601		Clamp-Hose			
		(Used Before Code	614	93306	Pin-Cotter			
		Date 99070600).	616	495157	Crank-Governor			

 $[\]star$ Included in Engine Gasket Set–Ref. No. 358. Δ Included in Valve Gasket Set–Ref. No. 1095.

[◆] Included in Carburetor Gasket Set-Ref. No. 977.

[•] Included in Carburetor Overhaul Kit-Ref. No. 121.

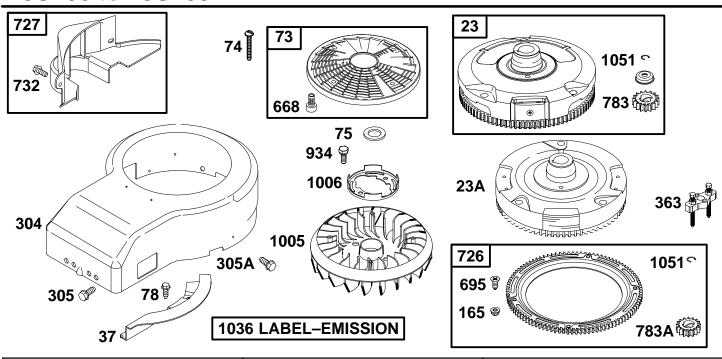


REF. NO.	PART NO.	DESCRIPTION	REF. NO.	PART NO.	DESCRIPTION	REF. NO.	PART NO.	DESCRIPTION
167 176		Seal–Air Cleaner Nut Seal–O Ring (Air Cleaner Base)	467 607	493903 691693	Knob-Air Cleaner Screw (Air Cleaner Brace)	968 971	691332 692129	Cover–Air Cleaner Screw (Air Cleaner Base)
185	94010	•	646 711	690460 690703	Brace-Air Cleaner	996	690678	Shield–Carburetor
344	693675	Screw (Cable Clamp)	875	693686	(Carburetor Shield) Base-Air Cleaner			
445	496894	Filter-Air Cleaner Cartridge	967	272403	Filter–Pre Cleaner			
								Cat Dat No. 077

 $[\]star$ Included in Engine Gasket Set–Ref. No. 358. Δ Included in Valve Gasket Set–Ref. No. 1095.

1Q-3/2000

[◆] Included in Carburetor Gasket Set-Ref. No. 977. • Included in Carburetor Overhaul Kit-Ref. No. 121.



REF. NO.	PART NO.	DESCRIPTION	REF. NO.	PART NO.	DESCRIPTION	REF. NO.	PART NO.	DESCRIPTION
23	693557	Flywheel (Steel Ring Gear)	75		Washer (Flywheel)	1005	695492	Fan-Flywheel (Used After Code Date
		(Includes Steel Pinion	78	94896				00040200).
		Gear.) (Used After Code Date	40=		(Flywheel Guard)			Note
		98091400).	165	693148				281400 Fan-Flywheel
		Note	304	601200	(Ring Gear) Housing–Blower			(Used Before Code Date 00040300).
		693556 Flywheel	30 4 305	690960	_	1006	600/52	Retainer–Fan
		(Steel Ring Gear)	303	030300	(Blower Housing)	1036		Label–Emission
		Used on Type No(s).	305A	692127	-	1000	000100	(Used After Code Date
23A	690222	1175. Flywheel			(Blower Housing)			00063000).
234	090222	(Used Before Code	363	19203	Flywheel Puller			Note
		Date 98091500).	668	691500	Spacer			694997 Label-
37	690456	Guard-Flywheel	695	693109	Screw			Emission
73	691055	Screen-Rotating			(Ring Gear)			(Used After Code Date
		(Used After Code Date	726		Gear-Ring			99093000 and Before
		00040200) Note	727		Cover–Starter Drive			Code Date 00070100).
		494439 Screen-	732	94903				694318 Label–
		Rotating	700	C02742	(Starter Drive Cover)			Emission
		(Used Before Code	783	693713	Gear–Pinion (For Steel Ring Gear			(Used Before Code Date 99100100 and
		Date 00040300).			Only)			After Code Date
74	691057		783A	693059	Gear–Pinion			98123100).
		(Rotating Screen)	7007	033033	(For Aluminum Ring			499364 Label–
		(Used After Code Date 00040200).			Gear Only)			Emission
		Note	934	94627	Screw			(Used Before Code
		94821 Screw			(Fan Retainer)			Date 99010100).
		(Rotating Screen)				1051	263080	Ring-Retaining
		(Used Before Code Date 00040300).						
								Cat Dat No. 077

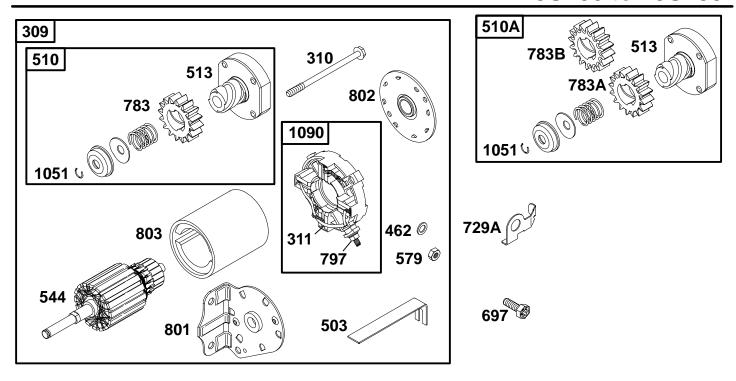
 $[\]star$ Included in Engine Gasket Set–Ref. No. 358. Δ Included in Valve Gasket Set–Ref. No. 1095.

6032-10 Assemblies include all parts shown in frames.

1Q-3/2000

10

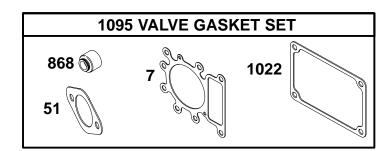
[◆] Included in Carburetor Gasket Set-Ref. No. 977. • Included in Carburetor Overhaul Kit-Ref. No. 121.

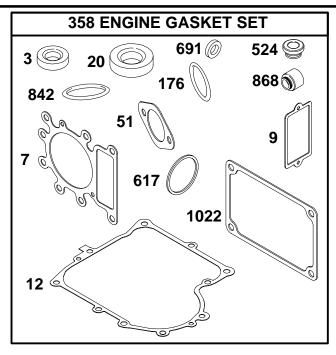


REF. NO.	PART NO.	DESCRIPTION	REF. NO.	PART NO.	DESCRIPTION	REF. NO.	PART NO.	DESCRIPTION
309	693551	Motor–Starter (3 5/8" Housing Length For Steel Ring Gear Only)	503 510	691532 693699	Strap-Starter (Used Before Code Date 99070600). Drive-Starter	783 783A	693713 693059	Gear-Pinion (For Steel Ring Gear Only) Gear-Pinion
		Note ————————————————————————————————————	510A	497606	(Used With Steel Ring Gear) Drive–Starter	783B	693058	(For Aluminum Ring Gear Only) Gear–Pinion
		For Plastic Ring Gear Only) 693054 Motor–Starter	513	398003	(Used With Aluminum & Plastic Ring Gears) Clutch-Drive	797	693167	(For Plastic Ring Gear Only) Nut
		(3 5/8" Housing Length For Aluminum Ring Gear Only)	544 579	497603 92278 690372	(Starter Cable)	801 802	497607	(Brush Retainer) Cap-Drive Cap-End
310	690323	Bolt (Starter Motor)	697 729A	691224	(Drive Cap) Clip-Wire	803 1051 1090	263080	Housing–Starter Ring–Retaining Retainer–Brush
311 462	497608 225137				(Used Before Code Date 99070600).			

 $[\]star$ Included in Engine Gasket Set–Ref. No. 358. Δ Included in Valve Gasket Set–Ref. No. 1095.

[◆] Included in Carburetor Gasket Set-Ref. No. 977. • Included in Carburetor Overhaul Kit-Ref. No. 121.





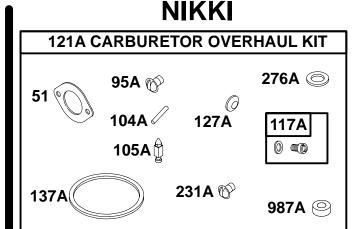
REF. NO.	PART NO.	DESCRIPTION	REF. NO.	PART NO.	DESCRIPTION	REF. NO.	PART NO.	DESCRIPTION
	★27803	Seal–Oil (Magneto Side) Gasket–Cylinder Head Gasket–Breather Gasket–Crankcase (.015" Thick, Standard) — Note — *271997 Gasket– Crankcase (.005" Thick) *271996 Gasket– Crankcase (.009" Thick)	51≠ 176 358 524	★281106 691580 ★281370	Seal-Oil (PTO Side) Gasket-Intake O-Ring Seal (Air Cleaner Base) Gasket Set-Engine Seal-Dipstick Tube Seal-O Ring (Intake Manifold)	842 868	★270920 △ ★690968 △ ★272475	Seal–Governor Shaft Seal–O Ring Seal–Valve Gasket–Rocker Cover Gasket Set–Valve

 $[\]star$ Included in Engine Gasket Set–Ref. No. 358. Δ Included in Valve Gasket Set–Ref. No. 1095.

[◆] Included in Carburetor Gasket Set–Ref. No. 977.
◆ Included in Carburetor Overhaul Kit–Ref. No. 121.

WALBRO

121 CARBURETOR OVERHAUL KIT 634 987 (2) 106 105 🗓 231 % 95 % 276 142 127B 137 93 🦃 117 🐠



977 CARBURETOR GASKET SET 276 137



REF. NO.	PART NO.	DESCRIPTION	REF. NO.	PART NO.	DESCRIPTION	REF. NO.	PART NO.	DESCRIPTION
51* 93 95		Gasket-Intake Bushing-Throttle Shaft Screw (Throttle Valve)	117A		Jet-Main Note 695416 Jet-Main (High Altitude)	276A	♦695410	Washer-Sealing Washer-Sealing Spring/Seal Assembly (LMT 155,
95A 104		Screw (Throttle Valve) Pin–Float Hinge	121 121A	690191 695427	Kit–Carburetor Overhaul Kit–Carburetor Overhaul	634A	•690802	Manual Choke) Spring/Seal Assembly (LMT 154, Choke A Matic)
104A 105 105A	●231855 ●694922	Pin-Float Hinge Valve-Float Needle Valve-Float Needle	127 127A 127B	●694530 ●690727 ●695005	Plug-Welch	977 977A 987		•
106	•231854•692408	Seat-Inlet (Gravity Feed) Jet-Main		◆281165 ◆695426	Gasket–Float Bowl Gasket–Float Bowl Nozzle–Carburetor	987A		Seal-Throttle Shaft
		(Standard) ——— Note ——— 692411 Jet–Main	231 231A	●94098 ●690718	(Choke Valve)			
		(High Altitude)			(Choke Valve)			
						in Control		

[★] Included in Engine Gasket Set–Ref. No. 358. ∆ Included in Valve Gasket Set–Ref. No. 1095.

• Included in Carburetor Overhaul Kit-Ref. No. 121.

[◆] Included in Carburetor Gasket Set-Ref. No. 977.