FORM MS-4984-6/99 REPLACES FORM MS-4984-3/99 FILE IN SECT. 2 OF SERVICE MANUAL **123600 to 123699** 

# Illustrated Parts List Model Series 123600 to 123699

TYPE NUMBERS 0131, 0132, 0133, 0134, 0135, 0136, 0137, 0138, 0139, 0140, 0141, 0142, 0146, 0147, 0148, 0149, 0151.

#### TO FIND THE CORRECT NUMBER OF THE PART YOU NEED: FOLLOW THE INSTRUCTIONS BELOW

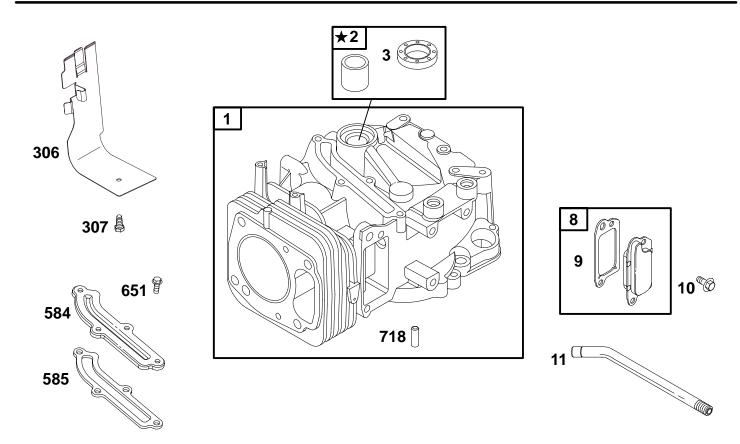
- A. Refer to Engine Model, Type and Code Number that is stamped on the blower housing of engine. Engine type numbers such as 0123 01 are listed only as 0123 in most instances. The two digits (01 or 02, etc.) to the right of the space may be required for more accurate parts identification in some instances. Select the Illustrated Parts List covering the correct Model Series and Type Number.
- B. Refer to the Illustrations and compare the original part with Illustration. The number next to the illustration is the Reference Number. Assemblies include all parts shown in frames. All parts shown in assembly frames having individual reference numbers can be purchased separately.
- C. After the Reference Number has been identified, refer to the Numerical text, where Reference and Primary Part Number are listed. THE PRIMARY PART IS USED ON ALL TYPE NUMBERS EXCEPT THOSE TYPE NUMBERS UNDER "NOTE."
- D. If a "Note" appears below the Primary Part Number, it means that this part differs from the Primary Part for certain types. If your Type number is listed under "Note," order the part referred to at the "Note."
- E. If your Engine Type Number does not appear after any part number listed under "Note," use the Primary Part Number.
- F. For Engine Type Numbers not covered by this book, check other Parts Lists having the same engine model or contact your source of supply.



COPYRIGHT by BRIGGS & STRATTON CORPORATION All rights reserved. No part of this material may be reproduced or transmitted, in any form or by any means, electronic or mechanical, including photocopying, recording or by any information storage and retrieval system, without permission in writing from Briggs & Stratton Corporation.

PRINTED IN U.S.A

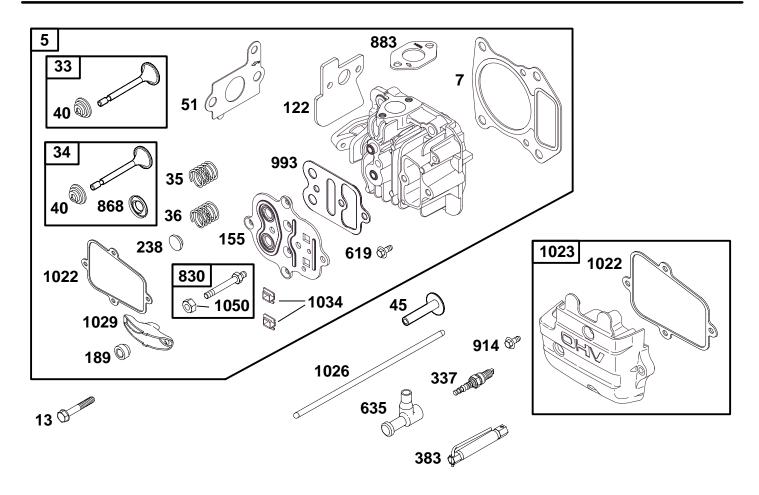
#### K&T Saw Shop 606-678-9623 or 606-561-4983



#### ★ REQUIRES SPECIAL TOOLS TO INSTALL. SEE REPAIR INSTRUCTION MANUAL.

REF. NO.	PART NO.	DESCRIPTION	REF. NO.	PART NO.	DESCRIPTION	REF. NO.	PART NO.	DESCRIPTION
1		Cylinder Assembly Bushing/Seal Kit	10	691125	Screw (Breather Assembly)	584	692342	Breather Passager Cover
2	555205	(Magneto Side)	11	691260	Breather Tube	585	<b>*272238</b>	Breather Passage
3	<b>*299819</b>	Oil Seal	306		Cylinder Shield			Gasket
		(Magneto Side)	307	690345	••••	651	690345	
8		Breather Assembly Breather Gasket			(Cylinder Shield)			(Breather Passage Cover)
3	AZ1 240 I	Dieather Gasket				718	230192	Locating Pin
+ Includ	led in Eng	ine Overhaul Gasket Set-	Pof No 3	59	• Include	d in Carbu	retor Over	naul Kit–Ref. No. 121

 $\Delta$  Included in Valve Overhaul Kit–Ref. No. 1033.



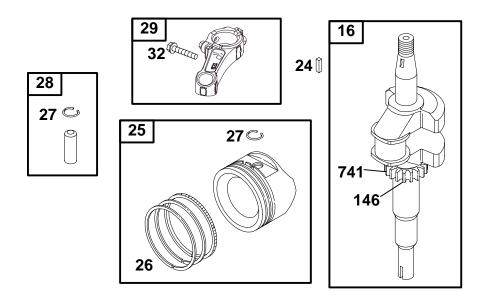
REF. NO.	PART NO.	DESCRIPTION	REF. NO.	PART NO.	DESCRIPTION	REF. NO.	PART NO.	DESCRIPTION
5	694328 *∆273240 691137 499642 499641 691304 691304	Cylinder Head (Used After Code Date 98031400). 	45 51 122 155 189 238 337 383 619 635 830 868	262679 •△♦+692668 •△♦+692799 691231 691295 691300 499608 19374 691108 280897 499756 *∆498592 *∆273348	Valve Tappet Intake Gasket Carburetor Spacer Cylinder Head Plate Rocker Arm Ball Valve Cap Sparkplug Sparkplug Wrench Screw (Cylinder Head Plate) Sparkplug Boot Stud (Rocker Arm) Valve Seal Exhaust Gasket	993	*∆694088 *∆691890 690214 498597 691230 691343	Cylinder Head Plate Gasket Rocker Cover Gasket (Used After Code Date 99012500). 
	ded in <b>F</b> ace	ing Overbaul Cacket Set		250	• Include		unator Quark	aul Kit-Ref. No. 121

\* Included in Engine Overhaul Gasket Set-Ref. No. 358.

 $\Delta$  Included in Valve Overhaul Kit–Ref. No. 1033.

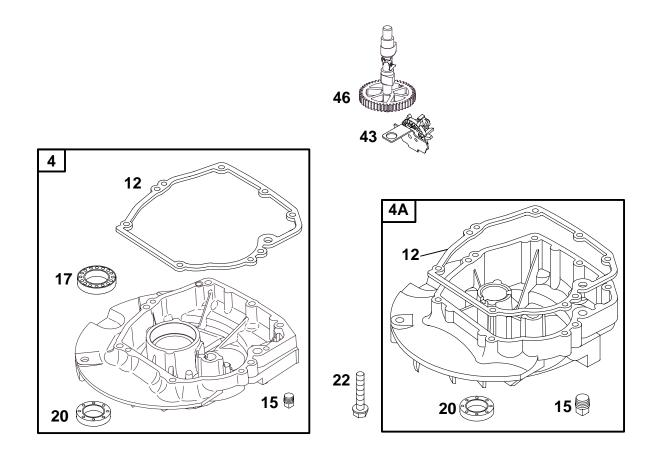
Included in Carburetor Overhaul Kit–Ref. No. 121
 Included in Carburetor Gasket Set–Ref. No. 977.

Assemblies include all parts shown in frames.



REF. NO.	PART NO.	DESCRIPTION	REF. NO.	PART NO.	DESCRIPTION	REF. NO.	PART NO.	DESCRIPTION
16 24 25	222698	Crankshaft — Note — 692988 Crankshaft Used on Type No(s). 0132, 0134, 0136, 0138, 0140, 0146. — Note — 694153 Crankshaft Used on Type No(s). 0149, 0151. Flywheel Key Piston Assembly (Standard) — Note — 692788 Piston Assy. (.010 O/S) 692789 Piston Assy. (.020 O/S) 692790 Piston Assy. (.030 O/S)	26	499631	Ring Set (Standard) 	27 28 29 32 146 741	499423 499424 94699 94388	Piston Pin Lock Piston Pin Connecting Rod Screw (Connecting Rod) Timing Key Timing Gear
L ★ Incluc	ded in Eng	ine Overhaul Gasket Set-	Ref. No. 3	58.	<ul> <li>Include</li> </ul>	l ed in Carbur	etor Overl	naul Kit–Ref. No. 121

 $\Delta$  Included in Valve Overhaul Kit–Ref. No. 1033.



REF. NO.	PART NO.	DESCRIPTION	REF. NO.	PART NO.	DESCRIPTION	REF. NO.	PART NO.	DESCRIPTION
4 4A 12 15 17 20	499619 *272198 94880 692517 *399781	Engine Sump Engine Sump Crankcase Gasket Oil Drain Plug Ball Bearing Oil Seal (PTO Side)	22	691092	(Crankcase Cover/ Sump) Note 94612 Screw (Crankcase Cover/ Sump) (One Used in Hole Nearest Breather) Governor/Oil Slinger (Used After Code Date 98103100). Note 692505 Governor/ Oil Slinger (Used Before Code Date 98110100). Used on Type No(s). 0135, 0136, 0140.	46		Camshaft (Used After Code Date 99030700). 

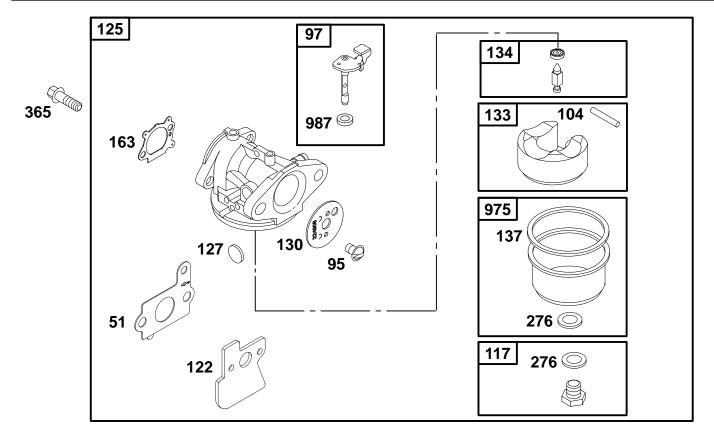
★ Included in Engine Overhaul Gasket Set–Ref. No.  $\Delta$  Included in Valve Overhaul Kit–Ref. No. 1033.

Included in Carburetor Overhaul Kit–Ref. No. 121
 Included in Carburetor Gasket Set–Ref. No. 977.

4984–5

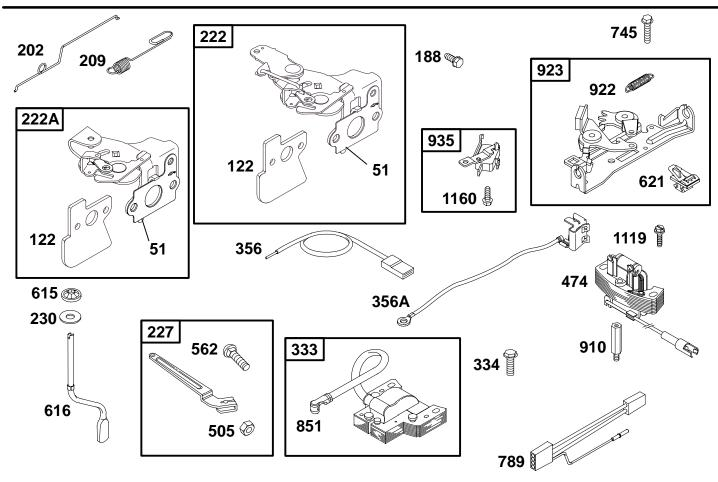
Assemblies include all parts shown in frames.

69



REF. PART NO. NO.	DESCRIPTION	REF. NO.	PART NO.	DESCRIPTION	REF. NO.	PART NO.	DESCRIPTION
95 94098	Intake Gasket Screw (Throttle Valve) Throttle Shaft	122*• 125		Carburetor Spacer Carburetor (Used After Code Date 99030700).	127 130 133	691203 398187	Welch Plug Throttle Valve Carburetor Float
104 •691242 117 498978	<ul> <li>Throttle Shaft</li> <li>Float Hinge Pin</li> <li>Main Jet</li> <li>(Standard)</li> <li>(Used After Code Date 99030700).</li> <li><b>494870</b> Main Jet</li> <li>(Standard)</li> <li>(Used Before Code Date 99030800).</li> <li><b>498975</b> Main Jet</li> <li>(High Altitude)</li> <li>(Used After Code Date 99030700).</li> <li><b>Note</b></li> <li><b>497315</b> Main Jet</li> <li>(High Altitude)</li> <li>(Used Before Code Date 99030700).</li> <li><b>100</b></li> <li><b>100</b><td></td><td>250</td><td>Note     G93909 Carburetor     (Used Before Code     Date 99030800).</td><td>137 163, 276 365 975 987</td><td><ul> <li>◆280492</li> <li>◆273364</li> <li>◆271716</li> <li>691136</li> <li>493640</li> <li>◆691321</li> </ul></td><td>Needle/Seat Kit Float Bowl Gasket Air Cleaner Gasket Sealing Washer Screw (Carburetor) Float Bowl Throttle Shaft Seal</td></li></ul>		250	Note     G93909 Carburetor     (Used Before Code     Date 99030800).	137 163, 276 365 975 987	<ul> <li>◆280492</li> <li>◆273364</li> <li>◆271716</li> <li>691136</li> <li>493640</li> <li>◆691321</li> </ul>	Needle/Seat Kit Float Bowl Gasket Air Cleaner Gasket Sealing Washer Screw (Carburetor) Float Bowl Throttle Shaft Seal

 $\Delta$  Included in Engine Overhaul Gasket Set–Ref. No.  $\Delta$  Included in Valve Overhaul Kit–Ref. No. 1033.

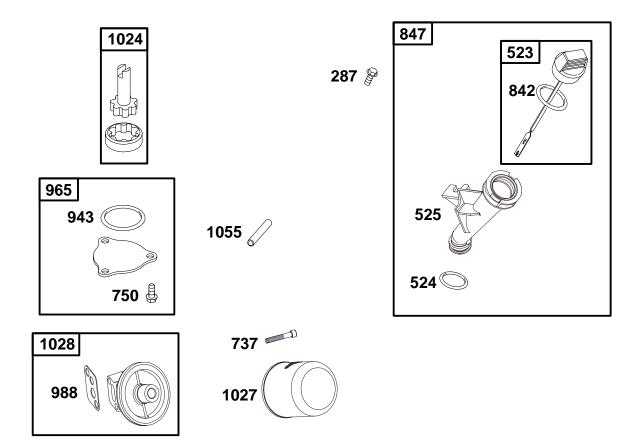


REF. NO.	PART NO.	DESCRIPTION	REF. NO.	PART NO.	DESCRIPTION	REF. NO.	PART NO.	DESCRIPTION
		Intake Gasket Carburetor Spacer	227	691467	Governor Control Lever	745	94512	Screw (Brake)
188	693168		230	690272	Washer (Governor Crank)	789 851		Wiring Harness Spark Plug Terminal
202	691303	Mechanical Governor Link	333 334		Magneto Armature Screw	910	691094	
209	263044	Governor Spring ——•••••••••••••••••••••••••••••••••••	356	692390	(Magneto Armature) Stop Wire	922 923	493442	Brake Spring Brake Assembly
		<b>691292</b> Governor Spring Used on Type No(s).	356A	499690	Stop Wire (Used Before Code Date 98031500).	935 1119		Interlock Switch Screw (Alternator)
222	692617	0137, 0138, 0139. Control Bracket	474 505	492841 231082	Alternator Nut	1160	93758	
	092017	Note 692618 Control	505	231002	(Governor Control Lever)			
		Bracket Used on Type No(s). 0132, 0134, 0136,	562	94852	Bolt (Governor Control Lever)			
222A	692723	0138. Control Bracket	615	690340	,			
	092723	Used on Type No(s). 0148, 0149, 0151.	616 621		Governor Crank Stop Switch			

 $\star$  Included in Engine Overhaul Gasket Set–Ref. No. 358.  $\Delta$  Included in Valve Overhaul Kit–Ref. No. 1033.

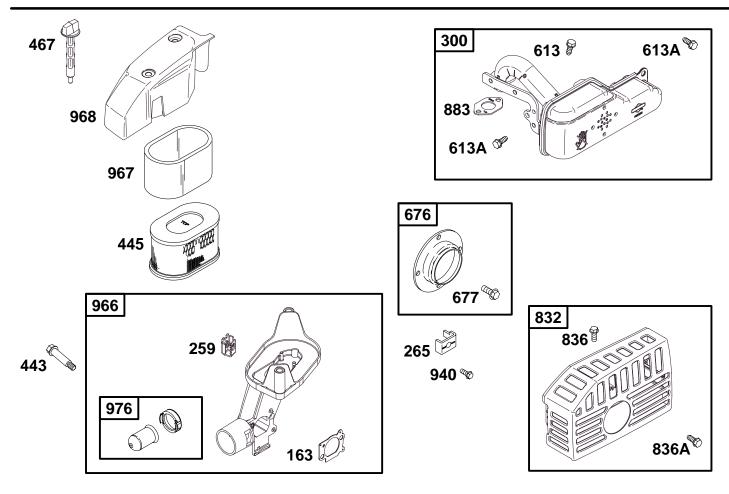
Included in Carburetor Overhaul Kit–Ref. No. 121
 Included in Carburetor Gasket Set–Ref. No. 977.

4984-7



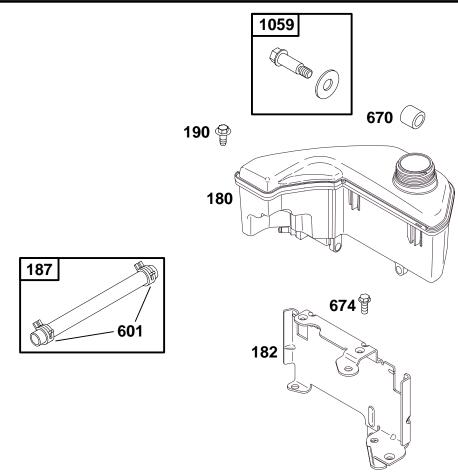
REF. NO.	PART NO.	DESCRIPTION	REF. NO.	PART NO.	DESCRIPTION	REF. NO.	PART NO.	DESCRIPTION
287	690297	Screw (Dipstick Tube)	750	94897	Screw (Oil Pump Cover)	988 1024		Oil Adapter Gasket Oil Pump
523	692953		842	<b>*280393</b>	Dipstick/Tube Seal	1027		Oil Filter
524		Dipstick Tube Seal	847	692777	Dipstick Tube			Used on Type No(s).
525		Dipstick Tube			Assembly			0135, 0136, 0140.
737	692511		943		O-Ring Seal	1028		Oil Filter Adapter
		(Oil Filter Adapter)	965	692507	Oil Pump Cover	1055	692623	Oil Pump Tube

 $\Delta$  Included in Valve Overhaul Kit–Ref. No. 1033.



REF. NO.	PART NO.	DESCRIPTION	REF. NO.	PART NO.	DESCRIPTION	REF. NO.	PART NO.	DESCRIPTION
259 265	691189 221535	Air Cleaner Gasket Casing Clamp Bracket Casing Clamp	445 467 613			940	94874	(Casing Clamp)
300	694248	Exhaust Muffler (Used After Code Date 99030700). 	613A 676 677	691140 497682 94896	(Exhaust Muffler) Muffler Deflector	966 967 968 976	273356 692444	A/C Primer Base Pre Cleaner Filter Air Cleaner Cover Carburetor Primer (Used After Code Date 00051200)
443	690255	(Used Before Code Date 99030800). Screw	832 836		Muffler Guard			99051200). 
		(Air Cleaner Primer Base)	836A	94874	Screw (Muffler Guard)			(Used Before Code Date 99051300).
★ Includ	ed in Ena	ine Overhaul Gasket Set-	Ref. No. 3	58.	Include	d in Carbı	uretor Overh	naul Kit–Ref. No. 121

 $\Delta$  Included in Valve Overhaul Kit–Ref. No. 1033.

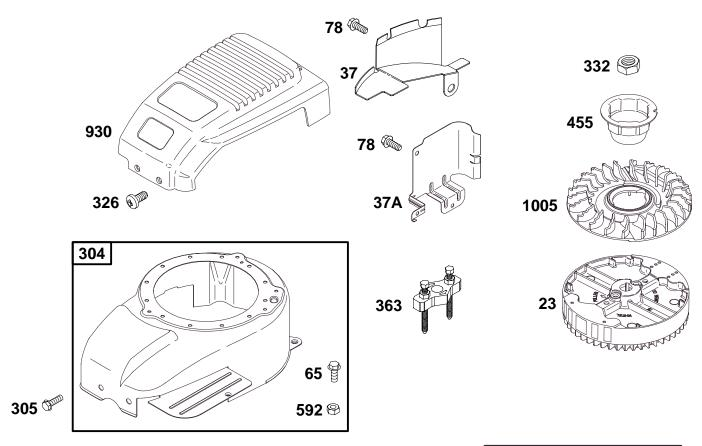


REF. NO.	PART NO.	DESCRIPTION	REF. NO.	PART NO.	DESCRIPTION	REF. NO.	PART NO.	DESCRIPTION
NO. 180 182 187	692451 692441	DESCRIPTION Fuel Tank (Metal) Fuel Tank Bracket Fuel Line (Cut to Required Length)	NO. 190 601 670	692439 93053		NO. 674 1059	94929	DESCRIPTION Screw (Tank Bracket) Screw/Washer Kit
★ Includ	ed in Eng	ine Overhaul Gasket Set-	Ref. No. 3	358.	• Include	ed in Carbur	etor Overl	naul Kit–Ref. No. 121

 $\Delta$  Included in Valve Overhaul Kit–Ref. No. 1033.

◆ Included in Carburetor Gasket Set–Ref. No. 977.

#### Assemblies include all parts shown in frames.

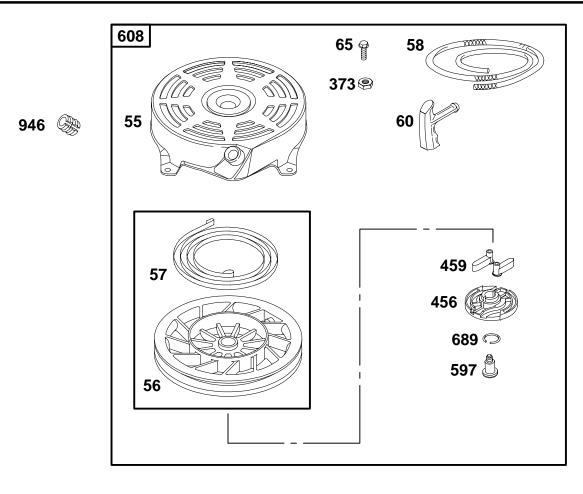


#### 1036 EMISSIONS LABEL

REF. NO.	PART NO.	DESCRIPTION	REF. NO.	PART NO.	DESCRIPTION	REF. NO.	PART NO.	DESCRIPTION
NO. 23 37 37A 65 78	692452 224511 692546	Flywheel Flywheel Guard Flywheel Guard Screw (Rewind Starter)	NO. 304 305	NO. 4996777 691108	Blower Housing A99676 Blower Housing Used on Type No(s). 0132, 0134, 0136, 0138. Screw (Blower Housing)	NO. 326 332 363 455 592 930 1005 1036	692438 94877 19069 691219 94908 692443 691346	Screw (Rewind Guard) Nut (Flywheel) Flywheel Puller Flywheel Cup
		ine Overhaul Gasket Set-		58.				naul Kit-Ref. No. 121

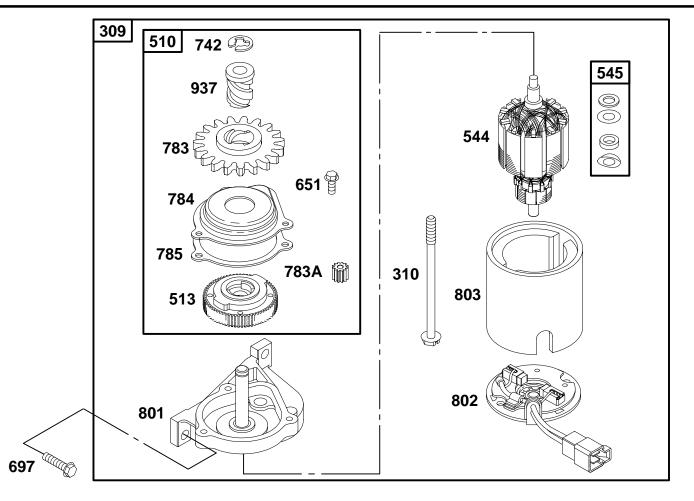
△ Included in Valve Overhaul Kit-Ref. No. 1033.

◆ Included in Carburetor Gasket Set–Ref. No. 977.



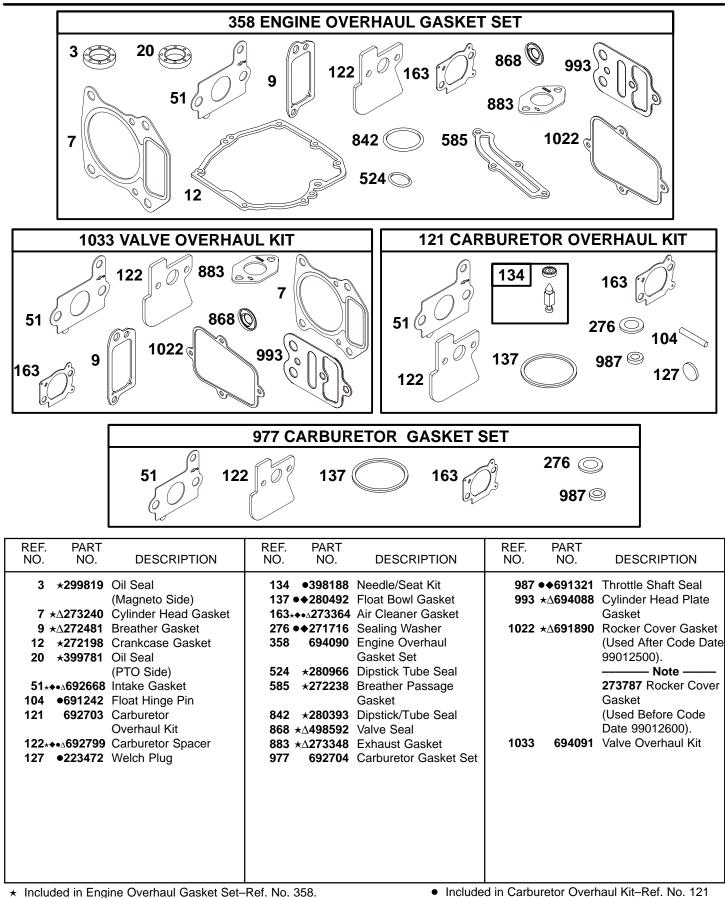
REF. NO.	PART NO.	DESCRIPTION	REF. NO.	PART NO.	DESCRIPTION	REF. NO.	PART NO.	DESCRIPTION
55	691421	Rewind Starter Housing	60 65	281434 94904	Starter Rope Grip	459 597	281505 94943	Ratchet Pawl
56	498144	Pulley/Spring		94908	(Rewind Starter) Nut			(Pawl Friction Plate) Starter–Rewind
57	498144	Assembly Pulley/Spring	373		(Rewind Starter)	608 689	263073	Friction Spring
58	280399	Assembly Starter Rope	456	281503	Pawl Friction Plate	946	223294	Rope Stop
	<ul> <li>★ Included in Engine Overhaul Gasket Set–Ref. No. 358.</li> <li>▲ Included in Valve Overhaul Kit–Ref. No. 1033.</li> <li>● Included in Carburetor Overhaul Kit–Ref. No. 121</li> <li>◆ Included in Carburetor Gasket Set–Ref. No. 977.</li> </ul>							

1033.  $\Delta$  Included Overhaul Kit-



REF. NO.	PART NO.	DESCRIPTION	REF. NO.	PART NO.	DESCRIPTION	REF. NO.	PART NO.	DESCRIPTION
309 310 510 513 544 545	691376 692327 494147 692358 690786	Starter Motor	651 697 742 783 783A	690345 691127 93941 691918	Screw (Starter Gear Cover)	784 785 801 802 803 937	692341 692352 690782 690787 690785	Starter Gear Cover Starter Cover Gasket Drive Cap End Cap Starter Housing Starter Spline

 $\Delta$  Included in Valve Overhaul Kit–Ref. No. 1033.



 $\Delta$  Included in Engine Overhaul Gasket Set–Ref. No. 1033.

Included in Carburetor Overhaul Kit–Ref. No. 121
 Included in Carburetor Gasket Set–Ref. No. 977.

4984–14

Assemblies include all parts shown in frames.