FORM MS-0998-6/99 REPLACES FORM MS-0998-2/99 FILE IN SECT. 2 OF SERVICE MANUAL

122600 to 122699

Illustrated Parts List Model Series 122600 to 122699

TYPE NUMBERS 0020, 0021, 0100, 0105, 0107, 0139, 0140, 0142, 0143, 0144, 0145, 0148, 0149, 0150, 0151, 0152, 0154, 0155, 0156.

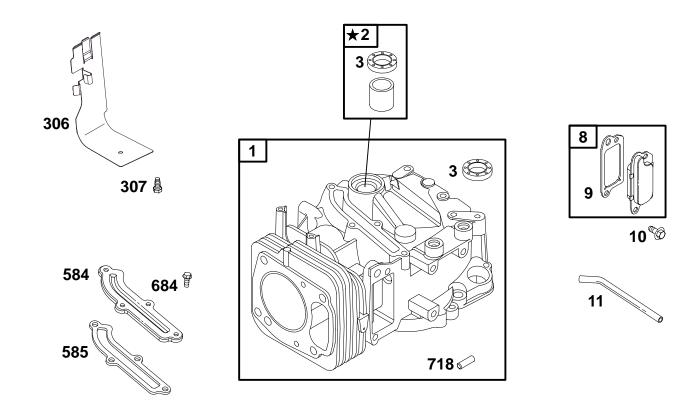
TO FIND THE CORRECT NUMBER OF THE PART YOU NEED: FOLLOW THE INSTRUCTIONS BELOW

- A. Refer to Engine Model, Type and Code Number that is stamped on the blower housing of engine. Engine type numbers such as 0123 01 are listed only as 0123 in most instances. The two digits (01 or 02, etc.) to the right of the space may be required for more accurate parts identification in some instances. Select the Illustrated Parts List covering the correct Model Series and Type Number.
- B. Refer to the Illustrations and compare the original part with Illustration. The number next to the illustration is the Reference Number. Assemblies include all parts shown in frames. All parts shown in assembly frames having individual reference numbers can be purchased separately.
- C. After the Reference Number has been identified, refer to the Numerical text, where Reference and Primary Part Number are listed. THE PRIMARY PART IS USED ON ALL TYPE NUMBERS EXCEPT THOSE TYPE NUMBERS UNDER "NOTE."
- D. If a "Note" appears below the Primary Part Number, it means that this part differs from the Primary Part for certain types. If your Type number is listed under "Note," order the part referred to at the "Note."
- E. If your Engine Type Number does not appear after any part number listed under "Note," use the Primary Part Number.
- F. For Engine Type Numbers not covered by this book, check other Parts Lists having the same engine model or contact your source of supply.



PRINTED IN U.S.A

COPYRIGHT by BRIGGS & STRATTON CORPORATION
All rights reserved. No part of this material may be reproduced or transmitted, in any form or by any means, electronic or mechanical, including photocopying, recording or by any information storage and retrieval system, without permission in writing from Briggs & Stratton Corporation.



1019 LABEL KIT

1058 OWNER'S MANUAL

★ REQUIRES SPECIAL TOOLS TO INSTALL. SEE REPAIR INSTRUCTION MANUAL.

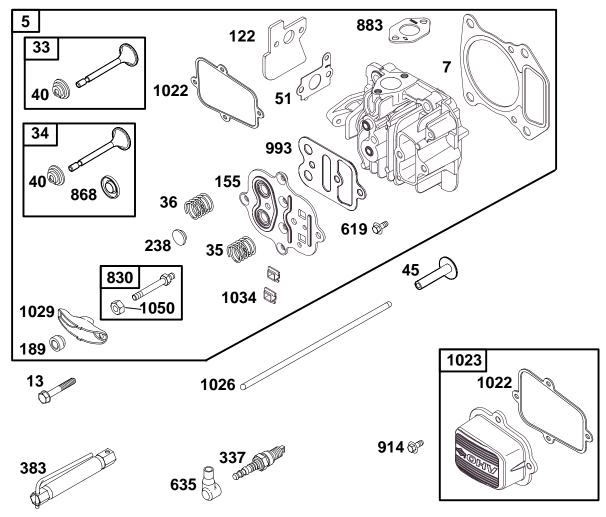
REF. NO.	PART NO.	DESCRIPTION	REF. NO.	PART NO.	DESCRIPTION	REF. NO.	PART NO.	DESCRIPTION
1		Cylinder Assembly	11		Breather Tube	585	★272238	Breather Passage
2		Bushing/Seal Kit	306		Cylinder Shield			Gasket
3	*299819		307	690345		684	690345	
		(Magneto Side)			(Cylinder Shield)			(Breather Passage
8		Breather Assembly	584	692342	Breather Passage			Cover)
9	_	Breather Gasket			Cover	718		Locating Pin
10	691125					1019		Label Kit
		(Breather Assembly)				1058	273323	Owner's Manual

 $[\]star$ Included in Engine Gasket Set–Ref. No. 358 Δ Included in Valve Overhaul Kit–Ref. No. 1033

0998-2

Assemblies include all parts shown in frames.

Included in Carburetor Overhaul Kit–Ref. No. 121
 Included in Carburetor Gasket Set–Ref. No. 977



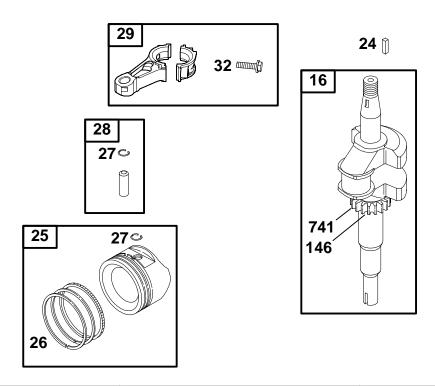
REF. NO.	PART NO.	DESCRIPTION	REF. NO.	PART NO.	DESCRIPTION	REF. NO.	PART NO.	DESCRIPTION
7 * 13 33 34 35 36	∆273240 691137 499642 499641 691304	Cylinder Head (Used After Code Date 98031400). Note 499643 Cylinder Head (Used Before Code Date 98031500). Cylinder Head Gasket Screw (Cylinder Head) Exhaust Valve Intake Valve Valve Spring (Intake) Valve Spring (Exhaust)		262679 •∆692668 •∆692799 691231 691295 691300 499608 19374 691108	(Cylinder Head Plate) Spark Plug Boot	883 914 993	*∆273348 691127 *∆694088 *∆691890 692694 498597 691230 691343	(Rocker Cover) Cylinder Head Plate Gasket Rocker Cover Gasket Rocker Cover Push Rod Rocker Arm Push Rod Guide

 $[\]star$ Included in Engine Gasket Set–Ref. No. 358 Δ Included in Valve Overhaul Kit–Ref. No. 1033

0998-3

Assemblies include all parts shown in frames.

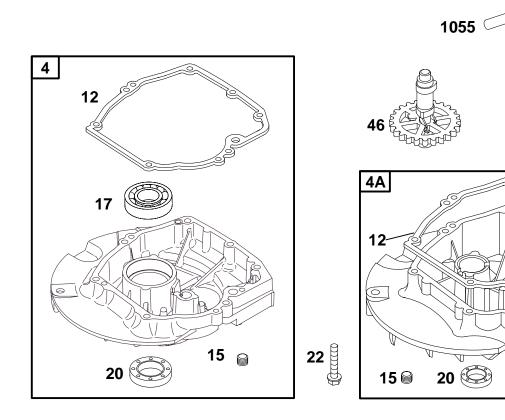
Included in Carburetor Overhaul Kit–Ref. No. 121
 Included in Carburetor Gasket Set–Ref. No. 977



REF. NO.	PART NO.	DESCRIPTION	REF. NO.	PART NO.	DESCRIPTION	REF. NO.	PART NO.	DESCRIPTION
	NO. 691457	DESCRIPTION Crankshaft Note 498616 Crankshaft Used on Type No(s). 0139, 0143, 0151, 0156. 694153 Crankshaft Used on Type No(s). 0150. 691456 Crankshaft Used on Type No(s). 0145. Flywheel Key		NO.	Piston Assembly (Standard) ————————————————————————————————————		NO. 263190 499423 499424 94699	Piston Pin Lock Piston Pin Connecting Rod Screw (Connecting Rod) Timing Key Timing Gear
					692787 Ring Set (.030 O.S.)			

 $[\]star$ Included in Engine Gasket Set–Ref. No. 358 Δ Included in Valve Overhaul Kit–Ref. No. 1033

Included in Carburetor Overhaul Kit–Ref. No. 121
 Included in Carburetor Gasket Set–Ref. No. 977



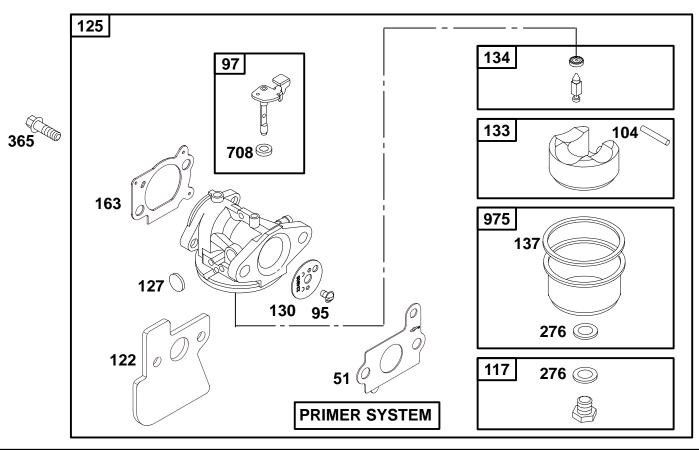
REF. NO.	PART NO.	DESCRIPTION	REF. NO.	PART NO.	DESCRIPTION	REF. NO.	PART NO.	DESCRIPTION
4A	499619	Engine Sump Engine Sump Used on Type No(s). 0150. Note 694298 Engine Sump Used on Type No(s). 0139. Crankcase Gasket	20 22	±399781 691092	(PTO Side)	43 46 1055	694040	Governor/Oil Slinger Camshaft (Used After Code Date 99030700). Note 692506 Camshaft (Used Before Code Date 99030800). Oil Pump Tube
15	94880	Oil Drain Plug Ball Bearing			(One Used in Hole Nearest Breather)	1055	092023	Oil Pump Tube

 $[\]star$ Included in Engine Gasket Set–Ref. No. 358 Δ Included in Valve Overhaul Kit–Ref. No. 1033

0998-5

Assemblies include all parts shown in frames.

Included in Carburetor Overhaul Kit–Ref. No. 121
 Included in Carburetor Gasket Set–Ref. No. 977

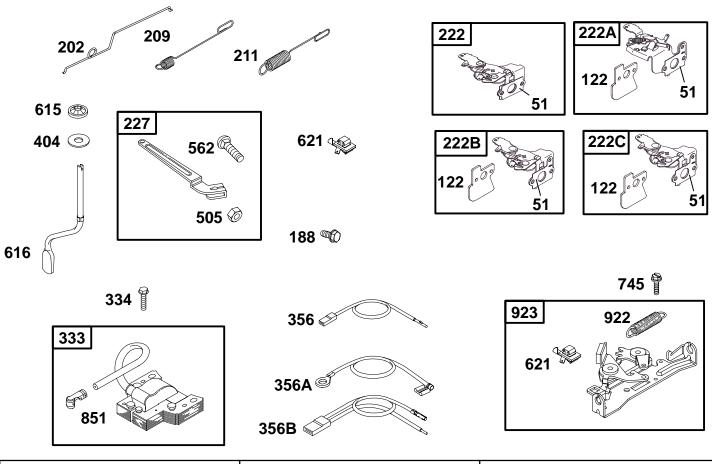


REF. NO.	PART NO.	DESCRIPTION	REF. NO.	PART NO.	DESCRIPTION	REF. NO.	PART NO.	DESCRIPTION
95	94098	(Throttle Valve)	125	694202	(Used After Code Date 99030700).	130 133 134	398187	Throttle Valve Carburetor Float Needle/Seat Kit
117	691242 498978	Throttle Shaft Float Hinge Pin Main Jet (Standard) (Used After Code Date 99030700). 498975 Main Jet (High Altitude) (Used After Code Date 99030700). Note 494870 Main Jet (Standard) (Used Before Code Date 99020800). 497315 Main Jet (High Altitude) (Used Before Code Date 99020800). Carburetor Spacer	127	•223472	Note 693909 Carburetor (Used Before Code Date 99030800). 694205 Carburetor (Used After Code Date 99033100). Used on Type No(s). 0107. 499778 Carburetor (Used Before Code Date 99040100). Used on Type No(s). 0107. 694205 Carburetor Used on Type No(s). 0154, 0156. Welch Plug	137 163 276 365 975	●+280492 ★●◆273364 ●+271716 691136	Float Bowl Gasket Air Cleaner Gasket Sealing Washer
		ing Casket Set Def No. 3						ooul Vit Dof No. 121

 $[\]star$ Included in Engine Gasket Set–Ref. No. 358 Δ Included in Valve Overhaul Kit–Ref. No. 1033

Assemblies include all parts shown in frames.

Included in Carburetor Overhaul Kit–Ref. No. 121
 Included in Carburetor Gasket Set–Ref. No. 977

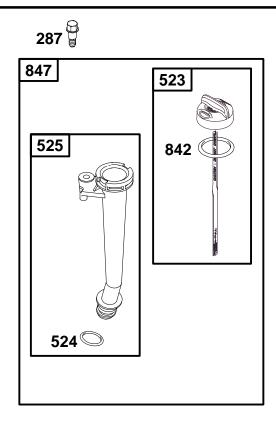


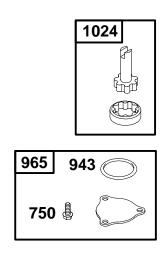
REF. NO.	PART NO.	DESCRIPTION	REF. NO.	PART NO.	DESCRIPTION	REF. NO.	PART NO.	DESCRIPTION
_			211		Governed Idle Spring Used on Type No(s). 0107, 0154, 0156.	356 356A 356B	499690 691418	Stop Wire Stop Wire Stop Wire
202	691303	(Control Bracket) Mechanical Governor Link	222 222A		Control Bracket Control Bracket Used on Type No(s).	404 505	690272 231082	Washer (Governor Crank)
209	263044	Governor Spring Note	222B	692615	0142, 0145. Control Bracket	303	231002	(Governor Control Lever)
		263042 Governor Spring			Used on Type No(s). 0154, 0156.	562	691119	Bolt (Governor Control
		Used on Type No(s). 0020, 0144, 0148, 0151, 0152.	222C	692617	Control Bracket Used on Type No(s).	615	690340	
		692906 Governor Spring	227	691467	0152, 0155. Governor Control Lever	616 621		Retainer Governor Crank Stop Switch
		Used on Type No(s). 0020, 0107, 0144, 0148, 0151, 0154,	333 334	802574 94731	Magneto Armature	745	94512	
		0156. 691291 Governor			(Magneto Armature)	851 922		Cable Terminal Brake Spring
		Spring Used on Type No(s). 0145.				923	493442	Brake

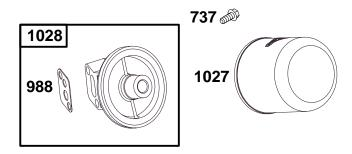
 $[\]star$ Included in Engine Gasket Set–Ref. No. 358 Δ Included in Valve Overhaul Kit–Ref. No. 1033

◆ Included in Carburetor Gasket Set–Ref. No. 977

[•] Included in Carburetor Overhaul Kit-Ref. No. 121





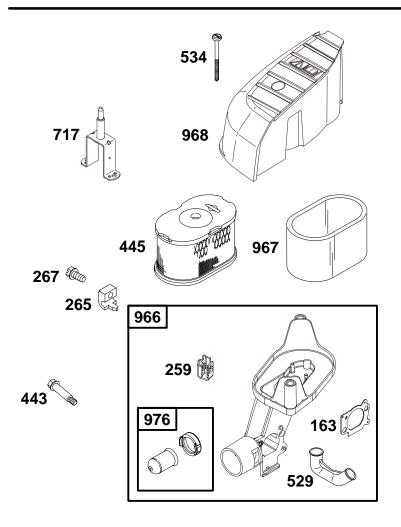


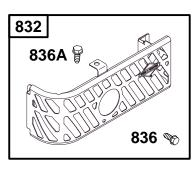
REF. NO.	PART NO.	DESCRIPTION	REF. NO.	PART NO.	DESCRIPTION	REF. NO.	PART NO.	DESCRIPTION
	94511 499621 *280966	Screw (Dipstick Tube) Dipstick Dipstick Tube Seal Dipstick Tube		NO. 94897 *280393	Screw (Oil Pump Cover) Dipstick/Tube Seal		NO. 692514 692507 692515 493884 692513	O-Ring Seal (Oil Pump Cover) Oil Pump Cover Oil Adapter Gasket Oil Pump Oil Filter Oil Filter Adapter

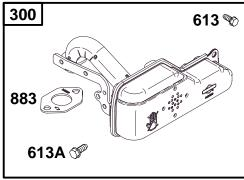
 $[\]star$ Included in Engine Gasket Set–Ref. No. 358 Δ Included in Valve Overhaul Kit–Ref. No. 1033

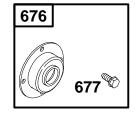
Assemblies include all parts shown in frames.

Included in Carburetor Overhaul Kit–Ref. No. 121
 Included in Carburetor Gasket Set–Ref. No. 977











REF. NO.	PART NO.	DESCRIPTION	REF. NO.	PART NO.	DESCRIPTION	REF. NO.	PART NO.	DESCRIPTION
259 265 267 300	691189 213146 94882 694248	Air Cleaner Gasket Casing Clamp Bracket Casing Clamp Note 221636 Casing Clamp Used on Type No(s). 0145. Screw (Casing Clamp) Exhaust Muffler (Used After Code Date 99030700). Note 692275 Exhaust Muffler (Used Before Code Date 99030800). Used on Type No(s). 0149.	443 445 529 534 613 613A 676 676A 677 717 832	281736 690244 691108 691140 397931 497682 94896	(A/C Primer Base) A/C Cartridge Filter Grommet Screw (Air Cleaner Cover) Screw (Exhaust Muffler) Screw (Exhaust Muffler) Muffler Deflector Muffler Deflector Screw (Muffler Deflector) Air Cleaner Bracket Muffler Guard (Used After Code Date 99030700). ———————————————————————————————————	966 967 968 976	94786 ★∆273348 499684 273356 692692 694395	(Muffler Guard)

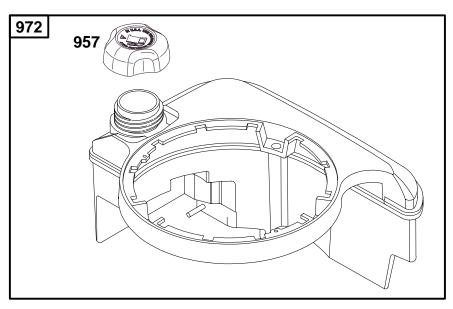
 $[\]star$ Included in Engine Gasket Set–Ref. No. 358 Δ Included in Valve Overhaul Kit–Ref. No. 1033

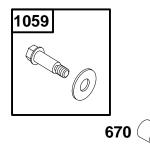
0998-9

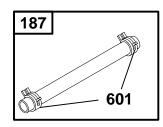
Assemblies include all parts shown in frames.

Included in Carburetor Overhaul Kit–Ref. No. 121
 Included in Carburetor Gasket Set–Ref. No. 977







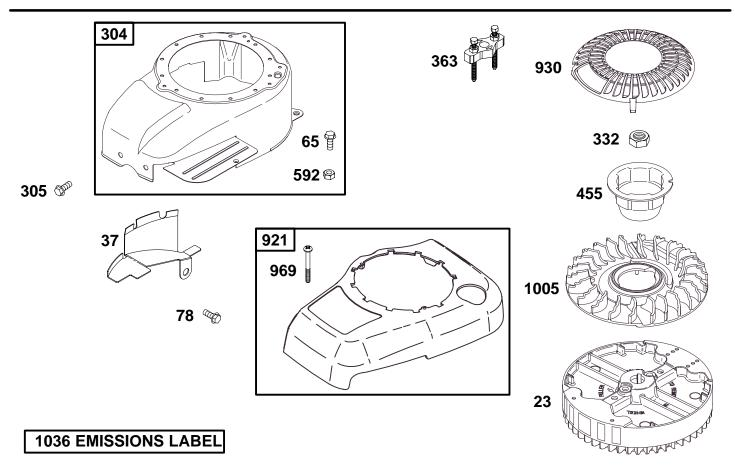


REF. NO.	PART NO.	DESCRIPTION	REF. NO.	PART NO.	DESCRIPTION	REF. NO.	PART NO.	DESCRIPTION
187 190	394302	Fuel Line Screw (Fuel Tank)	601 670 957	93053 280512	Hose Clamp Fuel Tank Spacer Fuel Tank Cap	972 1059	499618	Fuel Tank Screw/Washer Kit

 $[\]star$ Included in Engine Gasket Set–Ref. No. 358 Δ Included in Valve Overhaul Kit–Ref. No. 1033

Assemblies include all parts shown in frames.

Included in Carburetor Overhaul Kit–Ref. No. 121
 Included in Carburetor Gasket Set–Ref. No. 977



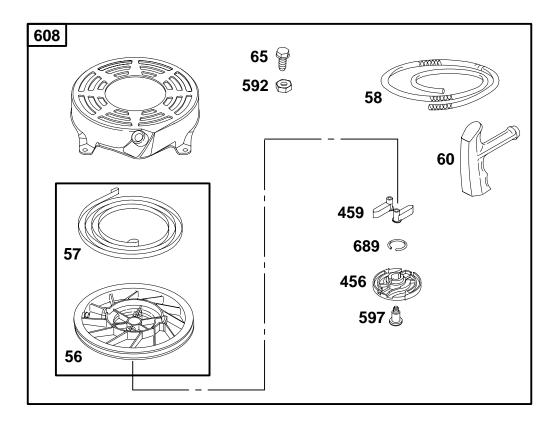
REF. NO.	PART NO.	DESCRIPTION	REF. NO.	PART NO.	DESCRIPTION	REF. NO.	PART NO.	DESCRIPTION
23	692452	Flywheel Note 499070 Flywheel Used on Type No(s). 0107, 0149, 0151, 0154, 0156.	304	499677	Blower Housing Note 499676 Blower Housing Used on Type No(s). 0107, 0142, 0149,	592 921	94908 692695	Nut (Rewind Starter) Blower Housing Cover (Red)
37 65	224511 94904	Flywheel Guard Screw	305	691108				Housing Cover (Black)
78	691108	(Rewind Starter) Screw (Flywheel Guard)	332	94877	(Flywheel) Used on Type No(s). 0142.	930 969	692691 691138	
			363 455		Flywheel Puller Flywheel Cup	1005 1036		(Blower Housing Cover) Flywheel Fan Emissions Label
						1030	433343	Emissions Laber

 $[\]star$ Included in Engine Gasket Set–Ref. No. 358 Δ Included in Valve Overhaul Kit–Ref. No. 1033

0998-11

Assemblies include all parts shown in frames.

Included in Carburetor Overhaul Kit–Ref. No. 121
 Included in Carburetor Gasket Set–Ref. No. 977

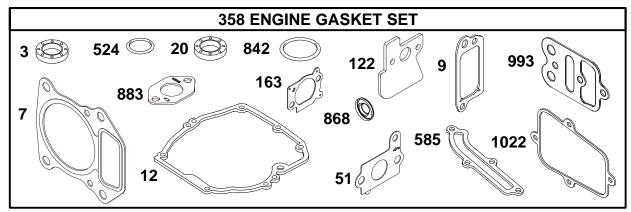


REF. NO.	PART NO.	DESCRIPTION	REF. NO.	PART NO.	DESCRIPTION	REF. NO.	PART NO.	DESCRIPTION
55	691421	Rewind Starter	58	280399	Starter Rope	592	94908	
56	498144	Housing Pulley/Spring Assembly	60 65		(Cut To Length) Starter Rope Grip Screw	597	94943	(Rewind Starter) Screw (Pawl Friction Plate)
57	498144	Pulley/Spring Assembly	456 459		(Rewind Starter) Pawl Friction Plate Pawl Ratchet	608 689		Rewind Starter Friction Spring

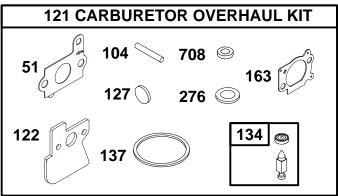
 $[\]star$ Included in Engine Gasket Set–Ref. No. 358 Δ Included in Valve Overhaul Kit–Ref. No. 1033

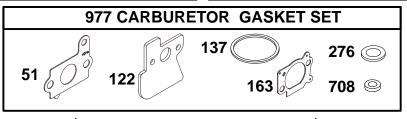
Assemblies include all parts shown in frames.

Included in Carburetor Overhaul Kit–Ref. No. 121
 Included in Carburetor Gasket Set–Ref. No. 977









REF. NO.		DESCRIPTION	REF. NO.	PART NO.	DESCRIPTION	REF. NO.	PART NO.	DESCRIPTION
7 9 12 20	*∆273240 *272481 *272198 *399781 **•∆692668 •691242	Oil Seal (Magneto Side) Cylinder Head Gasket Breather Gasket Crankcase Gasket Oil Seal (PTO Side) Intake Gasket Float Hinge Pin Carburetor Overhaul Kit	127 134 137 (163*	●223172 ●398188 ●4280492 •●273364 ●4271716 694090 ★280966	Carburetor Spacer Welch Plug Needle/Seat Kit Float Bowl Gasket Air Cleaner Gasket Sealing Washer Engine Gasket Set Dipstick Tube Seal Breather Passage Gasket	842 868 883 977 993	*∆498592 *∆273348 692704 *∆694088 *∆691890	Dust Seal (Throttle Shaft) Dipstick/Tube Seal Valve Seal Exhaust Gasket Carburetor Gasket Set Cylinder Head Plate Gasket Rocker Cover Gasket Valve Overhaul Kit

 $[\]star$ Included in Engine Gasket Set–Ref. No. 358 Δ Included in Valve Overhaul Kit–Ref. No. 1033

0998-13

Assemblies include all parts shown in frames.

Included in Carburetor Overhaul Kit–Ref. No. 121
 Included in Carburetor Gasket Set–Ref. No. 977